## AGILE TESTING



A PRACTICAL GUIDE FOR Testers and Agile Teams

LISA CRISPIN JANET GREGORY



Forewords by Mike Cohn and Brian Marick

FREE SAMPLE CHAPTER

SHARE WITH OTHERS





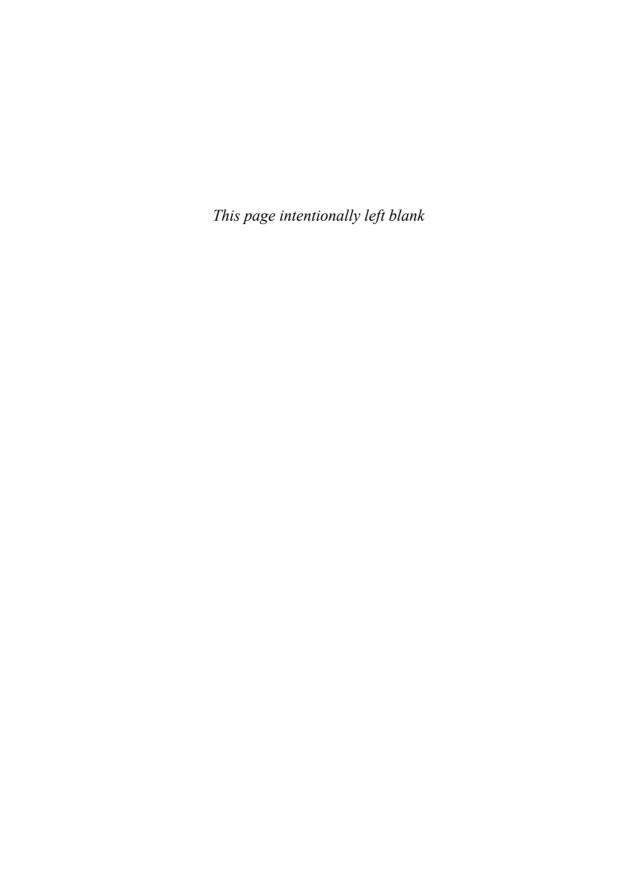






#### Praise for Agile Testing

- "As Agile methods have entered the mainstream, we've learned a lot about how the testing discipline fits into Agile projects. Lisa and Janet give us a solid look at what to do, and what to avoid, in Agile testing."
- -Ron Jeffries, www.XProgramming.com
- "An excellent introduction to agile and how it affects the software test community!"
- —Gerard Meszaros, Agile Practice Lead and Chief Test Strategist at Solution Frameworks, Inc., an agile coaching and lean software development consultancy
- "In sports and music, people know the importance of practicing technique until it becomes a part of the way they do things. This book is about some of the most fundamental techniques in software development—how to build quality into code—techniques that should become second nature to every development team. The book provides both broad and in-depth coverage of how to move testing to the front of the development process, along with a liberal sprinkling of real-life examples that bring the book to life."
- —Mary Poppendieck, Author of Lean Software Development and Implementing Lean Software Development
- "Refreshingly pragmatic. Chock-full of wisdom. Absent of dogma. This book is a game-changer. Every software professional should read it."
- -Uncle Bob Martin, Object Mentor, Inc.
- "With *Agile Testing*, Lisa and Janet have used their holistic sensibility of testing to describe a culture shift for testers and teams willing to elevate their test effectiveness. The combination of real-life project experiences and specific techniques provide an excellent way to learn and adapt to continually changing project needs."
- —Adam Geras, M.Sc. Developer-Tester, Ideaca Knowledge Services
- "On Agile projects, everyone seems to ask, 'But, what about testing?' Is it the development team's responsibility entirely, the testing team, or a collaborative effort between developers and testers? Or, 'How much testing should we automate?' Lisa and Janet have written a book that finally answers these types of questions and more! Whether you're a tester, developer, or manager, you'll learn many great examples and stories from the real-world work experiences they've shared in this excellent book."
- —Paul Duvall, CTO of Stelligent and co-author of *Continuous Integration: Improving Software Quality and Reducing Risk*
- "Finally a book for testers on Agile teams that acknowledges there is not just one right way! *Agile Testing* provides comprehensive coverage of the issues testers face when they move to Agile: from tools and metrics to roles and process. Illustrated with numerous stories and examples from many contributors, it gives a clear picture of what successful Agile testers are doing today."
- —Bret Pettichord, Chief Technical Officer of WatirCraft and Lead Developer of Watir



## AGILE TESTING

### The Addison-Wesley Signature Series

Kent Beck, Mike Cohn, and Martin Fowler, Consulting Editors



Visit **informit.com/awss** for a complete list of available products.

he Addison-Wesley Signature Series provides readers with practical and authoritative information on the latest trends in modern technology for computer professionals. The series is based on one simple premise: Great books come from great authors. Books in the series are personally chosen by expert advisors, world-class authors in their own right. These experts are proud to put their signatures on the covers, and their signatures ensure that these thought leaders have worked closely with authors to define topic coverage, book scope, critical content, and overall uniqueness. The expert signatures also symbolize a promise to our readers: You are reading a future classic.











# AGILE TESTING

# A PRACTICAL GUIDE FOR TESTERS AND AGILE TEAMS

Lisa Crispin Janet Gregory

#### **♣**Addison-Wesley

Many of the designations used by manufacturers and sellers to distinguish their products are claimed as trademarks. Where those designations appear in this book, and the publisher was aware of a trademark claim, the designations have been printed with initial capital letters or in all capitals.

The authors and publisher have taken care in the preparation of this book, but make no expressed or implied warranty of any kind and assume no responsibility for errors or omissions. No liability is assumed for incidental or consequential damages in connection with or arising out of the use of the information or programs contained herein.

The publisher offers excellent discounts on this book when ordered in quantity for bulk purchases or special sales, which may include electronic versions and/or custom covers and content particular to your business, training goals, marketing focus, and branding interests. For more information, please contact:

U.S. Corporate and Government Sales (800) 382-3419 corpsales@pearsontechgroup.com

For sales outside the United States, please contact:

International Sales international@pearson.com

Visit us on the Web: informit.com/aw

Library of Congress Cataloging-in-Publication Data:

Crispin, Lisa.

Agile testing: a practical guide for testers and agile teams / Lisa Crispin, Janet Gregory. — 1st ed.

p. cm.

Includes bibliographical references and index.

ISBN-13: 978-0-321-53446-0 (pbk.: alk. paper)

ISBN-10: 0-321-53446-8 (pbk.: alk. paper) 1. Computer software—

Testing. 2. Agile software development. I. Gregory, Janet. II. Title.

QA76.76.T48C75 2009 005.1—dc22

2008042444

Copyright © 2009 Pearson Education, Inc.

All rights reserved. Printed in the United States of America. This publication is protected by copyright, and permission must be obtained from the publisher prior to any prohibited reproduction, storage in a retrieval system, or transmission in any form or by any means, electronic, mechanical, photocopying, recording, or likewise. For information regarding permissions, write to:

Pearson Education, Inc. Rights and Contracts Department 501 Boylston Street, Suite 900 Boston, MA 02116 Fax (617) 671-3447

ISBN-13: 978-0-321-53446-0 ISBN-10: 0-321-53446-8

Text printed in the United States on recycled paper at RR Donnelley in Crawfordsville,

Indiana.

Seventh printing, April 2011


To my husband, Bob Downing—you're the bee's knees!
—Lisa

To Jack, Dana, and Susan, and to all the writers in my family.

—Janet

And to all our favorite donkeys and dragons.

—Lisa and Janet



#### CONTENTS

Foreword by Mike Cohn

Foreword by Brian Marick

Preface		xxvii
Acknowledgments		xxxvii
About the	: Authors	xli
Part I	Introduction	1
Chapter 1	What Is Agile Testing, Anyway?	3
Agile Val	ues	3
_	We Mean by "Agile Testing"?	4
A Little (	Context for Roles and Activities on an Agile Team	7
Custo	mer Team	7
	oper Team	7
	action between Customer and Developer Teams	8
	Agile Testing Different?	9
	ing on Traditional Teams	9
	ing on Agile Teams	10
	tional vs. Agile Testing	12 15
Summar	Feam Approach	17
Summa	y	17
Chapter 2	Ten Principles for Agile Testers	19
What's a	n Agile Tester?	19
The Agil	e Testing Mind-Set	20

xxiii

XXV

Applying Agile Principles and Values	21
Provide Continuous Feedback	22
Deliver Value to the Customer	22
Enable Face-to-Face Communication	23
Have Courage	25
Keep It Simple	26
Practice Continuous Improvement	27
Respond to Change	28
Self-Organize	29
Focus on People	30
Enjoy	31
Adding Value	31
Summary	33

Part II	Organizational Challenges	35
Chapter 3	Cultural Challenges	37
Organiza	ational Culture	37
Quali	ty Philosophy	38
Sustai	nable Pace	40
Custo	mer Relationships	41
Organ	nization Size	42
Empo	wer Your Team	44
Barriers	to Successful Agile Adoption by Test/QA Teams	44
Loss o	of Identity	44
Addit	ional Roles	45
Lack o	of Training	45
Not U	Inderstanding Agile Concepts	45
	xperience/Attitude	48
Cultu	ral Differences among Roles	48
Introduc	ing Change	49
Talk a	bout Fears	49
Give 7	Team Ownership	50
Celeb	rate Success	50
Manager	ment Expectations	52
Cultu	ral Changes for Managers	52
Speak	ing the Manager's Language	55
Change l	Doesn't Come Easy	56
Be Pat	tient	56
Let Th	nem Feel Pain	56

Build Your Credibility	57
Work On Your Own Professional Development	57
Beware the Quality Police Mentality	57
Vote with Your Feet	57
Summary	58
Chapter 4 Team Logistics	59
Team Structure	59
Independent QA Teams	60
Integration of Testers into an Agile Project	61
Agile Project Teams	64
Physical Logistics	65
Resources	66
Tester-Developer Ratio	66
Hiring an Agile Tester	67
Building a Team	69
Self-Organizing Team	69
Involving Other Teams	69
Every Team Member Has Equal Value	70
Performance and Rewards	70
What Can You Do?	71
Summary	71
Chapter 5 Transitioning Typical Processes	73
Seeking Lightweight Processes	73
Metrics	74
Lean Measurements	74
Why We Need Metrics	75
What Not to Do with Metrics	77
Communicating Metrics	77
Metrics ROI	78
Defect Tracking	79
Why Should We Use a Defect Tracking System (DTS)?	80
Why Shouldn't We Use a DTS?	82
Defect Tracking Tools	83
Keep Your Focus	85
Test Planning	86
Test Strategy vs. Test Planning	86
Traceability	88

CONTENTS

χi

**Existing Processes and Models** 

What Can Managers Do?

It's a Team Problem

Source Code Control

**Build Automation Tools** 

Toolkit

IDEs

Summary

**Build Tools** 

Unit Test Tools

Audits

Frameworks, Models, and Standards Summary	90 93
Part III The Agile Testing Quadrants	95
Chapter 6 The Purpose of Testing	97
The Agile Testing Quadrants	97
Tests that Support the Team	98
Tests that Critique the Product	101
Knowing When a Story Is Done	104
Shared Responsibility	105
Managing Technical Debt	106
Testing in Context	106
Summary	108
Chapter 7 Technology-Facing Tests that Support the Tea	m 109
An Agile Testing Foundation	109
The Purpose of Quadrant 1 Tests	110
Supporting Infrastructure	111
Why Write and Execute These Tests?	112
Lets Us Go Faster and Do More	112
Making Testers' Jobs Easier	114
Designing with Testing in Mind	115
Timely Feedback	118
Where Do Technology-Facing Tests Stop?	119
What If the Team Doesn't Do These Tests?	121
What Can Testers Do?	121

88

89

122

123

123

123

124

126

126

126

127

_	***
CONTENTS	XIII
CONTENTS	AIII

Chapter 8	Business-Facing Tests that Support the Team	129
Driving l	Development with Business-Facing Tests	129
The Requirements Quandary		132
_	non Language	134
Eliciting Requirements		135
Advance Clarity		140
Conditions of Satisfaction		142
Ripple	e Effects	143
Thin Slic	es, Small Chunks	144
How Do We Know We're Done?		146
Tests Mit	igate Risk	147 149
Testabilit	y and Automation	
Summar	у	150
Chapter 9	Toolkit for Business-Facing Tests that	
	Support the Team	153
Business	-Facing Test Tool Strategy	153
	Elicit Examples and Requirements	155
Check		156
Mind	Maps	156
	dsheets	159
Mock	-Ups	160
Flow 1	Diagrams	160
Softwa	are-Based Tools	163
Tools for	Automating Tests Based on Examples	164
Tools	to Test below the GUI and API Level	165
Tools	for Testing through the GUI	170
Strategie	s for Writing Tests	177
Build	Tests Incrementally	178
Keep 1	the Tests Passing	179
Use A	ppropriate Test Design Patterns	179
Keywo	ord and Data-Driven Tests	182
Testabilit	у	183
Code	Design and Test Design	184
Auton	nated vs. Manual Quadrant 2 Tests	185
Test Man	agement	186
Summar	у	186
Chapter 10	Business-Facing Tests that Critique the Product	189
Introduc	tion to Quadrant 3	190
Demons		191

Scenario Testing	192
Exploratory Testing	195
Session-Based Testing	200
Automation and Exploratory Testing	201
An Exploratory Tester	201
Usability Testing	202
User Needs and Persona Testing	202
Navigation	204
Check Out the Competition	204
Behind the GUI	204
API Testing	205
Web Services	207
Testing Documents and Documentation	207
User Documentation	207
Reports	208
Tools to Assist with Exploratory Testing	210
Test Setup	211
Test Data Generation	212
Monitoring Tools	212
Simulators	213
Emulators	213
Summary	214
Chapter 11 Critiquing the Product Using Technology-	
Facing Tests	217
Introduction to Quadrant 4	217
Who Does It?	220
When Do You Do It?	222
"ility" Testing	223
Security	223
Maintainability	227
Interoperability	228
Compatibility	229
Reliability	230
Installability	231
"ility" Summary	232
Performance, Load, Stress, and Scalability Testing	233
Scalability	233
Performance and Load Testing	234
Performance and Load-Testing Tools	234
Baseline	235

	Conte	ENTS XV
Test Eı	nvironments	237
Memo	ry Management	237
Summary	7	238
Chapter 12	Summary of Testing Quadrants	241
Review o	f the Testing Quadrants	241
A System	Test Example	242
The A <sub>l</sub>	pplication	242
The Te	eam and the Process	243
Tests Driv	ving Development	244
Unit T	ests	244
	tance Tests	245
Automati	ion	245
	utomated Functional Test Structure	245
	ervices	247
	lded Testing	248
Critiquing the Product with Business-Facing Tests		248
Exploratory Testing		248
,	g Data Feeds	249
The End-to-End Tests		249
	acceptance Testing	250
Reliab	•	250
Documer		251
	menting the Test Code	251
	ting the Test Results	251
-	Agile Testing Quadrants	252
Summary	7	253
Part IV	Automation	255
Chapter 13	Why We Want to Automate Tests and What	
•	Holds Us Back	257
Why Auto	omate?	258
Manual Testing Takes Too Long		258
Manual Processes Are Error Prone		259
Automation Frees People to Do Their Best Work		259
Automated Regression Tests Provide a Safety Net		261
Automated Tests Give Feedback, Early and Often		262
Tests a	nd Examples that Drive Coding Can Do More	262

Tests Are Great Documentation	263
ROI and Payback	264
Barriers to Automation—Things that Get in the Way	264
Bret's List	264
Our List	265
Programmers' Attitude—"Why Automate?"	265
The "Hump of Pain" (The Learning Curve)	266
Initial Investment	267
Code that's Always in Flux	269
Legacy Code	269
Fear	269
Old Habits	270
Can We Overcome These Barriers?	270
Summary	271
Chapter 14 An Agile Test Automation Strategy	273
An Agile Approach to Test Automation	274
Automation Test Categories	274
Test Automation Pyramid	276
What Can We Automate?	279
Continuous Integration, Builds, and Deploys	280
Unit and Component Tests	282
API or Web Services Testing	282
Testing behind the GUI	282
Testing the GUI	282
Load Tests	283
Comparisons	283
Repetitive Tasks	284
Data Creation or Setup	284
What Shouldn't We Automate?	285
Usability Testing	285
Exploratory Testing	286
Tests that Will Never Fail	286
One-Off Tests	286
What Might Be Hard to Automate?	287
Developing an Automation Strategy—Where Do We Start?	288
Where Does It Hurt the Most?	289
Multi-Layered Approach	290
Think about Test Design and Maintenance	292
Choosing the Right Tools	294

Applying Agile Principles to Test Automation	298
Keep It Simple	298
Iterative Feedback	299
Whole-Team Approach	300
Taking the Time to Do It Right	301
Learn by Doing	303
Apply Agile Coding Practices to Tests	303
Supplying Data for Tests	304
Data Generation Tools	304
Avoid Database Access	306
When Database Access Is Unavoidable or Even Desirable	307
Understand Your Needs	310
Evaluating Automation Tools	311
Identifying Requirements for Your Automation Tool	311
One Tool at a Time	312
Choosing Tools	313
Agile-Friendly Tools	316 316
Implementing Automation Managing Automated Tests	319
Organizing Tests	319
Organizing Test Results	322
Go Get Started	324
Summary	324
·	
Part V An Iteration in the Life of a Tester	327
Chapter 15 Tester Activities in Release or Theme Planning	329
The Purpose of Release Planning	330
Sizing	332
How to Size Stories	332
The Tester's Role in Sizing Stories	333
An Example of Sizing Stories	334
Prioritizing	338
Why We Prioritize Stories	338
Testing Considerations While Prioritizing	339
What's in Scope?	340
Deadlines and Timelines	340
Focus on Value	341

xvii

CONTENTS

System-Wide Impact	342
Third-Party Involvement	342
Test Planning	345
Where to Start	345
Why Write a Test Plan?	345
Types of Testing	346
Infrastructure	346
Test Environments	347
Test Data	348
Test Results	349
Test Plan Alternatives	350
Lightweight Test Plans	350
Using a Test Matrix	350
Test Spreadsheet	353
A Whiteboard	353
Automated Test List	354
Preparing for Visibility	354
Tracking Test Tasks and Status	354
Communicating Test Results	357
Release Metrics	358
Summary	366
Chapter 16 Hit the Ground Running	369
Be Proactive	369
Benefits	370
Do You Really Need This?	372
Potential Downsides to Advance Preparation	373
Advance Clarity	373
Customers Speak with One Voice	373
Story Size	375
Geographically Dispersed Teams	376
Examples	378
Test Strategies	380
Prioritize Defects	381
Resources	381
Summary	382
Chapter 17 Iteration Kickoff	383
Iteration Planning	383
Learning the Details	384
Considering All Viewpoints	385


Writing Task Cards	389
Deciding on Workload	393
Testable Stories	393
Collaborate with Customers	396
High-Level Tests and Examples	397
Reviewing with Customers	400
Reviewing with Programmers	400
Test Cases as Documentation	402
Summary	403
Chapter 18 Coding and Testing	405
Driving Development	406
Start Simple	406
Add Complexity	407
Assess Risk	407
Coding and Testing Progress Together	409
Identify Variations	410
Power of Three	411
Focus on One Story	411
Tests that Critique the Product	412
Collaborate with Programmers	413
Pair Testing	413
"Show Me"	413
Talk to Customers	414
Show Customers	414
Understand the Business	415
Completing Testing Tasks	415
Dealing with Bugs	416
Is It a Defect or Is It a Feature?	417
Technical Debt	418
Zero Bug Tolerance	418
It's All about Choices	419
Decide Which Bugs to Log	420
Choose When to Fix Your Bugs	421
Choose the Media You Should Use to Log a Bug	423
Alternatives and Suggestions for Dealing with Bugs	424
Start Simple	428
Facilitate Communication	429
Testers Facilitate Communication	429
Distributed Teams	431

Regression Tests	432
Keep the Build "Green"	433
Keep the Build Quick	433
Building a Regression Suite	434
Checking the "Big Picture"	434
Resources	434
Iteration Metrics	435
Measuring Progress	435
Defect Metrics	437
Summary	440
Chapter 19 Wrap Up the Iteration	443
Iteration Demo	443
Retrospectives	444
Start, Stop, and Continue	445
Ideas for Improvements	447
Celebrate Successes	449
Summary	451
Chapter 20 Successful Delivery	453
What Makes a Product?	453
Planning Enough Time for Testing	455
The End Game	456
Testing the Release Candidate	458
Test on a Staging Environment	458
Final Nonfunctional Testing	458
Integration with External Applications	459
Data Conversion and Database Updates	459
Installation Testing	461
Communication	462
What If It's Not Ready?	463
Customer Testing	464
UAT	464
Alpha/Beta Testing	466
Post-Development Testing Cycles	467
Deliverables	468
Releasing the Product	470
Release Acceptance Criteria	470
Release Management	474
Packaging	474

Customer Expectations Production Support Understand Impact to Business Summary	475 475 475 476
Part VI Summary	479
Chapter 21 Key Success Factors	481
Success Factor 1: Use the Whole-Team Approach	482
Success Factor 2: Adopt an Agile Testing Mind-Set	482
Success Factor 3: Automate Regression Testing	484
Success Factor 4: Provide and Obtain Feedback	484
Success Factor 5: Build a Foundation of Core Practices	486
Continuous Integration	486
Test Environments	487
Manage Technical Debt	487
Working Incrementally	488
Coding and Testing Are Part of One Process	488
Synergy between Practices	489
Success Factor 6: Collaborate with Customers	489
Success Factor 7: Look at the Big Picture	490
Summary	491
Glossary	493
Bibliography	501
Index	509

xxi

CONTENTS



#### **FOREWORD**

#### By Mike Cohn

"Quality is baked in," the programmers kept telling me. As part of a proposed acquisition, my boss had asked me to perform some final due diligence on the development team and its product. We'd already established that the company's recently launched product was doing well in the market, but I was to make sure we were not about to buy more trouble than benefit. So I spent my time with the development team. I was looking for problems that might arise from having rushed the product into release. I wondered, "Was the code clean? Were there modules that could only be worked on by one developer? Were there hundreds or thousands of defects waiting to be discovered?" And when I asked about the team's approach to testing, "Quality is baked in" was the answer I got.

Because this rather unusual colloquialism could have meant just about anything, I pressed further. What I found was that this was the company founder's shorthand for expressing one of quality pioneer W. Edwards Deming's famous fourteen points: Build quality into the product rather than trying to test it in later.

The idea of building quality into their products is at the heart of how agile teams work. Agile teams work in short iterations in part to ensure that the application remains at a known state of quality. Agile teams are highly crossfunctional, with programmers, testers, and others working side by side throughout each iteration so that quality can be baked into products through techniques such as acceptance-test driven development, a heavy emphasis on automated testing, and whole-team thinking. Good agile teams bake quality in by building their products continuously, integrating new work within minutes of its being completed. Agile teams utilize techniques such as refactoring and a preference for simplicity in order to prevent technical debt from accumulating.

Learning how to do these things is difficult, and especially so for testers, whose role has been given scant attention in previous books. Fortunately, the book you now hold in your hands answers questions on the mind of every tester who's beginning to work on an agile project, such as:

- What are my roles and responsibilities?
- How do I work more closely with programmers?
- How much do we automate, and how do we start automating?

The experience of Lisa and Janet shines through on every page of the book. However, this book is not just their story. Within this book, they incorporate dozens of stories from real-world agile testers. These stories form the heart of the book and are what makes it so unique. It's one thing to shout from the ivory tower, "Here's how to do agile testing." It's another to tell the stories of the teams that have struggled and then emerged agile and victorious over challenges such as usability testing, legacy code that resists automation, transitioning testers used to traditional phase-gate development, testing that "keeps up" with short iterations, and knowing when a feature is "done."

Lisa and Janet were there at the beginning, learning how to do agile testing back when the prevailing wisdom was that agile teams didn't need testers and that programmers could bake quality in by themselves. Over the years and through articles, conference presentations, and working with their clients and teams, Lisa and Janet have helped us see the rich role to be filled by testers on agile projects. In this book, Lisa and Janet use a test automation pyramid, the agile testing quadrants of Brian Marick (himself another world-class agile tester), and other techniques to show how much was missing from a mind-set that said testing is necessary but testers aren't.

If you want to learn how to bake quality into your products or are an aspiring agile tester seeking to understand your role, I can think of no better guides than Lisa and Janet.

#### **FOREWORD**

#### By Brian Marick

Imagine yourself skimming over a landscape thousands of years ago, looking at the people below. They're barely scraping out a living in a hostile territory, doing some hunting, some fishing, and a little planting. Off in the distance, you see the glitter of a glacier. Moving closer, you see that it's melting fast and that it's barely damming a huge lake. As you watch, the lake breaks through, sweeping down a riverbed, carving it deeper, splashing up against cliffs on the far side of the landscape—some of which collapse.

As you watch, the dazed inhabitants begin to explore the opening. On the other side, there's a lush landscape, teaming with bigger animals than they've ever seen before, some grazing on grass with huge seed heads, some squabbling over mounds of fallen fruit.

People move in. Almost immediately, they begin to live better. But as the years fly past, you see them adapt. They begin to use nets to fish in the fast-running streams. They learn the teamwork needed to bring down the larger animals, though not without a few deaths along the way. They find everbetter ways to cultivate this new grass they've come to call "wheat."

As you watch, the mad burst of innovation gives way to a stable solution, a good way to live in this new land, a way that's taught to each new generation. Although just over there, you spy someone inventing the wheel . . .

In the early years of this century, the adoption of Agile methods sometimes seemed like a vast dam breaking, opening up a way to a better—more productive, more joyful—way of developing software. Many early adopters saw benefits right away, even though they barely knew what they were doing.

Some had an easier time of it than others. Programmers were like the hunters in the fable above. Yes, they had to learn new skills in order to hunt bison, but they knew how to hunt rabbits, more or less, and there were plenty of rabbits around. Testers were more like spear-fishers in a land where spear-fishing wouldn't work. Going from spear-fishing to net-fishing is a much bigger conceptual jump than going from rabbit to bison. And, while some of the skills—cleaning fish, for example—were the same in the new land, the testers had to invent new skills of net-weaving before they could truly pull their weight.

So testing lagged behind. Fortunately, we had early adopters like Lisa and Janet, people who dove right in alongside the programmers, testers who were not jealous of their role or their independence, downright *pleasant* people who could figure out the biggest change of all in Agile testing: the tester's new social role.

As a result, we have this book. It's the stable solution, the good way for testers to live in this new Agile land of ours. It's not the final word—we *could* use the wheel, and I myself am eager for someone to invent antibiotics—but what's taught here will serve you well until someone, perhaps Lisa and Janet, brings the next big change.

#### **PREFACE**

We were early adopters of Extreme Programming (XP), testing on XP teams that weren't at all sure where testers or their brand of testing fit in. At the time, there wasn't much in the agile (which wasn't called agile yet) literature about acceptance testing, or how professional testers might contribute. We learned not only from our own experiences but from others in the small agile community. In 2002, Lisa co-wrote *Testing Extreme Programming* with Tip House, with lots of help from Janet. Since then, agile development has evolved, and the agile testing community has flourished. With so many people contributing ideas, we've learned a whole lot more about agile testing.

Individually and together, we've helped teams transition to agile, helped testers learn how to contribute on agile teams, and worked with others in the agile community to explore ways that agile teams can be more successful at testing. Our experiences differ. Lisa has spent most of her time as an agile tester on stable teams working for years at a time on web applications in the retail, telephony, and financial industries. Janet has worked with software organizations developing enterprise systems in a variety of industries. These agile projects have included developing a message-handling system, an environmental-tracking system, a remote data management system (including an embedded application, with a communication network as well as the application), an oil and gas production accounting application, and applications in the airline transportation industry. She has played different roles—sometimes tester, sometimes coach—but has always worked to better integrate the testers with the rest of the team. She has been with teams from as little as six months to as long as one-and-a-half years.

With these different points of view, we have learned to work together and complement each other's skill sets, and we have given many presentations and tutorials together.

#### WHY WE WROTE THIS BOOK

Several excellent books oriented toward agile development on testing and test patterns have been published (see our bibliography). These books are generally focused on helping the developer. We decided to write a book aimed at helping agile teams be more successful at delivering business value using tests that the business can understand. We want to help testers and quality assurance (QA) professionals who have worked in more traditional development methodologies make the transition to agile development.

We've figured out how to apply—on a practical, day-to-day level—the fruits of our own experience working with teams of all sizes and a variety of ideas from other agile practitioners. We've put all this together in this book to help testers, quality assurance managers, developers, development managers, product owners, and anyone else with a stake in effective testing on agile projects to deliver the software their customers need. However, we've focused on the role of the tester, a role that may be adopted by a variety of professionals.

Agile testing practices aren't limited to members of agile teams. They can be used to improve testing on projects using traditional development methodologies as well. This book is also intended to help testers working on projects using any type of development methodology.

Agile development isn't the only way to successfully deliver software. However, all of the successful teams we've been on, agile or waterfall, have had several critical commonalities. The programmers write and automate unit and integration tests that provide good code coverage. They are disciplined in the use of source code control and code integration. Skilled testers are involved from the start of the development cycle and are given time and resources to do an adequate job of all necessary forms of testing. An automated regression suite that covers the system functionality at a higher level is run and checked regularly. The development team understands the customers' jobs and their needs, and works closely together with the business experts.

People, not methodologies or tools, make projects successful. We enjoy agile development because its values, principles, and core practices enable people to do their best work, and testing and quality are central to agile development. In this book, we explain how to apply agile values and principles to your unique testing situation and enable your teams to succeed. We have more about that in Chapter 1, "What Is Agile Testing, Anyway?" and in Chapter 2, "Ten Principles for Agile Testers."

Preface xxix

#### HOW WE WROTE THIS BOOK

Having experienced the benefits of agile development, we used agile practices to produce this book. As we began work on the book, we talked to agile testers and teams from around the globe to find out what problems they encountered and how they addressed them. We planned how we would cover these areas in the book.

We made a release plan based on two-week iterations. Every two weeks, we delivered two rough-draft chapters to our book website. Because we aren't co-located, we found tools to use to communicate, provide "source code control" for our chapters, deliver the product to our customers, and get their feedback. We couldn't "pair" much real-time, but we traded chapters back and forth for review and revision, and had informal "stand-ups" daily via instant message.

Our "customers" were the generous people in the agile community who volunteered to review draft chapters. They provided feedback by email or (if we were lucky) in person. We used the feedback to guide us as we continued writing and revising. After all the rough drafts were done, we made a new plan to complete the revisions, incorporating all the helpful ideas from our "customers."

Our most important tool was mind maps. We started out by creating a mind map of how we envisioned the whole book. We then created mind maps for each section of the book. Before writing each chapter, we brainstormed with a mind map. As we revised, we revisited the mind maps, which helped us think of ideas we may have missed.

Because we think the mind maps added so much value, we've included the mind map as part of the opening of each chapter. We hope they'll help you get an overview of all the information included in the chapter, and inspire you to try using mind maps yourself.

#### **OUR AUDIENCE**

This book will help you if you've ever asked any of the following excellent questions, which we've heard many times:

- If developers are writing tests, what do the testers do?
- I'm a QA manager, and our company is implementing agile development (Scrum, XP, DSDM, name your flavor). What's my role now?

- I've worked as a tester on a traditional waterfall team, and I'm really excited by what I've read about agile. What do I need to know to work on an agile team?
- What's an "agile tester"?
- I'm a developer on an agile team. We're writing code test-first, but our customers still aren't happy with what we deliver. What are we missing?
- I'm a developer on an agile team. We're writing our code test-first. We make sure we have tests for all our code. Why do we need testers?
- I coach an agile development team. Our QA team can't keep up with us, and testing always lags behind. Should we just plan to test an iteration behind development?
- I'm a software development manager. We recently transitioned to agile, but all our testers quit. Why?
- I'm a tester on a team that's going agile. I don't have any programming or automation skills. Is there any place for me on an agile team?
- How can testing possibly keep up with two-week iterations?
- What about load testing, performance testing, usability testing, all the other "ilities"? Where do these fit in?
- We have audit requirements. How does agile development and testing address these?

If you have similar questions and you're looking for practical advice about how testers contribute to agile teams and how agile teams can do an effective job of testing, you've picked up the right book.

There are many "flavors" of agile development, but they all have much in common. We support the Agile Manifesto, which we explain in Chapter 1, "What Is Agile Testing, Anyway?" Whether you're practicing Scrum, Extreme Programming, Crystal, DSDM, or your own variation of agile development, you'll find information here to help with your testing efforts.

#### A User Story for an Agile Testing Book

When Robin Dymond, a managing consultant and trainer who has helped many teams adopt lean and agile, heard we were writing this book, he sent us the user story he'd like to have fulfilled. It encapsulates many of the requirements we planned to deliver.



#### Book Story 1

As a QA professional, I can understand the main difference between traditional QA professionals and agile team members with a QA background, so that I can begin internalizing my new responsibilities and deliver value to the customer sooner and with less difficulty.

#### Acceptance conditions:

- My concerns and fears about losing control of testing are addressed.
- My concerns and fears about having to write code (never done it) are addressed.
- As a tester I understand my new value to the team.
- As a tester new to Agile, I can easily read about things that are most important to my new role.
- As a tester new to Agile, I can easily ignore things that are less important to my new role.
- As a tester new to Agile, I can easily get further detail about agile testing that is important to MY context.

Were I to suggest a solution to this problem, I think of Scrum versus XP. With Scrum you get a simple view that enables people to quickly adopt Agile. However, Scrum is the tip of the iceberg for successful agile teams. For testers who are new, I would love to see agile testing ideas expressed in layers of detail. What do I need to know today, what should I know tomorrow, and what context-sensitive things should I consider for continuous improvement?

We've tried to provide these layers of detail in this book. We'll approach agile testing from a few different perspectives: transitioning into agile development, using an agile testing matrix to guide testing efforts, and explaining all the different testing activities that take place throughout the agile development cycle.

#### How to Use This Book

If you aren't sure where to start in this book, or you just want a quick overview, we suggest you read the last chapter, Chapter 21, "Key Success Factors," and follow wherever it leads you.

#### Part I: Introduction

If you want quick answers to questions such as "Is agile testing different than testing on waterfall projects?" or "What's the difference between a tester on a traditional team and an agile tester?," start with Part I, which includes the following chapters:

- Chapter 1: What Is Agile Testing, Anyway?
- Chapter 2: Ten Principles for Agile Testers

These chapters are the "tip of the iceberg" that Robin requested in his user story. They include an overview of how agile differs from a traditional phased approach and explore the "whole team" approach to quality and testing.

In this part of the book we define the "agile testing mind-set" and what makes testers successful on agile teams. We explain how testers apply agile values and principles to contribute their particular expertise.

#### Part II: Organizational Challenges

If you're a tester or manager on a traditional QA team, or you're coaching a team that's moving to agile, Part II will help you with the organizational challenges faced by teams in transition. The "whole team" attitude represents a lot of cultural changes to team members, but it helps overcome the fear testers have when they wonder how much control they'll have or whether they'll be expected to write code.

Some of the questions answered in Part II are:

- How can we engage the QA team?
- What about management's expectations?
- How should we structure our agile team, and where do the testers fit?
- What do we look for when hiring an agile tester?
- How do we cope with a team distributed across the globe?

Part II also introduces some topics we don't always enjoy talking about. We explore ideas about how to transition processes and models, such as audits or SOX compliance, that are common in traditional environments.

Metrics and how they're applied can be a controversial issue, but there are positive ways to use them to benefit the team. Defect tracking easily becomes a point of contention for teams, with questions such as "Do we use a defect-tracking system?" or "When do we log bugs?"

Two common questions about agile testing from people with traditional test team experience are "What about test plans?" and "Is it true there's no documentation on agile projects?" Part II clears up these mysteries.

The chapters in Part II are as follows:

- Chapter 3: Cultural Challenges
- Chapter 4: Team Logistics
- Chapter 5: Transitioning Typical Processes

#### Part III: The Agile Testing Quadrants

Do you want more details on what types of testing are done on agile projects? Are you wondering who does what testing? How do you know whether you've done all the testing that's needed? How do you decide what practices, techniques, and tools fit your particular situation? If these are your concerns, check out Part III.

We use Brian Marick's Agile Testing Quadrants to explain the purpose of testing. The quadrants help you define all the different areas your testing should address, from unit level tests to reliability and other "ilities," and everything in between. This is where we get down into the nitty-gritty of how to deliver a high-quality product. We explain techniques that can help you to communicate well with your customers and better understand their requirements. This part of the book shows how tests drive development at multiple levels. It also provides tools for your toolkit that can help you to effectively define, design, and execute tests that support the team and critique the product. The chapters include the following:

- Chapter 6: The Purpose of Testing
- Chapter 7: Technology-Facing Tests that Support the Team

- Chapter 8: Business-Facing Tests that Support the Team
- Chapter 9: Toolkit for Business-Facing Tests that Support the Team
- Chapter 10: Business-Facing Tests that Critique the Product
- Chapter 11: Critiquing the Product Using Technology-Facing Tests
- Chapter 12: Summary of Testing Quadrants

#### Part IV: Automation

Test automation is a central focus of successful agile teams, and it's a scary topic for lots of people (we know, because it's had us running scared before!). How do you squeeze test automation into short iterations and still get all the stories completed?

Part IV gets into the details of when and why to automate, how to overcome barriers to test automation, and how to develop and implement a test automation strategy that works for your team. Because test automation tools change and evolve so rapidly, our aim is not to explain how to use specific tools, but to help you select and use the right tools for your situation. Our agile test automation tips will help you with difficult challenges such as testing legacy code.

The chapters are as follows:

- Chapter 13: Why We Want to Automate Tests and What Holds Us Back
- Chapter 14: An Agile Test Automation Strategy

#### Part V: An Iteration in the Life of a Tester

If you just want to get a feel for what testers do throughout the agile development cycle, or you need help putting together all the information in this book, go to Part V. Here we chronicle an iteration, and more, in the life of an agile tester. Testers contribute enormous value throughout the agile software development cycles. In Part V, we explain the activities that testers do on a daily basis. We start with planning releases and iterations to get each iteration off to a good start, and move through the iteration—collaborating with the customer and development teams, testing, and writing code. We end the iteration by delivering new features and finding ways for the team to improve the process.

The chapters break down this way:

- Chapter 15: Tester Activities in Release or Theme Planning
- Chapter 16: Hit the Ground Running

- Chapter 17: Iteration Kickoff
- Chapter 18: Coding and Testing
- Chapter 19: Wrap Up the Iteration
- Chapter 20: Successful Delivery

#### Part VI: Summary

In Chapter 21, "Key Success Factors," we present seven key factors agile teams can use for successful testing. If you're having trouble deciding where to start with agile testing, or how to work on improving what you're doing now, these success factors will give you some direction.


#### Other Elements

We've also included a glossary we hope you will find useful, as well as references to books, articles, websites, and blogs in the bibliography.

#### JUST START DOING IT—TODAY!

Agile development is all about doing your best work. Every team has unique challenges. We've tried to present all the information that we think may help agile testers, their teams, managers, and customers. Apply the techniques that you think are appropriate for your situation. Experiment constantly, evaluate the results, and come back to this book to see what might help you improve. Our goal is to help testers and agile teams enjoy delivering the best and most valuable product they can.

When we asked Dierk König, founder and project manager of Canoo Web-Test, what he thought was the number one success factor for agile testing, he answered: "Start doing it—today!" You can take a baby step to improve your team's testing right now. Go get started!



## ACKNOWLEDGMENTS

So many people have helped us with this book that it's hard to know whom to thank first. Chris Guzikowski gave us the opportunity to write this book and kept encouraging us along the way. When we were deciding whether to take on such a mammoth task, Mike Cohn gave us the sage advice that the best reason to write a book is that you have something to say. We sure have lots to say about agile testing. Fortunately, so do lots of other people who were willing to lend us a hand.

Many thanks to Brian Marick and Mike Cohn for writing such kind forewords. We're honored that Mike selected our book for his signature series. We're grateful for the many ideas and observations of his that are included in this book.

Brian Marick's "Agile Testing Matrix" has guided both of us in our agile projects for several years, and it provides the core of Part III. Thank you, Brian, for thinking up the quadrants (and so many other contributions to agile testing) and letting us use them here.

We made constant use of the agile value of feedback. Many thanks to our official reviewers: Jennitta Andrea, Gerard Meszaros, Ron Jeffries, and Paul Duvall. Each one had unique and insightful comments that helped us greatly improve the book. Gerard also helped us be more consistent and correct in our testing terminology, and contributed some agile testing success stories.

Special thanks to two reviewers and top-notch agile testers who read every word we wrote and spent hours discussing the draft chapters with us in person: Pierre Veragen and Paul Rogers. Many of the good ideas in this book are theirs.

We interviewed several teams to learn what advice they would give new agile teams and testers, and solicited success stories and "lessons learned" from colleagues in the agile testing community. Heartfelt thanks to our many contributors of sidebars and quotes, as well as providers of helpful feedback, including (in no particular order) Robin Dymond, Bret Pettichord, Tae Chang, Bob Galen, Erika Boyer, Grig Gheorghiu, Erik Bos, Mark Benander, Jonathan Rasmusson, Andy Pols, Dierk König, Rafael Santos, Jason Holzer, Christophe Louvion, David Reed, John Voris, Chris McMahon, Declan Whelan, Michael Bolton, Elisabeth Hendrickson, Joe Yakich, Andrew Glover, Alessandro Collino, Coni Tartaglia, Markus Gärtner, Megan Sumrell, Nathan Silberman, Mike Thomas, Mike Busse, Steve Perkins, Joseph King, Jakub Oleszkiewicz, Pierre Veragen (again), Paul Rogers (again), Jon Hagar, Antony Marcano, Patrick Wilson-Welsh, Patrick Fleisch, Apurva Chandra, Ken De Souza, and Carol Vaage.

Many thanks also to the rest of our community of unofficial reviewers who read chapters, gave feedback and ideas, and let us bounce ideas off of them, including Tom Poppendieck, Jun Bueno, Kevin Lawrence, Hannu Kokko, Titus Brown, Wim van de Goor, Lucas Campos, Kay Johansen, Adrian Howard, Henrik Kniberg, Shelly Park, Robert Small, Senaka Suriyaachchi, and Erik Petersen. And if we've neglected to list you here, it's not that we value your contribution any less, it's just that we didn't keep good enough notes! We hope you will see how your time and effort paid off in the finished book.

We appreciate the groundwork laid by the agile pioneers who have helped us and our teams succeed with agile. You'll find some of their works in the bibliography. We are grateful for the agile teams that have given us so many open source test tools that help all of our teams deliver so much value. Some of those tools are also listed in the bibliography.

Thanks to Mike Thomas for taking many of the action photos of an agile team that appear in this book. We hope these photos show those of you new to agile testing and development that there's no big mystery—it's just good people getting together to discuss, demo, and draw pictures.

Thanks so much to our Addison-Wesley editorial and production team who patiently answered many questions and turned this into the professional-looking book you see here, including Raina Chrobak, Chris Zahn, John Fuller, Sally Gregg, Bonnie Granat, Diane Freed, Jack Lewis, and Kim Arney.

#### Lisa's Story

I'm eternally grateful to Janet for agreeing to write this book with me. She kept us organized and on track so we could juggle book writing with our full-time jobs and personal lives. I'm fortunate to have a writing partner whose experience is complementary to mine. Like any successful agile project, this is a true team effort. This has been hard work, but thanks to Janet it has been a lot of fun, too.

I'd like to thank the members of my current team at ePlan Services Inc. (formerly known as Fast401k), which I joined (thanks to Mike Cohn, our first leader) in 2003. All of us learned so much working for Mike that first year, and it's a testament to his leadership that we continue to improve and help the business grow. Thanks to my awesome teammates who have each helped me become a better tester and agile team member, and who were all good sports while Mike Thomas took action photos of us: Nanda Lankapalli, Tony Sweets, Jeff Thuss, Lisa Owens, Mike Thomas, Vince Palumbo, Mike Busse, Nehru Kaja, Trevor Sterritt, Steve Kives, and former but still beloved team members Joe Yakich, Jason Kay, Jennifer Riefenberg, Matt Tierney, and Charles LeRose. I also have been lucky enough to work with the best customer team anywhere. They are too numerous to mention here, but many thanks to them, and in particular to Steve Perkins, Anne Olguin, and Zachary Shannon, who help us focus on delivering value. Thanks also to Mark and Dan Gutrich, founders and leaders of ePlan Services, for giving us all the opportunity to succeed with agile development.

Thanks to Kay and Zhon Johansen for teaching me about mind maps at Agile 2006. I hope we have put this skill to good use in creating this book.

Much gratitude to all my friends and family, whom I neglected terribly during the many months spent writing this book, and who nevertheless supported me constantly. There are too many to mention, but I must specially thank Anna Blake for her constant understanding and provision of donkey therapy. Chester and Ernest, the donkeys of my heart, have kept pulling me along. Dodger didn't make the whole book-writing journey in this world, but his memory continues to lift me up. My little poodle and muse Tango was by my side every minute that I worked on this book at home, joined occasionally by Bruno, Bubba, Olive, Squiggy, Starsky, Bobcat, and Patty. Thanks to my parents for being proud of me and not complaining about my neglect of them during this book-writing time.

I know that my husband, Bob Downing, took a deep breath when I exclaimed, "I have the chance to write another book about agile testing," but he nevertheless encouraged me constantly and made it possible for me to find the time to write. He kept the "no-kill shelter" running, kept our lives rolling, kept my spirits up, and sustained me with many fabulous meals. He is the light of my life.

—Lisa

#### Janet's Story

Lisa and I made a great team; each of us had our own strengths. When one of us faltered and took some time to recoup, the other picked up the slack. I learned so much from Lisa (thanks go to her for giving me this opportunity), but I also found I learned a lot from myself. Just the process of articulating my thoughts helped to clarify things that had been rumbling around in my brain for a long time. The mindmaps helped immensely, so thanks to Kenji Hiranabe, who gave a workshop at Agile 2007 and made me realize what a powerful yet simple tool mind maps can be.

This book-writing journey was an amazing experience. Thanks to the people on all the teams I worked with who provided so many of the examples in this book.

It's been a pretty special year all the way around. During the year (or so) it took to write this book, my family increased in size. My two daughters, Dana and Susan, each gave me a grandson—those were some of the times Lisa picked up the slack. I would like to thank my granddaughter Lauren (currently three) for making me leave my computer and play. It kept me sane. Thanks to my sister Colleen who gave me long-distance encouragement many mornings using instant messenger when I was feeling overwhelmed with the sheer number of hours I was putting in.

And a very special thanks to Jack, my husband, who moved his office downstairs when I took over the existing one. There were times when I am sure he felt neglected and wondered if he even had a wife as he spend many long hours alone. However, he was there with me the whole way, encouraging and supporting me in this endeavor.

—Janet


## ABOUT THE AUTHORS

Lisa Crispin is an agile testing practitioner and coach. She specializes in showing testers and agile teams how testers can add value and how to guide development with business-facing tests. Her mission is to bring agile joy to the software testing world and testing joy to the agile development world. Lisa joined her first agile team in 2000, having enjoyed many years working as a programmer, analyst, tester, and QA director. Since 2003, she's been a tester on a Scrum/XP team at ePlan Services, Inc. She frequently leads tutorials and workshops on agile testing at conferences in North America and Europe. Lisa regularly contributes articles about agile testing to publications such as *Better Software* magazine, *IEEE Software*, and *Methods and Tools*. Lisa also co-authored *Testing Extreme Programming* (Addison-Wesley, 2002) with Tip House.

For more about Lisa's work, visit her websites, www.lisacrispin.com and www.agiletester.ca, or email her at lisa@agiletester.ca.

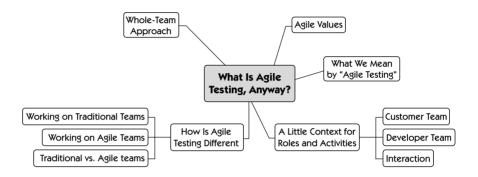
Janet Gregory is the founder of DragonFire Inc., an agile quality process consultancy and training firm. Her passion is helping teams build quality systems. For the past ten years, she has worked as a coach and tester, introducing agile practices into both large and small companies. Her focus is working with business users and testers to understand their role in agile projects. Janet's programming background is a definite plus when she partners with developers on her agile teams to implement innovative agile test automation solutions. Janet is a frequent speaker at agile and testing software conferences, and she is a major contributor to the North American agile testing community.

For more about Janet's work, visit her websites at www.janetgregory.ca, www.janetgregory.blogspot.com, and www.agiletester.ca, or you can email her at janet@agiletester.ca.



#### Chapter 1

## WHAT IS AGILE TESTING, ANYWAY?



Like a lot of terminology, "agile development" and "agile testing" mean different things to different people. In this chapter, we explain our view of agile, which reflects the Agile Manifesto and general principles and values shared by different agile methods. We want to share a common language with you, the reader, so we'll go over some of our vocabulary. We compare and contrast agile development and testing with the more traditional phased approach. The "whole team" approach promoted by agile development is central to our attitude toward quality and testing, so we also talk about that here.

#### AGILE VALUES

"Agile" is a buzzword that will probably fall out of use someday and make this book seem obsolete. It's loaded with different meanings that apply in different circumstances. One way to define "agile development" is to look at the Agile Manifesto (see Figure 1-1).

Using the values from the Manifesto to guide us, we strive to deliver small chunks of business value in extremely short release cycles.

3

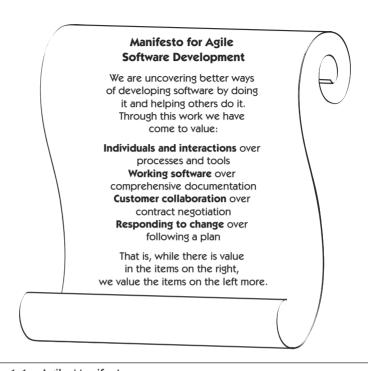


Figure 1-1 Agile Manifesto

Chapter 21, "Key Success Factors," lists key success factors for agile testing. We use the word "agile" in this book in a broad sense. Whether your team is practicing a particular agile method, such as Scrum, XP, Crystal, DSDM, or FDD, to name a few, or just adopting whatever principles and practices make sense for your situation, you should be able to apply the ideas in this book. If you're delivering value to the business in a timely manner with high-quality software, and your team continually strives to improve, you'll find useful information here. At the same time, there are particular agile practices we feel are crucial to any team's success. We'll talk about these throughout the book.

#### WHAT DO WE MEAN BY "AGILE TESTING"?

You might have noticed that we use the term "tester" to describe a person whose main activities revolve around testing and quality assurance. You'll also see that we often use the word "programmer" to describe a person whose main activities revolve around writing production code. We don't intend that these terms sound narrow or insignificant. Programmers do more than turn a specification into a program. We don't call them "developers," because ev-

eryone involved in delivering software is a developer. Testers do more than perform "testing tasks." Each agile team member is focused on delivering a high-quality product that provides business value. Agile testers work to ensure that their team delivers the quality their customers need. We use the terms "programmer" and "tester" for convenience.

Several core practices used by agile teams relate to testing. Agile programmers use test-driven development (TDD), also called test-driven design, to write quality production code. With TDD, the programmer writes a test for a tiny bit of functionality, sees it fail, writes the code that makes it pass, and then moves on to the next tiny bit of functionality. Programmers also write code integration tests to make sure the small units of code work together as intended. This essential practice has been adopted by many teams, even those that don't call themselves "agile," because it's just a smart way to think through your software design and prevent defects. Figure 1-2 shows a sample unit test result that a programmer might see.

This book isn't about unit-level or component-level testing, but these types of tests are critical to a successful project. Brian Marick [2003] describes these types of tests as "supporting the team," helping the programmers know what code to write next. Brian also coined the term "technology-facing tests," tests that fall into the programmer's domain and are described using programmer terms and jargon. In Part II, we introduce the Agile Testing Quadrants and examine the different categories of agile testing. If you want to learn more about writing unit and component tests, and TDD, the bibliography will steer you to some good resources.

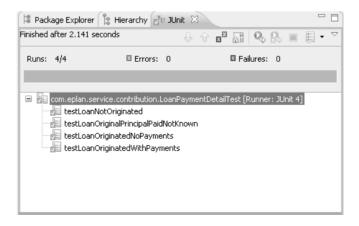


Figure 1-2 Sample unit test output

If you want to know how agile values, principles, and practices applied to testing can help you, as a tester, do your best work, and help your team deliver more business value, please keep reading. If you've bothered to pick up this book, you're probably the kind of professional who continually strives to grow and learn. You're likely to have the mind-set that a good agile team needs to succeed. This book will show you ways to improve your organization's product, provide the most value possible to your team, and enjoy your job.

#### Lisa's Story

During a break from working on this chapter, I talked to a friend who works in quality assurance for a large company. It was a busy time of year, and management expected everyone to work extra hours. He said, "If I thought working 100 extra hours would solve our problems, I'd work 'til 7 every night until that was done. But the truth was, it might take 4,000 extra hours to solve our problems, so working extra feels pointless." Does this sound familiar?

-Lisa

If you've worked in the software industry long, you've probably had the opportunity to feel like Lisa's friend. Working harder and longer doesn't help when your task is impossible to achieve. Agile development acknowledges the reality that we only have so many good productive hours in a day or week, and that we can't plan away the inevitability of change.

Agile development encourages us to solve our problems as a team. Business people, programmers, testers, analysts—everyone involved in software development—decides together how best to improve their product. Best of all, as testers, we're working together with a team of people who all feel responsible for delivering the best possible quality, and who are all focused on testing. We love doing this work, and you will too.

When we say "agile testing" in this book, we're usually talking about business-facing tests, tests that define the business experts' desired features and functionality. We consider "customer-facing" a synonym for "business-facing." "Testing" in this book also includes tests that critique the product and focus on discovering what might be lacking in the finished product so that we can improve it. It includes just about everything beyond unit and component level testing: functional, system, load, performance, security, stress, usability, exploratory, end-to-end, and user acceptance. All these types of tests might be appropriate to any given project, whether it's an agile project or one using more traditional methodologies.

Agile testing doesn't just mean testing on an agile project. Some testing approaches, such as exploratory testing, are inherently agile, whether it's done an agile project or not. Testing an application with a plan to learn about it as you go, and letting that information guide your testing, is in line with valuing working software and responding to change. Later chapters discuss agile forms of testing as well as "agile testing" practices.

### A LITTLE CONTEXT FOR ROLES AND ACTIVITIES ON AN AGILE TEAM

We'll talk a lot in this book about the "customer team" and the "developer team." The difference between them is the skills they bring to delivering a product.

#### **Customer Team**

The customer team includes business experts, product owners, domain experts, product managers, business analysts, subject matter experts—everyone on the "business" side of a project. The customer team writes the stories or feature sets that the developer team delivers. They provide the examples that will drive coding in the form of business-facing tests. They communicate and collaborate with the developer team throughout each iteration, answering questions, drawing examples on the whiteboard, and reviewing finished stories or parts of stories.

Testers are integral members of the customer team, helping elicit requirements and examples and helping the customers express their requirements as tests.

#### **Developer Team**

Everyone involved with delivering code is a developer, and is part of the developer team. Agile principles encourage team members to take on multiple activities; any team member can take on any type of task. Many agile practitioners discourage specialized roles on teams and encourage all team members to transfer their skills to others as much as possible. Nevertheless, each team needs to decide what expertise their projects require. Programmers, system administrators, architects, database administrators, technical writers, security specialists, and people who wear more than one of these hats might be part of the team, physically or virtually.

Testers are also on the developer team, because testing is a central component of agile software development. Testers advocate for quality on behalf of the customer and assist the development team in delivering the maximum business value

#### **Interaction between Customer and Developer Teams**

The customer and developer teams work closely together at all times. Ideally, they're just one team with a common goal. That goal is to deliver value to the organization. Agile projects progress in iterations, which are small development cycles that typically last from one to four weeks. The customer team, with input from the developers, will prioritize stories to be developed, and the developer team will determine how much work they can take on. They'll work together to define requirements with tests and examples, and write the code that makes the tests pass. Testers have a foot in each world, understanding the customer viewpoint as well as the complexities of the technical implementation (see Figure 1-3).

Some agile teams don't have any members who define themselves as "testers." However, they all need someone to help the customer team write business-facing tests for the iteration's stories, make sure the tests pass, and make sure that adequate regression tests are automated. Even if a team does have testers, the entire agile team is responsible for these testing tasks. Our experience with agile teams has shown that testing skills and experience are vital to project success and that testers do add value to agile teams.

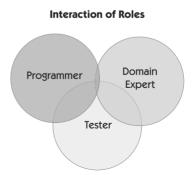


Figure 1-3 Interaction of roles

#### HOW IS AGILE TESTING DIFFERENT?

We both started working on agile teams at the turn of the millennium. Like a lot of testers who are new to agile, we didn't know what to expect at first. Together with our respective agile teams, we've worked on we've learned a lot about testing on agile projects. We've also implemented ideas and practices suggested by other agile testers and teams. Over the years, we've shared our experiences with other agile testers as well. We've facilitated workshops and led tutorials at agile and testing conferences, talked with local user groups, and joined countless discussions on agile testing mailing lists. Through these experiences, we've identified differences between testing on agile teams and testing on traditional waterfall development projects. Agile development has transformed the testing profession in many ways.

#### **Working on Traditional Teams**

Neither working closely with programmers nor getting involved with a project from the earliest phases was new to us. However, we were used to strictly enforced gated phases of a narrowly defined software development life cycle, starting with release planning and requirements definition and usually ending with a rushed testing phase and a delayed release. In fact, we often were thrust into a gatekeeper role, telling business managers, "Sorry, the requirements are frozen; we can add that feature in the next release."

As leaders of quality assurance teams, we were also often expected to act as gatekeepers of quality. We couldn't control how the code was written, or even if any programmers tested their code, other than by our personal efforts at collaboration. Our post-development testing phases were expected to boost quality after code was complete. We had the illusion of control. We usually had the keys to production, and sometimes we had the power to postpone releases or stop them from going forward. Lisa even had the title of "Quality Boss," when in fact she was merely the manager of the QA team.

Our development cycles were generally long. Projects at a company that produced database software might last for a year. The six-month release cycles Lisa experienced at an Internet start-up seemed short at the time, although it was still a long time to have frozen requirements. In spite of much process and discipline, diligently completing one phase before moving on to the next, it was plenty of time for the competition to come out ahead, and the applications were not always what the customers expected.

Traditional teams are focused on making sure all the specified requirements are delivered in the final product. If everything isn't ready by the original target release date, the release is usually postponed. The development teams don't usually have input about what features are in the release, or how they should work. Individual programmers tend to specialize in a particular area of the code. Testers study the requirements documents to write their test plans, and then they wait for work to be delivered to them for testing.

#### **Working on Agile Teams**

Transitioning to the short iterations of an agile project might produce initial shock and awe. How can we possibly define requirements and then test and deliver production-ready code in one, two, three, or four weeks? This is particularly tough for larger organizations with separate teams for different functions and even harder for teams that are geographically dispersed. Where do all these various programmers, testers, analysts, project managers, and countless specialties fit in a new agile project? How can we possibly code and test so quickly? Where would we find time for difficult efforts such as automating tests? What control do we have over bad code getting delivered to production?

We'll share our stories from our first agile experiences to show you that everyone has to start somewhere.

#### Lisa's Story

My first agile team embraced Extreme Programming (XP), not without some "learning experiences." Serving as the only professional tester on a team of eight programmers who hadn't learned how to automate unit tests was disheartening. The first two-week iteration felt like jumping off a cliff.

Fortunately, we had a good coach, excellent training, a supportive community of agile practitioners with ideas to share, and time to learn. Together we figured out some ins and outs of how to integrate testing into an agile project—indeed, how to drive the project with tests. I learned how I could use my testing skills and experience to add real value to an agile team.

The toughest thing for me (the former Quality Boss) to learn was that the customers, not I, decided on quality criteria for the product. I was horrified after the first iteration to find that the code crashed easily when two users logged in concurrently. My coach patiently explained, over my strident objections, that our customer, a start-up company, wanted to be able to show features to potential customers. Reliability and robustness were not yet the issue.

I learned that my job was to help the customers tell us what was valuable to them during each iteration, and to write tests to ensure that's what they got.

—Lisa

#### Janet's Story

My first foray into the agile world was also an Extreme Programming (XP) engagement. I had just come from an organization that practiced waterfall with some extremely bad practices, including giving the test team a day or so to test six months of code. In my next job as QA manager, the development manager and I were both learning what XP really meant. We successfully created a team that worked well together and managed to automate most of the tests for the functionality. When the organization downsized during the dot-com bust, I found myself in a new position at another organization as the lone tester with about ten developers on an XP project.

On my first day of the project, Jonathan Rasmusson, one of the developers, came up to me and asked me why I was there. The team was practicing XP, and the programmers were practicing test-first and automating all their own tests. Participating in that was a challenge I couldn't resist. The team didn't know what value I could add, but I knew I had unique abilities that could help the team. That experience changed my life forever, because I gained an understanding of the nuances of an agile project and determined then that my life's work was to make the tester role a more fulfilling one.

—Janet

#### **Read Jonathan's Story**

Jonathan Rasmusson, now an Agile Coach at Rasmusson Software Consulting, but Janet's coworker on her second agile team, explains how he learned how agile testers add value.

So there I was, a young hotshot J2EE developer excited and pumped to be developing software the way it should be developed—using XP. Until one day, in walks a new team member—a tester. It seems management thought it would be good to have a QA resource on the team.

That's fine. Then it occurred to me that this poor tester would have nothing to do. I mean, as a developer on an XP project, I was writing the tests. There was no role for QA here as far as I could see.

So of course I went up and introduced myself and asked quite pointedly what she was going to do on the project, because the developers were writing all the tests. While I can't remember exactly how Janet responded, the next six months made it very clear what testers can do on agile projects.

With the automation of the tedious, low-level boundary condition test cases, Janet as a tester was now free to focus on much greater value-add areas like exploratory testing, usability, and testing the app in ways developers hadn't originally anticipated. She worked with the

customer to help write test cases that defined success for upcoming stories. She paired with developers looking for gaps in tests.

But perhaps most importantly, she helped reinforce an ethos of quality and culture, dispensing happy-face stickers to those developers who had done an exceptional job (these became much sought-after badges of honor displayed prominently on laptops).

Working with Janet taught me a great deal about the role testers play on agile projects, and their importance to the team.

Agile teams work closely with the business and have a detailed understanding of the requirements. They're focused on the value they can deliver, and they might have a great deal of input into prioritizing features. Testers don't sit and wait for work; they get up and look for ways to contribute throughout the development cycle and beyond.

If testing on an agile project felt just like testing on a traditional project, we wouldn't feel the need to write a book. Let's compare and contrast these testing methods.

#### Traditional vs. Agile Testing

It helps to start by looking at similarities between agile testing and testing in traditional software development. Consider Figure 1-4.

In the phased approach diagram, it is clear that testing happens at the end, right before release. The diagram is idealistic, because it gives the impression there is as much time for testing as there is for coding. In many projects, this is not the case. The testing gets "squished" because coding takes longer than expected, and because teams get into a code-and-fix cycle at the end.

Agile is iterative and incremental. This means that the testers test each increment of coding as soon as it is finished. An iteration might be as short as one week, or as long as a month. The team builds and tests a little bit of code, making sure it works correctly, and then moves on to next piece that needs to be built. Programmers never get ahead of the testers, because a story is not "done" until it has been tested. We'll talk much more about this throughout the book.

There's tremendous variety in the approaches to projects that agile teams take. One team might be dedicated to a single project or might be part of another

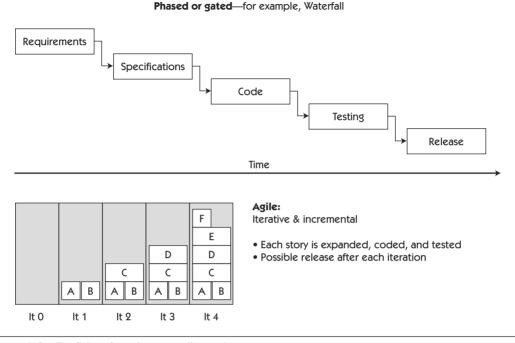


Figure 1-4 Traditional testing vs. agile testing

bigger project. No matter how big your project is, you still have to start somewhere. Your team might take on an epic or feature, a set of related stories at an estimating meeting, or you might meet to plan the release. Regardless of how a project or subset of a project gets started, you'll need to get a high-level understanding of it. You might come up with a plan or strategy for testing as you prepare for a release, but it will probably look quite different from any test plan you've done before.

Every project, every team, and sometimes every iteration is different. How your team solves problems should depend on the problem, the people, and the tools you have available. As an agile team member, you will need to be adaptive to the team's needs.

Rather than creating tests from a requirements document that was created by business analysts before anyone ever thought of writing a line of code, someone will need to write tests that illustrate the requirements for each story days or hours before coding begins. This is often a collaborative effort between a business or domain expert and a tester, analyst, or some other development team member. Detailed functional test cases, ideally based on examples provided by business experts, flesh out the requirements. Testers will conduct manual exploratory testing to find important bugs that defined test cases might miss. Testers might pair with other developers to automate and execute test cases as coding on each story proceeds. Automated functional tests are added to the regression test suite. When tests demonstrating minimum functionality are complete, the team can consider the story finished.

If you attended agile conferences and seminars in the early part of this decade, you heard a lot about TDD and acceptance testing but not so much about other critical types of testing, such as load, performance, security, usability, and other "ility" testing. As testers, we thought that was a little weird, because all these types of testing are just as vital on agile projects as they are on projects using any other development methodology. The real difference is that we like to do these tests as early in the development process as we can so that they can also drive design and coding.

If the team actually releases each iteration, as Lisa's team does, the last day or two of each iteration is the "end game," the time when user acceptance testing, training, bug fixing, and deployments to staging environments can occur. Other teams, such as Janet's, release every few iterations, and might even have an entire iteration's worth of "end game" activities to verify release readiness. The difference here is that all the testing is not left until the end.

As a tester on an agile team, you're a key player in releasing code to production, just as you might have been in a more traditional environment. You might run scripts or do manual testing to verify all elements of a release, such as database update scripts, are in place. All team members participate in retrospectives or other process improvement activities that might occur for every iteration or every release. The whole team brainstorms ways to solve problems and improve processes and practices.

Agile projects have a variety of flavors. Is your team starting with a clean slate, in a greenfield (new) development project? If so, you might have fewer challenges than a team faced with rewriting or building on a legacy system that has no automated regression suite. Working with a third party brings additional testing challenges to any team.

Whatever flavor of development you're using, pretty much the same elements of a software development life cycle need to happen. The difference

WHOLE-TEAM APPROACH 15

with agile is that time frames are greatly shortened, and activities happen concurrently. Participants, tests, and tools need to be adaptive.

The most critical difference for testers in an agile project is the quick feedback from testing. It drives the project forward, and there are no gatekeepers ready to block project progress if certain milestones aren't met.

We've encountered testers who resist the transition to agile development, fearing that "agile development" equates with chaos, lack of discipline, lack of documentation, and an environment that is hostile to testers. While some teams do seem to use the "agile" buzzword to justify simply doing whatever they want, true agile teams are all about repeatable quality as well as efficiency. In our experience, an agile team is a wonderful place to be a tester.

#### WHOLE-TEAM APPROACH

One of the biggest differences in agile development versus traditional development is the agile "whole-team" approach. With agile, it's not only the testers or a quality assurance team who feel responsible for quality. We don't think of "departments," we just think of the skills and resources we need to deliver the best possible product. The focus of agile development is producing high-quality software in a time frame that maximizes its value to the business. This is the job of the whole team, not just testers or designated quality assurance professionals. Everyone on an agile team gets "test-infected." Tests, from the unit level on up, drive the coding, help the team learn how the application should work, and let us know when we're "done" with a task or story.

An agile team must possess all the skills needed to produce quality code that delivers the features required by the organization. While this might mean including specialists on the team, such as expert testers, it doesn't limit particular tasks to particular team members. Any task might be completed by any team member, or a pair of team members. This means that the team takes responsibility for all kinds of testing tasks, such as automating tests and manual exploratory testing. It also means that the whole team thinks constantly about designing code for testability.

The whole-team approach involves constant collaboration. Testers collaborate with programmers, the customer team, and other team specialists—and not just for testing tasks, but other tasks related to testing, such as building infrastructure and designing for testability. Figure 1-5 shows a developer reviewing reports with two customers and a tester (not pictured).



Figure 1-5 A developer discusses an issue with customers

The whole-team approach means everyone takes responsibility for testing tasks. It means team members have a range of skill sets and experience to employ in attacking challenges such as designing for testability by turning examples into tests and into code to make those tests pass. These diverse viewpoints can only mean better tests and test coverage.

Most importantly, on an agile team, anyone can ask for and receive help. The team commits to providing the highest possible business value as a team, and the team does whatever is needed to deliver it. Some folks who are new to agile perceive it as all about speed. The fact is, it's all about quality—and if it's not, we question whether it's really an "agile" team.

Your situation is unique. That's why you need to be aware of the potential testing obstacles your team might face and how you can apply agile values and principles to overcome them.


Summary 17

#### SUMMARY

Understanding the activities that testers perform on agile teams helps you show your own team the value that testers can add. Learning the core practices of agile testing will help your team deliver software that delights your customers.

In this chapter, we've explained what we mean when we use the term "agile testing.

- We showed how the Agile Manifesto relates to testing, with its emphasis on individuals and interactions, working software, customer collaboration, and responding to change.
- We provided some context for this book, including some other terms we use such as "tester," "programmer," "customer," and related terms so that we can speak a common language.
- We explained how agile testing, with its focus on business value and delivering the quality customers require, is different from traditional testing, which focuses on conformance to requirements.
- We introduced the "whole-team" approach to agile testing, which means that everyone involved with delivering software is responsible for delivering high-quality software.
- We advised taking a practical approach by applying agile values and principles to overcome agile testing obstacles that arise in your unique situation.



# INDEX

A	Agile principles. See Principles, for agile
Abbot GUI test tool, 127	testers
Acceptance tests. See also Business-facing tests	Agile testers. See also Testers
definition, 501	agile testing mind-set, 482-483
Remote Data Monitoring system example,	definition, 4
245	giving all team members equal weight, 31
UAT (user acceptance testing) compared	hiring, 67–69
with, 130	what they are, 19–20
Ad hoc testing, 198	Agile testing
Adaptability, skills and, 39–40	definition, 6
ADEPT (AS400 Displays for External	as mind-set, 20–21
Prototyping and Testing), 117–118	what we mean, 4–7
Advance clarity	Agile values, 3–4
customers speaking with one voice,	Alcea's FIT IssueTrack, 84
373–374	Alpha tests, 466–467
determining story size, 375–376	ant, 284
gathering all viewpoints regarding	as build tool, 126
requirements, 374–375	continual builds and, 175, 291
overview of, 140–142, 373	AnthillPro, 126
Advance preparation	ANTS Profiler Pro, 234
downside of, 373	Apache JMeter. See JMeter
how much needed, 372–373	API-layer functional test tools, 168–170
Agile development	Fit and FitNesse, 168–170
Agile manifesto and, 3–4	overview of, 168
barriers to. See Barriers to adopting agile	testing web Services, 170
development	API testing
team orientation of, 6	automating, 282
Agile Estimating and Planning (Cohn), 331, 332	overview of, 205–206
Agile manifesto	APIs (application programming interfaces),
people focus, 30	501
statement of, 4	Appleton, Brad, 124
value statements in, 21	Application under test (AUT), 246

Applications	learning curve, 266–267
integration testing with external applications,	legacy code and, 269
459	maintainability and, 227-228
Remote Data Monitoring system example,	manual testing vs., 258-259
242–243	obstacles to, 264–265
Architecture	old habits and, 270
incremental approach to testing, 114	overview of, 255
layered, 116	programmers' attitude regarding,
Quadrant 1 tests and, 99	265–266
scalability and, 104, 221	reasons for, 257–258
testable, 30, 115, 182, 184, 267	responding to change and, 29
AS400 Displays for External Prototyping and	ROI and, 264
Testing (ADEPT), 117–118	task cards and, 394-395
Assumptions, hidden	testability and, 149–150
agile testers response to, 25	tests as documentation, 263-264
failure to detect, 32	Automation strategy
questions that uncover, 136	agile coding practices and, 303-304
worst-case scenarios and, 334	applying one tool at a time, 312–313
Attitude	data generation tools, 304-305
agile testing mind-set, 482-483	database access and, 306-310
barriers to adopting agile development, 48	design and maintenance and, 292-294
vs. skills, 20	developing, 288–289
Audits, compliance with audit requirements,	identifying tool requirements, 311-312
89–90	implementing, 316–319
AUT (application under test), 143, 225, 246,	iterative approach, 299–300
317	keep it simple, 298–299
Authorization, security testing and, 224	learning by doing, 303
Automated regression testing	managing automated tests, 319
key success factors, 484	multi-layered approach to, 290-292
release candidates and, 458	organizing test results, 322–324
as a safety net, 261–262	organizing tests, 319–322
Automated test lists, test plan alternatives,	overview of, 273
353–354	principles, 298
Automation	record/playback tools and, 294, 296-297
code flux and, 269	starting with area of greatest pain,
of deployment, 232	289–290
driving development with, 262–263	taking time to do it right, 301–303
of exploratory testing, 201	test automation pyramid, 276-279
fear of, 269–270	test categories, 274–276
feedback from, 262	tool selection, 294-298, 313-316
freeing people for other work, 259–261	understanding purpose of tests and, 310–311
of functional test structure, 245–247	what can be automated, 279-285
home-brewed test, 175	what might be difficult to automate,
investment required, 267–268	287–288

511

what should not be automated, 285–287 whole team approach, 300–301	key success factors, 490–491 peril of forgetting, 148
Automation tools, 164–177	regression tests and, 434
API-layer functional test tools, 168–170	Bolton, Michael, 195
builds and, 126	Bos, Erik, 114
GUI test tools, 170–176	Boundary conditions
overview of, 164–165	API testing and, 205
unit-level test tools, 165–168	automation and, 11
web services test tool, 170	data generation tools and, 304
	identifying test variations, 410
В	writing test cases for, 137
Bach, James, 195, 200, 212	Boyer, Erika, 140, 163, 372, 432
Bach, Jonathan, 201	Brainstorming
Back-end testing	automation giving testers better work,
behind the GUI, 282	260
non-UI testing, 204–205	prior to iteration, 370, 381
Bamboo, 126	quadrants as framework for, 253
Barriers to adopting agile development, 44–49	taking time for, 301
conflicting or multiple roles, 45	testers, 121
cultural differences among roles, 48–49	Break-test baseline technique, 363
lack of training, 45	Browsers, compatibility testing and, 230
lack of understanding of agile concepts,	Budget limits, 55
45–48	Bug tracking. See Defect tracking
loss of identity, 44–45	Bugs. See Defects
overview of, 44	Build
past experience and attitudes, 48	automating, 280–282
Baselines	challenging release candidate builds, 473
break-test baseline technique, 363	definition, 501
performance, 235–237	incremental, 178–179
Batch	speeding up, 118–119
files, 251	Build automation tools, 126, 282
processing, 345	Build/Operate/Check pattern, 180
scheduling process, 182	Build tools, 126
BDD (Behavior-driven development)	BuildBeat, 126
easyb tool, 166–168	Business analysts, 374
tools for Quadrant 1 tests, 127	Business expert role
Beck, Kent, 26, 99	agreement regarding requirements, 428,
Benander, Mark, 51	430
Benchmarking, 237	common language and, 134, 291, 414
Berczuk, Stephen, 124	on customer team, 6–7
Beta testing, 466–467	iteration demo and, 443
Big picture	language of, 291
agile testers focus on, 23	Power of Three and, 482
high-level tests and examples, 397–402	tools geared to, 134
U 1 1 7 7 7 7 7 7 7 7 7 7 7 7 7 7 7 7 7	<i>U</i> , .

Business-facing tests	Business value
agile testing as, 6	adding value, 31–33
Quadrants 2 & 3, 97–98	as goal of agile development, 5–8, 69, 454
technology-facing tests compared with, 120	metrics and, 75
Business-facing tests, critiquing the product	release cycles and, 3
(Quadrant 3), 189–215	role, function, business value pattern, 155
acceptance tests, 245	team approach and, 16
API testing, 205–206	Busse, Mike, 106, 235, 284, 313
demonstrations, 191–192	Buwalda, Hans, 193
emulator tools, 213–214	
end-to-end tests, 249–250	C
exploratory testing, 195–202, 248–249	Canonical data, automating databases and,
generating test data, 212	308–309
GUI testing, 204	Canoo WebTest
monitoring tools, 212–213	automating GUI tests, 184, 186
overview of, 189–191	GUI regression test suite, 291
reports, 208–210	GUI smoke tests, 300
scenario testing, 192–195	GUI test tools, 174–175
session-based testing, 200-201	organizing tests and, 320
setting up tests, 211–212	scripts and, 320
simulator tools, 213	XML Editor for, 125
tools for exploratory testing, 210–211	Capability Maturity Model Integration
usability testing, 202–204	(CMMI), 90–91
user acceptance testing, 250	Capture-playback tool, 267
user documentation, 207–208	Celebrating successes
web services testing, 207	change implementation and, 50-52
Business-facing tests, supporting team	iteration wrap up and, 449–451
(Quadrant 2), 129–151	Chandra, Apurva, 377
advance clarity, 140–142	Chang, Tae, 53–54
automating functional tests, 245–247	Change
common language and, 134–135	celebrating successes, 50–52
conditions of satisfaction and, 142-143	giving team ownership, 50
doneness, 146–147	introducing, 49
driving development with, 129-132	not coming easy, 56–57
eliciting requirements, 135–140	responsiveness to, 28–29
embedded testing, 248	talking about fears, 49–50
incremental approach, 144-146	Checklists
requirements quandary and, 132-134	release readiness, 474
ripple effects, 143–144	tools for eliciting examples and requirements.
risk mitigation and, 147–149	156
testability and automation, 149–150	CI. See Continuous integration (CI)
toolkit for. See Toolkit (Quadrant 2)	CI Factory, 126
web services testing, 247–248	CMMI (Capability Maturity Model
Business impact, 475–476	Integration), 90–91

INDEX **513** 

Co-location, team logistics and, 65–66	with programmers, 413–414
Coaches	whole team approach, 15–16
adjusting to agile culture and, 40	Collino, Alessandro, 103, 363
learning curve and, 266	Communication
providing encouragement, 69	common language and, 134-135
skill development and, 122	with customer, 140, 396-397
training and, 45–46	DTS (Defect Tracking System) and, 83
Cockburn, Alistair, 115	facilitating, 23–25, 429–432
Code	product delivery and, 462-463
automation and code flux, 269	size as challenge to, 42–43
automation and legacy code, 269	between teams, 69–70
automation strategy and, 303-304	test results, 357–358
documentation of, 251	Comparisons, automating, 283
standards, 227	Compatibility testing, 229–230
writing testable, 115	Component tests
Code coverage, release metrics, 360–364	automating, 282
Coding and testing, 405–441	definition, 501
adding complexity, 407	supporting function of, 5
alternatives for dealing with bugs, 424–428	Conditions of satisfaction
choosing when to fix bugs, 421–423	business-facing tests and, 142-143
collaborating with programmers, 413-414	definition, 501–502
dealing with bugs, 416–419	Context-driven testing
deciding which bugs to log, 420-421	definition, 502
driving development and, 406	quadrants and, 106-107
facilitating communication, 429-432	Continuous build process
focusing on one story, 411–412	failure notification and, 112
identifying variations, 410	feedback and, 119
iteration metrics, 435–440	FitNesse tests and, 357
media for logging bugs, 423-424	implementing, 114
overview of, 405	integrating tools with, 175, 311
Power of Three for resolving differences in	source code control and, 124
viewpoint, 411	what testers can do, 121
regression testing and, 432-434	Continuous feedback principle, 22
resources, 434–435	Continuous improvement principle, 27–28
risk assessment, 407–409	Continuous integration (CI)
as simultaneous process, 409-410,	automating, 280–282
488–489	as core practice, 486–487
starting simple, 406, 428–429	installability and, 231–232
talking to customers, 414–415	Remote Data Monitoring system example, 244
tests that critique the product, 412–413	running tests and, 111–112
Cohn, Mike, 50, 155, 276, 296, 331, 332	Conversion, data migration and, 460-461
Collaboration	Core practices
with customers, 396–397	coding and testing as one process, 488–489
key success factors, 489–490	continuous integration, 486–487

Core practices, <i>continued</i> incremental approach, 488 overview of, 486	relationship with, 41–42 reviewing high-level tests with, 400 speaking with one voice, 373–374
synergy between practices, 489	CVS, source code control and, 124
technical debt management, 487–488	D
test environments, 487 Courage, principles, 25–26, 71	Data
Courage, principles, 23–26, 71 Credibility, building, 57	automating creation or setup, 284–285
Critiquing the product	cleanup, 461
business facing tests. See Business-facing tests,	conversion, 459–461
critiquing the product (Quadrant 3)	release planning and, 348
technology-facing tests. See	writing task cards and, 392
Technology-facing tests, critiquing the	Data-driven tests, 182–183
product (Quadrant 4)	Data feeds, testing, 249
CrossCheck, testing Web Services, 170	Data generation tools, 304–305
CruiseControl, 126, 244, 291	Data migration, automating, 310, 460
Cultural change, 37. See also Organizations	Databases
Cunningham, Ward, 106, 168, 506	avoiding access when running tests, 306-310
Customer expectations	canonical data and automation, 308-309
business impact and, 475–476	maintainability and, 228
production support, 475	product delivery and updates, 459-461
Customer-facing test. See Business-facing tests	production-like data and automation,
Customer support, DTS (Defect Tracking	309–310
System) and, 82	setting up/tearing down data for each
Customer team	automated test, 307-308
definition, 502	testing data migration, 310
interaction between customer and developer	De Souza, Ken, 223
teams, 8	Deadlines, scope and, 340–341
overview of, 7	Defect metrics
Customer testing	overview of, 437–440
Alpha/Beta testing, 466–467	release metrics, 364–366
definition, 502	Defect tracking, 79–86
overview of, 464	DTS (Defect Tracking System), 79–83
UAT (user acceptance testing), 464–466	keeping focus and, 85–86
Customers	overview of, 79
collaborating with, 396–397, 489–490	reasons for, 79
considering all viewpoints during iteration	tools for, 83–85
planning, 388–389 delivering value to, 22–23	Defect Tracking System. See DTS (Defect Tracking System)
importance of communicating with, 140,	Defects
414–415, 444	alternatives for dealing with bugs,
iteration demo, 191–192, 443–444	424–428
participation in iteration planning,384–385	choosing when to fix bugs, 421–423
F Patron III reel auton planning joo 1 000	

515

dealing with bugs, 416–419	Detailed test cases
deciding which bugs to log, 420–421	art and science of writing, 178
media for logging bugs, 423–424	big picture approach and, 148–149
metrics and, 79	designing with, 401
TDD (test-driven development) and, 490	Developer team
writing task cards and, 391–392	interaction between customer and
zero bug tolerance, 79, 418–419	developer teams, 8
Deliverables	overview of, 7–8
"fit and finish" deliverables, 454	Development
nonsoftware, 470	agile development, 3–4, 6
overview of, 468–470	automated tests driving, 262–263
Delivering product	business-facing tests driving,
Alpha/Beta testing, 466–467	129–132
business impact and, 475–476	coding driving, 406
communication and, 462–463	post-development testing cycles,
customer expectations, 475	467–468
customer testing, 464	Development spikes, 381
data conversion and database updates, 459–461	Development team, 502
deliverables, 468–470	diff tool, 283
end game, 456–457	Distributed teams, 431–432
installation testing, 461–462	defect tracing systems, and, 82
integration with external applications, 459	physical logistics, 66
nonfunctional testing and, 458-459	online high level tests for, 399
overview of, 453	online story board for, 357
packaging, 474–475	responding to change, 29
planning time for testing, 455–456	software-based tools to elicit examples and
post-development testing cycles, 467–468	requirements, and, 163–164
production support, 475	Documentation
release acceptance criteria, 470–473	automated tests as source of, 263-264
release management, 470, 474	problems and fixes, 417
releasing product, 470	reports, 208–210
staging environment and, 458	of test code, 251
testing release candidates, 458	tests as, 402
UAT (user acceptance testing), 464-466	user documentation, 207-208
what if it is not ready, 463-464	Doneness
what makes a product, 453-455	knowing when a story is done, 104-105
Demos/demonstrations	multitiered, 471–472
of an iteration, 443–444	Driving development with tests. See TDD
value to customers, 191–192	(test-driven development)
Deployment, automating, 280–282	DTS (Defect Tracking System), 80–83
Design	benefits of, 80–82
automation strategy and, 292–294	choosing media for logging bugs, 424
designing with testing in mind, 115–118	documenting problems and fixes, 417

DTS (Defect Tracking System), continued	Executable tests, 406
logging bugs and, 420	Exploratory testing (ET)
reason for not using, 82–83	activities, characteristics, and skills (Hagar),
Dymond, Robin, xxx	198–200
Dynamic analysis, security testing tools, 225	attributes of exploratory tester, 201–202
E	automation of, 201
easyb behavior-driven development tool, 165–168	definition, 502–503
EasyMock, 127	end game and, 457
Eclipse, 125, 316	explained (Bolton), 195–198
Edge cases	manual testing and, 280
identifying variations, 410	monitoring tools, 212
not having time for, 112	overview of, 26, 195
starting simple and then adding complexity, 406–407	Remote Data Monitoring system example, 248–249
test cases for, 137	session-based testing and, 200-201
Embedded system, Remote Data Monitoring	setup, 211–212
example, 248	simulators and emulators, 212–213
Empowerment, of teams, 44	tests that critique the product, 412–413
Emulator tools, 213–214	tools for, 210–212
End game	tools for generating test data, 212
Agile testing, 91	what should not be automated, 286
iteration, 14	External quality, business facing tests defining,
product delivery and, 456–457	99, 131
release and, 327	External teams, 43, 457
End-to-end tests, 249–250	Extreme Programming. See XP (Extreme
Enjoyment, principle of, 31	Programming)
Environment, test environment, 347–348	Extreme Programming Explained (Beck),
Epic. See also Themes	26
definition, 502	
features becoming, 502	F
iterations in, 76, 329	Face-to-face communication, 23–25
planning, 252	Failover tests, 232
ePlan Services, Inc., xli, 267	Failure, courage to learn from, 25
Errors, manual testing and, 259	Fake objects, 115, 118, 306, 502–503
Estimating story size, 332–338	Fault tolerance, product delivery and, 459
eValid, 234	Fear
Event-based patterns, test design patterns, 181	barriers to automation, 269-270
Everyday Scripting with Ruby for Teams, Testers,	change and, 49–50
and You (Marick), 297, 303	Fearless Change (Manns and Rising), 121
Example-driven development, 378–380	Feathers, Michael, 117, 288
Examples	Features
for eliciting requirements, 136–137	defects vs., 417-418
tools for eliciting examples and requirements,	definition, 502–503
155–156	focusing on value, 341

INDEX **517** 

Feedback	testing database layer with, 284
automated tests providing, 262	testing stories, 395
continuous feedback principle, 22	traceability requirements and, 88
iterative approach and, 299-300	user acceptance testing, 295
key success factors, 484–486	wikis and, 186
managing tests for, 323–324	Fleisch, Patrick, 377, 440
Quadrant 1 tests and, 118–119	Flow diagrams
"Fit and finish" deliverables, 454	scenario testing and, 194–195
Fit (Framework for Integrated Test),	tools for eliciting examples and requirements
134–135	160–163
API-layer functional test tools, 168-169	Fowler, Martin, 117
automation test pyramid and, 278	Framework for Integrated Test. See Fit
FIT IssueTrack, Alcea, 83–84	(Framework for Integrated Test)
FitNesse	Frameworks, 90–93
advantages of, 163	ftptt, 234
API-layer functional test tools, 169–170	Functional analysts, 386
automating functional tests with, 30,	Functional testing
145	compatibility issues and, 230
business-facing tests with, 154, 178	definition, 502–503
collaboration and, 164	end-to-end tests, 249-250
continual builds and, 119, 357	layers, 246
data verification with, 287	nonfunctional tests compared with, 225
doneness and, 472	Remote Data Monitoring system example,
encouraging use of, 122	245–247
examples and, 136, 169	
feedback and, 323-324	G
file parsing rules illustrated with, 205	Galen, Bob, 455–456, 471
functional testing behind the GUI, 291,	Gärtner, Markus, 395, 476
300	Geographically dispersed teams
home-grown scripts and, 305	coping with, 376–378
JUnit compared with, 299	facilitating communication and,
keywords or actions words for automating	431–432
tests, 182–183	Gheorghiu, Grig, 225–226, 234
manual vs. automated testing, 210	Glover, Andrew, 166
memory demands of, 306	Greenfield projects
organizing tests and, 319-320	code testing and, 116
overview of, 168–170	definition, 502–503
remote testing and, 432	GUI (graphical user interface)
"start, stop, continue" list, 446	automation strategy and, 293
support for source code control tools,	code flux and, 269
320	standards, 227
test automation pyramid and, 278	GUI smoke tests
test cards and, 389-390	Canoo WebTest and, 300
test cases as documentation, 402	continual builds and, 119
test design and maintenance, 292	defect metrics, 437

GUI test tools, 170–176	1
Canoo Web Test, 174-175	IBM Rational ClearCase, 124
"home-brewed" test automation tools,	IDEs (Integrated Development Environments)
175	definition, 502–503
open source test tools, 172	log analysis tools, 212
overview of, 170–171	tools for Quadrant 1 tests, 124-126
record/playback tools, 171-172	"ility" testing
Ruby with Watir, 172–174	compatibility testing, 229–230
Selenium, 174	installability testing, 231–232
GUI testing	interoperability testing, 228–229
API testing, 205–206	maintainability testing, 227–228
automating, 282–283, 295–296	reliability testing, 230–231, 250–251
automation test pyramid and, 278	security testing, 223–227
GUI smoke tests, 119, 300, 437	Impact, system-wide, 342
overview of, 204	Implementing Lean Software Development: From
Web service testing, 207	Concept to Cash (Poppendieck), 74, 416
C	Improvement
Н	approach to process improvement, 448–449
Hagar, Jon, 198	continuous improvement principle, 27–28
Hardware	ideas for improvement from retrospectives,
compatibility and, 229	447–449
cost of test environments, 487	Incremental development
functional testing and, 230	building tests incrementally, 178–179
investing in automation and, 267	as core practice, 488
production environment and, 310	"ilities" tests and, 232
scalability and, 233	thin slices, small chunks, 144-146
test infrastructure, 319	traditional vs. agile testing, 12–13
testing product installation, 462	Index cards, logging bugs on, 423
Hendrickson, Elisabeth, 203, 315–316	Infrastructure
High-level test cases, 397–402	Quadrant 1 tests, 111–112
mockups, 398–399	test infrastructure, 319
overview of, 397–398	test plans and, 346-347
reviewing with customers, 400	Installability testing, 231–232
reviewing with programmers,	Installation testing, 461–462
400–401	Integrated Development Environments. See
test cases as documentation, 402	IDEs (Integrated Development
Hiring a tester, 67–69	Environments)
Holzer, Jason, 220, 448	Integration testing
Home-grown test tool	interoperability and, 229
automation tools, 314	product and external applications, 459
GUI test tools, 175	IntelliJ IDEA, 125
test results, 323	Internal quality
httperf, 234	measuring internal quality of code, 99
Hudson, 126	meeting team standards, 366

519

Quadrant 1 tests and, 111 speed and, 112	ITIL (Information Technology Infrastructure Library), 90–91
Interoperability testing, 228–229	Diorary), 70 71
Investment, automation requiring,	J
267–268	JBehave, 165
Iteration	JConsole, 234
automation strategy and, 299–300	JMeter
definition, 502–503	performance baseline tests, 235
demo, 443–444	performance testing, 223, 234, 313
life of a tester and, 327	JMS (Java Messaging Service)
pre-iteration activities. See Pre-iteration	definition, 502–503
activities	integration with external applications and,
prioritizing stories and, 338	243
review, 415, 435–437	
	testing data feeds and, 249 JProfiler, 234
traditional vs. agile testing, 12–13	
Iteration kickoff, 383–403	JUnit Eithese as alternative for TDD 200
collaboration with customers, 396–397	FitNesse as alternative for TDD, 299
considering all viewpoints, 385–389	functional testing, 176
controlling workload, 393	load testing tools, 234–235
high-level tests and examples, 397–402	unit test tools, 126, 165, 291
iteration planning, 383–384	JUnitPerf, 234
learning project details, 384–385	Just in time development, 369. See also
overview of, 383	Pre-iteration activities
testable stories, 393–396	14
writing task cards, 389–392	K
Iteration metrics, 435–440	Key success factors
defect metrics, 437–440	agile testing mind-set, 482–483
measuring progress with, 435–437	automating regression testing, 484
overview of, 435	big picture approach, 490–491
usefulness of, 439–440	coding and testing as one process, 488–489
Iteration planning	collaboration with customers, 489–490
considering all viewpoints, 385–389	continuous integration (CI), 486-487
controlling workload, 393	feedback, 484–486
learning project details, 384–385	foundation of core practices, 486
overview of, 383–384	incremental approach (thin slices, small
writing task cards, 389–392	chunks), 488
Iteration review meeting, 415	overview of, 481
Iteration wrap up, 443–451	synergy between practices, 489
celebrating successes, 449–451	technical debt management, 487-488
demo of iteration, 443-444	test environments, 487
ideas for improvement, 447–449	whole team approach, 482
retrospectives, 444-445	Keyword-driven tests, 182–183
"start, stop, continue" exercise for	King, Joseph, 176
retrospectives, 445-447	Knowledge base, DTS, 80–81

Kohl, Jonathan, 201, 204, 211	Manual testing
König, Dierk, 320	automation vs., 258–259
	peril of, 289
L	Marcano, Antony, 83, 426
Language, need for common, 134–135	Marick, Brian, 5, 24, 97, 134, 170, 203, 303
Layered architecture, 116	Martin, Micah, 169
Lean measurements, metrics, 74–75	Martin, Robert C., 169
Learning	Matrices
automation strategy and, 303	high-level tests and, 398–399
continuous improvement principle, 27	text matrices, 350–353
Learning curve, automation and, 266–267, 303	Maven, 126
Legacy code, 269	McMahon, Chris, 260
Legacy code rescue (Feathers), 117	Mean time between failure, reliability testing,
Legacy systems	230
ccde, 269	Mean time to failure, reliability testing, 230
definition, 502–503	Media, for logging bugs, 423–424
logging bugs and, 421	Meetings
testing, 117	demonstrations, 71, 192
Lessons Learned in Software Testing (Pettichord),	geographically dispersed, 376
485	iteration kickoff, 372
Lessons learned sessions, 383. See also	iteration planning, 23–24, 244, 331, 384, 389
Retrospectives	iteration review, 71, 415
Lightweight processes, 73–74	pre-planning, 370–372
Lightweight test plans, 350	release planning, 338, 345
Load testing. See Performance and load testing	retrospective, 447
LoadRunner, 234	scheduling, 70
LoadTest, 234	sizing process and, 336–337
Logistics, physical, 65–66	standup, 177, 429, 462
LogWatch tool, 212	team participation and, 32
Loss of identity, QA teams fearing, 44–45	test planning, 263
Louvion, Christophe, 63	Memory leaks, 237–238
	Memory management testing, 237–238
M	Meszaros, Gerald, 99, 111, 113, 138, 146, 182,
Maintainability testing, 227–228	204, 291, 296, 430
Management, 52–55	Metrics, 74–79
advance clarity and, 373–374	code coverage, 360–364
cultural change and, 52–54	communication of, 77–78
overview of, 52	defect metrics, 364–366, 437–440
providing metrics to, 440	iteration metrics, 435–440
Managers	justifying investment in automation, 268
cultural changes for, 52–54	lean measurements, 74–75
how to influence testing, 122–123	overview of, 74
speaking managerís language, 55	passing tests, 358–360
Manns, Mary Lynn, 121–122	reasons for tracking defects, 52, 75–77, 82

**521** 

ROI and, 78–79 what not to do with, 77 XP radar charts, 47–48 Milestones, celebrating successes, 449–450 MIME (Multipurpose Internet Mail Extensions) definition, 504 testing data feeds and, 249 Mind maps, 156–158 Mind-set agile testing as, 20–21 key success factors, 482–483 pro-active, 369–370 MET Memory Profiler, 234 NetScout, 235 Non-functional testing. See also Technology-facing tests, critiquing the product (Quadrant 4) delivering product and, 458–459 functional testing compared with, 225 requirements, 218–219 when to perform, 222 North, Dan, 165 NSpec, 165 NSpec, 165 NUnit, 126, 165	release metrics, 358	Nessus, vulnerability scanner, 226
XP radar charts, 47–48 Milestones, celebrating successes, 449–450 MIME (Multipurpose Internet Mail Extensions) definition, 504 testing data feeds and, 249 Mind-set agile testing as, 20–21 key success factors, 482–483 pro-active, 369–370 Milestones, celebrating successes, 449–450 Non-functional testing. See also Technology-facing tests, critiquing the product (Quadrant 4) delivering product and, 458–459 functional testing compared with, 225 requirements, 218–219 when to perform, 222 North, Dan, 165 NSpec, 165 NSpec, 165 NUnit, 126, 165  "Mini-waterfall" phenomenon, 46–47		·
Milestones, celebrating successes, 449–450 MIME (Multipurpose Internet Mail Extensions)  definition, 504 testing data feeds and, 249 Mind maps, 156–158 Mind-set agile testing as, 20–21 key success factors, 482–483 pro-active, 369–370 Mini-waterfall" phenomenon, 46–47  Non-functional testing. See also Technology-facing tests, critiquing the product (Quadrant 4) delivering product and, 458–459 functional testing compared with, 225 requirements, 218–219 when to perform, 222 North, Dan, 165 NSpec, 165 NUnit, 126, 165	what not to do with, 77	NetBeans, 125
MIME (Multipurpose Internet Mail Extensions)  definition, 504 testing data feeds and, 249  Mind-set agile testing as, 20–21 key success factors, 482–483 pro-active, 369–370  MIME (Multipurpose Internet Mail Technology-facing tests, critiquing the product (Quadrant 4) delivering product and, 458–459 functional testing compared with, 225 requirements, 218–219 when to perform, 222 North, Dan, 165 NSpec, 165 NSpec, 165 Wunit, 126, 165  "Mini-waterfall" phenomenon, 46–47		
Extensions) product (Quadrant 4) definition, 504 delivering product and, 458–459 testing data feeds and, 249 functional testing compared with, 225 Mind maps, 156–158 requirements, 218–219 Mind-set when to perform, 222 agile testing as, 20–21 North, Dan, 165 key success factors, 482–483 NSpec, 165 pro-active, 369–370 NUnit, 126, 165  "Mini-waterfall" phenomenon, 46–47	Milestones, celebrating successes, 449–450	Non-functional testing. See also
definition, 504 testing data feeds and, 249  Mind maps, 156–158  Mind-set agile testing as, 20–21 key success factors, 482–483 pro-active, 369–370  Melivering product and, 458–459 functional testing compared with, 225 requirements, 218–219 when to perform, 222 North, Dan, 165 NSpec, 165 NSpec, 165 NSpec, 165 Wunit, 126, 165		Technology-facing tests, critiquing the
testing data feeds and, 249  Mind maps, 156–158  Mind-set  agile testing as, 20–21  key success factors, 482–483  pro-active, 369–370  Mini-waterfall" phenomenon, 46–47  functional testing compared with, 225  requirements, 218–219  when to perform, 222  North, Dan, 165  NSpec, 165  NSpec, 165  NUnit, 126, 165	Extensions)	product (Quadrant 4)
Mind maps, 156–158  Mind-set  agile testing as, 20–21  key success factors, 482–483  pro-active, 369–370  "Mini-waterfall" phenomenon, 46–47  requirements, 218–219  when to perform, 222  North, Dan, 165  NSpec, 165  NSpec, 165  NUnit, 126, 165	definition, 504	delivering product and, 458-459
Mind-set when to perform, 222 agile testing as, 20–21 North, Dan, 165 key success factors, 482–483 NSpec, 165 pro-active, 369–370 NUnit, 126, 165  "Mini-waterfall" phenomenon, 46–47	testing data feeds and, 249	functional testing compared with, 225
agile testing as, 20–21 North, Dan, 165 key success factors, 482–483 NSpec, 165 pro-active, 369–370 NUnit, 126, 165 "Mini-waterfall" phenomenon, 46–47	Mind maps, 156–158	requirements, 218–219
key success factors, 482–483 NSpec, 165 pro-active, 369–370 NUnit, 126, 165  "Mini-waterfall" phenomenon, 46–47	Mind-set	when to perform, 222
pro-active, 369–370 NUnit, 126, 165 "Mini-waterfall" phenomenon, 46–47	agile testing as, 20–21	North, Dan, 165
pro-active, 369–370 NUnit, 126, 165 "Mini-waterfall" phenomenon, 46–47	key success factors, 482–483	NSpec, 165
	•	NUnit, 126, 165
	"Mini-waterfall" phenomenon, 46–47	
Widek Objects	Mock objects	0
definition, 504 Oleszkiewicz, Jakub, 418	•	Oleszkiewicz, Jakub, 418
risk alleviation and, 459 One-off tests, 286–287	risk alleviation and, 459	
tools for implementing, 127 Open source tools	tools for implementing, 127	
unit tests and, 114 agile open source test tools, 172–175		
Mock-ups automation and, 314–315		0 1
facilitating communication and, 430 GUI test tools, 172	-	
high-level tests and, 398–399 IDEs, 124–125		
stories and, 380 OpenWebLoad, 234	•	
•		Operating systems (OSs), compatibility testing
and, 230		
Model-driven development, 398 Organizations, 37–44	Model-driven development, 398	
Models challenges of agile development, 35	-	
quality models, 90–93 conflicting cultures, 43	quality models, 90–93	
UI modeling example, 399 customer relationships and, 41–42		*
Monitoring tools, 212–213, 235 overview of, 37–38		
Multi-layered approach, automation strategy, quality philosophy, 38–40		
290–292 size and, 42–43		
Multipurpose Internet Mail Extensions sustainable pace of testing and, 40–41		· · · · · · · · · · · · · · · · · · ·
(MIME) team empowerment, 44		
definition, 504 OSs (operating systems), compatibility testing		-
testing data feeds and, 249 and, 230	testing data feeds and, 249	
Ownership, giving team ownership, 50		
N	N	1,0.0
Naming conventions, 227	Naming conventions, 227	P
Nant, 126 Packaging, product delivery and, 474–475	•	Packaging, product delivery and, 474–475
Navigation, usability testing and, 204 Pair programming	•	
NBehave, 165 code review and, 227		
NeoLoad, 234 developers trained in, 61		

Pair programming, continued	Power of Three
IDEs and, 125	business expert and, 482
team approach and, 244	finding a common language, 430
Pair testing, 413	good communication and, 33, 490
Passing tests, release metrics, 358–360	problem solving and, 24
PerfMon, 235	resolving differences in viewpoint, 401, 411
Perforce, 124	whole team approach and, 482
Performance and load testing	Pragmatic Project Automation, 260
automating, 283	Pre-iteration activities, 369–382
baselines, 235–237	advance clarity, 373
memory management testing, 237-238	benefits of working on stories in advance,
overview of, 234	370–372
product delivery and, 458	customers speaking with one voice, 373-374
scalability testing, 233–234	determining story size, 375–376
test environment, 237	evaluating amount of advance preparation
tools for, 234–235	needed, 372–373
when to perform, 223	examples, 378–380
who performs the test, 220–221	gathering all viewpoints regarding
Performance, rewards and, 70-71	requirements, 374–375
Perils	geographically dispersed team and,
forgetting the big picture, 148	376–378
quality police mentality, 39	overview of, 369
the testing crunch, 416	prioritizing defects, 381
waiting for Tuesdayís build, 280	pro-active mindset, 369–370
youire not really part of the team, 32	resources, 381
Perkins, Steve, 156, 159, 373	test strategies and, 380-381
PerlClip	Pre-planning meeting, 370–372
data generation tools, 305	Principles, automation
tools for generating test data, 212	agile coding practices, 303–304
Persona testing, 202–204	iterative approach, 299–300
Pettichord, Bret, 175, 264, 485	keep it simple, 298–299
Phased and gated development, 73-74, 129	learning by doing, 303
Physical logistics, 65–66	overview of, 298
Planning	taking time to do it right, 301-303
advance, 43	whole team approach, 300-301
iteration. See Iteration planning	Principles, for agile testers
release/theme planning. See Release planning	continuous feedback, 22
testing. See Test planning	continuous improvement, 27–28
PMO (Project Management Office), 440	courage, 25–26
Pols, Andy, 134	delivering value to customer, 22–23
Ports and Adapters pattern (Cockburn), 115	enjoyment, 31
Post-development testing, 467–468	face-to-face communication, 23–25
Post-iteration bugs, 421	keeping it simple, 26–27
Pounder, 234	overview of, 21–22

INDEX

people focus, 30	training, 61
responsive to change, 28–29	writing task cards and, 391
self-organizing, 29–30	Project Management Office (PMO), 440
Prioritizing defects, 381	Projects, PAS example, 176–177
Prioritizing stories, 338–340	Prototypes
Pro-active mindset, 369–370	accessible as common language, 134
Product	mock-ups and, 160
business value, 31–33	paper, 22, 138-139, 380, 400, 414
delivery. See Delivering product	paper vs. Wizard of Oz type, 275
tests that critique (Q3 & Q4), 101-104	UI (user interface), 107
what makes a product, 453-455	Pulse, 126
Product owner	PyUnit unit test tool for Python, 126
considering all viewpoints during iteration	
planning, 386–389	Q
definition, 504	QA (quality assurance)
iteration planning and, 384	definition, 504
Scrum roles, 141, 373	in job titles, 31
tools geared to, 134	independent QA team, 60
Production	interchangeable with "test," 59
logging bugs and, 421	whole team approach, 39
support, 475	working on traditional teams, 9
Production code	Quadrant 1. See Technology-facing tests,
automation test pyramid and, 277-278	supporting team (Quadrant 1)
definition, 504	Quadrant 2. See Business-facing tests,
delivering value to, 70	supporting team (Quadrant 2)
programmers writing, 48	Quadrant 3. See Business-facing tests, critiquing
source code control and, 434	the product (Quadrant 3)
synchronization with testing, 322	Quadrant 4. See Technology-facing tests,
test-first development and, 113	critiquing the product (Quadrant 4)
tests supporting, 303–304	Quadrants
Production-like data, automating databases	automation test categories, 274-276
and, 309–310	business facing (Q2 & Q3), 97-98
Professional development, 57	context-driven testing and, 106-108
Profiling tools, 234	critiquing the product (Q3 & Q4), 104
Programmers	managing technical debt, 106
attitude regarding automation, 265–266	overview of, 97–98
big picture tests, 397	as planning guide, 490
collaboration with, 413–414	purpose of testing and, 97
considering all viewpoints during iteration	Quadrant 1 summary, 99
planning, 387–389	Quadrant 2 summary, 99–100
facilitating communication and, 429-430	Quadrant 3 summary, 101–102
reviewing high-level tests with, 400-401	Quadrant 4 summary, 102–104
tester-developer ratio, 66-67	shared responsibility and, 105–106
testers compared with, 4, 5	story completion and, 104–105

Quadrants, continued	Release candidates
supporting the team (Q1 & Q2), 100–101	challenging release candidate builds,
technology facing (Q1 & Q4), 97–98	473
Quality	definition, 505
customer role in setting quality standards, 26	testing, 458
models, 90–93	Release metrics
organizational philosophy regarding,	code coverage, 360–364
38–40	defect metrics, 364–366
Quality assurance. See QA (quality assurance)	overview of, 358
Quality police mentality, 57	passing tests, 358–360
Questions, for eliciting requirements,	Release notes, 474
135–136	Release planning, 329–367
	overview of, 329
R	prioritizing and, 338–340
Radar charts, XP, 47–48	purpose of, 330–331
Rasmusson, Jonathan, 11	scope, 340–344
Record/playback tools	sizing and, 332–337
automation strategy and, 294, 296-297	test plan alternatives, 350–354
GUI test tools, 171–172	test planning, 345–350
Recovery testing, 459	visibility and, 354–366
Redundancy tests, 232	Reliability testing
Reed, David, 171, 377	overview of, 230–231
Refactoring	Remote Data Monitoring system example,
definition, 504	250–251
IDEs supporting, 124–126	Remote Data Monitoring system example
Regression suite, 434	acceptance tests, 245
Regression tests, 432–434	application, 242–243
automated regression tests as a safety net,	applying test quadrants, 252-253
261–262	automated functional test structure,
automating as success factor, 484	245–247
checking big picture, 434	documenting test code, 251
definition, 504	embedded testing, 248
exploratory testing and, 212	end-to-end tests, 249-250
keeping the build "green," 433	exploratory testing, 248–249
keeping the build quick, 433–434	overview of, 242
logging bugs and, 420	reliability testing, 250–251
regression suite and, 434	reporting test results, 251
release candidates and, 458	team and process, 243-244
Release	testing data feeds, 249
acceptance criteria, 470–473	unit tests, 244–245
end game, 327, 456–457	user acceptance testing, 250
management, 474	web services, 247–248
product delivery, 470	Remote team member. See Geographically
what if it is not ready, 463–464	dispersed teams
·	<del>-</del>

INDEX **525** 

Repetitive tasks, automating, 284 Reports	Rogers, Paul, 242, 310, 388, 398 ROI (return on investment)
documentation and, 208–210	
· ·	automation and, 264
Remote Data Monitoring system example, 251	definition, 505
Repository, 124	lean measurement and, 75 metrics and, 78–79
Requirements	speaking managerís language, 55
business-facing tests addressing, 130	Role, function, business value pattern, 155
documentation of, 402	Roles
gathering all viewpoints regarding	conflicting or multiple roles, 45
requirements, 374–375	cultural differences among, 48–49
how to elicit, 135–140	customer team, 7
nonfunctional, 218–219	developer team, 7–8
	interaction of, 8
quandary, 132–134	
tools for eliciting examples and requirements,	RPGUnit, 118
155–156	RSpec, 165, 318
Resources	Ruby Test::Unit, 170
completing stories and, 381	Ruby with Watir
hiring agile tester, 67–69	functional testing, 247
overview of, 66	GUI testing, 285
tester-developer ratio, 66–67	identifying defects with, 212
testing and, 434–435	keywords or actions words for automating
Response time	tests, 182
API, 411	overview of, 172–174
load testing and, 234–235	test automation with, 186
measurable goals and, 76	RubyMock, 127
web services and, 207	Rules, managing bugs and, 425
Retrospectives	
continuous improvement and, 28	<b>S</b>
ideas for improvement, 447–449	Safety tests, 232
iteration planning and, 383	Santos, Rafael, 448
overview of, 444–445	Satisfaction conditions. See Conditions of
process improvement and, 90	satisfaction
"start, stop, and continue" exercise,	Scalability testing, 233–234
445–447	Scenario testing, 192–193
Return on investment. See ROI (return on	flow diagrams and, 194–195
investment)	overview of, 192–195
Rewards, performance and, 70–71	soap opera tests, 193
Rich-client unit testing tools, 127	Scope, 340–344
Rising, Linda, 121–122	business-facing tests defining, 134
Risk	deadlines and timelines and, 340-341
risk analysis, 198, 286, 290, 345-346	focusing on value, 341–342
risk assessment, 407–409	overview of, 340
test mitigating, 147–149	system-wide impact, 342

Scope, continued	Shared responsibility, 105–106 Shout-Out Shoebox, 450
test plans and, 345 third-party involvement and, 342–344	"Show me," collaboration with programmers
Scope creep, 385, 412	413–414
Scripts	Simplicity
automating comparisons, 283	automation and, 298–299
as automation tools, 297	coding, 406
conversion scripts, 461	logging bugs and, 428–429
data generation tools, 305	principle of "keeping it simple," 26-27
exploratory testing and, 211–212	Simulator tools
Scrum	embedded testing and, 248
product owner role, 141, 373	overview of, 213
Remote Data Monitoring system example,	Size, organizational, 42–43
244	Sizing stories, 332–337
sprint reviews, 444	example of, 334–337
ScrumMaster	how to, 332–333
approach to process improvement, 448-449	overview of, 332
sizing stories and, 336–337	tester's role in, 333–334
writing task cards and, 391	Skills
SDD (story test-driven development)	adaptability and, 39–40
identifying variations, 410	vs. attitude, 20
overview of, 262–263	continuous improvement principle,
test-first development and, 263	27
testing web services and, 170	who performs tests and, 220–221
Security testing	Small chunks, incremental development,
outside-in approach of attackers, 225	144–146
overview of, 223–227	SOAP
specialized knowledge required for, 220	definition, 505
Selenium	performance tests and, 223, 234
GUI test tools, 174–175	Soap opera tests, 193
implementing automation, 316–318	soapUI
open source tools, 163	definition, 505
test automation with, 186, 316	performance tests and, 223, 234
Self-organization	testing Web Services, 170–171
principles, 29–30	SOATest, 234
self-organizing teams, 69	Software-based tools, 163
• •	Software Configuration Management Patterns.
Session-based testing, 200–201 Setup	
1	Effective Teamwork, Practical Integrations
automating, 284–285	(Berczuk and Appleton), 124
exploratory testing, 211–212	Software Endgames (Galen), 471
Shared resources	Source code control
access to, 43	benefits of, 255
specialists as, 301	overview of, 123–124
writing tasks and, 390	tools for, 124, 320

SOX compliance, 469	test strategies and, 380-381
Speak with one voice, customers, 373–374	testable, 393–396
Specialization, 220–221	treating bugs as, 425
Speed as a goal, 112	Story boards
Spikes, development and test, 381	burndown charts, 429
Spreadsheets	definition, 505–506
test spreadsheets, 353	examples, 356–357
tools for eliciting examples and requirements,	online, 357, 384
159	physical, 356
Sprint reviews, 444. See also Demos/	stickers and, 355
demonstrations	tasks, 222, 355, 436
SQL*Loader, 460	virtual, 357, 384, 393
Stability testing, 28	work in progress, 390
Staging environment, 458	Story cards
Stand-up meetings, 177, 429, 462	audits and, 89
Standards	dealing with bugs and, 424-425
maintainability and, 227	iteration planning and, 244
quality models and, 90–93	story narrative on, 409
"Start, stop, continue" exercise, retrospectives,	Story test-driven development. See SDD
445–447	(story test-driven development)
Static analysis, security testing tools, 225	Strangler application (Fowler), 116–117
Steel thread, incremental development, 144,	Strategy
338, 345	automation. See Automation strategy
Stories. See also Business-facing tests	test planning vs. test strategy, 86–87
benefits of working on in advance of	test strategies, 380–381
iterations, 370–372	Strategy, for writing tests
briefness of, 129–130	building tests incrementally, 178-179
business-facing tests as, 130	iteration planning and, 372
determining story size, 375–376	keep the tests passing, 179
focusing on one story when coding,	overview of, 177–178
411–412	test design patterns, 179–183
identifying variations, 410	testability and, 183-185
knowing when a story is done,	Stress testing. See Load testing
104–105	Subversion (SVN), 124, 320
logging bugs and, 420–421	Success factors. See Key success factors
mock-ups and, 380	Successes, celebrating
prioritizing, 338–340	change implementation and, 50-52
resources and, 381	iteration wrap up and, 449–451
scope and, 340	Sumrell, Megan, 365, 450
sizing. See Sizing stories	Sustainable pace, of testing, 40–41, 303
starting simple, 133, 406	SVN (Subversion), 124, 320
story tests defined, 505	SWTBot GUI test tool, 127
system-wide impact of, 342	Synergy, between practices, 489
test plans and, 345	System, system-wide impact of story, 342

T	logistics, 59
tail-f,212	problem solving and, 123
Tartaglia, Coni, 439, 454, 470, 473	Remote Data Monitoring system example,
Task boards. See Story boards	243–244
Task cards	shared responsibility and, 105-106
automating testing and, 394-395	traditional, 9–10
iteration planning and, 389-392	using tests to support Quadrants 1 and 2,
product delivery and, 462–463	100-101
Tasks	whole team approach. See Whole team
completing testing tasks, 415-416	approach
definition, 505–506	working on agile teams, 10–12
TDD (test-driven development)	Teardown, for tests, 307–308
automated tests driving, 262-263	Technical debt
defects and, 490	defects as, 418
definition, 506	definition, 506
overview of, 5	managing, 106, 487–488
Test-First Development compared with,	Technology-facing tests
113–114	overview of, 5
unit tests and, 111, 244–245	Quadrants 1 & 4, 97–98
Team City, 126	Technology-facing tests, critiquing the produc
Team structure, 59–65	(Quadrant 4), 217–239
agile project teams, 64–65	baselines, 235–237
independent QA team, 60	coding and testing and, 412-413
integration of testers into agile project, 61-63	compatibility testing, 229–230
overview of, 59	installability testing, 231–232
traditional functional structure vs agile	interoperability testing, 228–229
structure, 64	maintainability testing, 227-228
Teams	memory management testing, 237–238
automation as team effort, 484	overview of, 217–219
building, 69–71	performance and load testing, 234
celebrating success, 50–52	performance and load testing tools, 234-235
co-located, 65–66	reliability testing, 230–231, 250–251
controlling workload and, 393	scalability testing, 233–234
customer, 7	security testing, 223–227
developer, 7–8	test environment and, 237
empowerment of, 44	when to use, 222–223
facilitating communication and, 429-432	who performs the test, 220–222
geographically dispersed, 376–378, 431–432	Technology-facing tests, supporting team
giving all team members equal weight, 31	(Quadrant 1)
giving ownership to, 50	build tools, 126
hiring agile tester for, 67–69	designing with testing in mind, 115–118
interaction between customer and developer	ease of accomplishing tasks, 114-115
teams, 8	IDEs for, 124–126
iteration planning and, 384–385	infrastructure supporting, 111–112

overview of, 109–110	Test plan alternatives, 350-354
purpose of, 110–111	Test planning, 345–350
source code control, 123–124	automated test lists, test plan alternatives,
speed as benefit of, 112-114	353–354
timely feedback, 118–119	infrastructure and, 346–347
toolkit for, 123	overview of, 86, 345
unit test tools, 126–127	reasons for writing, 345–346
unit tests, 244–245	test environment and, 347–348
what to do if team doesn't perform these	test plan alternatives, 350-354
tests, 121–123	test plans, lightweight 350
where/when to stop, 119–121	test plan sample, 351
Test automation pyramid	test strategy vs., 86–88
multi-layered approach to automation and,	traceability and, 88
290–291	types of tests and, 346
overview of, 276–279	where to start, 345
three little pigs metaphor, 278	Test results
Test behind UI, 282	communicating, 357-358
Test cases	organizing, 322–324
adding complexity, 407	release planning and, 349–350
as documentation, 402	Test skills. See Skills
example-driven development, 379	Test spikes, 381
identifying variations, 410	Test spreadsheets, 353
starting simple, 406	Test strategy
Test coverage (and/or code coverage),	iterations, pre-iteration activities and,
360–364	380–381
Test design patterns, 179–183	test plan vs., 86–88
Build/Operate/Check pattern, 180	Test stubs
data-driven and keyword-driven tests,	definition, 506
182–183	integration with external applications and,
overview of, 179	459
test genesis patterns (Veragen), 179	unit tests and, 127
time-based, activity, and event patterns, 181	Test teams, 506-507. See also Teams
Test doubles	Test tools. See also Toolkits
definition, 506	API-layer functional, 168–170
layered architectures and, 116	exploratory testing, 210–211
Test-driven development. See TDD (test-driven	generating test data with, 212
development)	GUI tests, 170–176
Test environments, 237, 487	home-brewed, 175
Test-First Development	home-grown, 314
definition, 506	IDEs, 124–126
TDD (test-driven development) compared	performance testing, 234–235
with, 113–114	security testing, 225
Test management, 186	unit-level tests, 126–127, 165–168
Test management toolkit (Quadrant 2), 186	web service tests, 170

Test types	tester-developer ratio, 66-67
alpha/beta, 466–467	writing task cards and, 391
exploratory. See Exploratory testing (ET)	Tester's bill of rights, 49–50
functional. See Functional testing	Testing
GUI. See GUI testing	coding and testing simultaneously, 409-410
integration, 229, 459	completing testing tasks, 415–416
load. See Load testing	identifying variations, 410
performance. See Performance and load	managing, 320–322
testing	organizing test results, 322–324
reliability, 230–231, 250–251	organizing tests, 319–322
security, 220, 223–227	planning time for, 455–456
stress. See Load testing	post-development cycles, 467–468
unit. See Unit testing	quadrants. See Quadrants
usability. See Usability testing	release candidates, 458
user acceptance testing. See UAT (user	risk assessment and, 407–409
acceptance testing)	sustainable pace of, 40–41
Test writing strategy. See Strategy, for writing	traditional vs. agile, 12–15
tests	transparency of tests, 321–322
Testability, 183–185	Testing in context
automated vs. manual Quadrant 2 tests, 185	context-driven testing and, 106–108
automation and, 149–150	definition, 502
code design and test design and, 184–185	TestNG GUI test tool, 127
overview of, 183	Tests that never fail, 286
of stories, 393–396	Text matrices, 350–353
Testers	The Grinder, 234
adding value, 12	Themes. See also Release planning
agile testers, 4, 19–20	definition, 507
agile testing mindset, 20–21	prioritizing stories and, 339
automation allowing focus on more	writing task cards and, 392
important work, 260	Thin slices, incremental development and, 338
collaboration with customers, 396–397	Third parties
considering all viewpoints during iteration	compatibility testing and, 230
planning, 386–389	release planning and, 342–344
controlling workload and, 393	software, 163
definition, 507	Tholfsen, Mike, 203
facilitating communication, 429–430	Thomas, Mike, 116, 194
feedback and, 486	Three little pigs metaphor, 278
hiring agile tester, 67–69	Timelines, scope and, 340–341
how to influence testing, 121–122	Toolkit (Quadrant 1)
integration of testers into agile project,	build tools, 126
61–63	IDEs, 124–126
iterations and, 327	overview of, 123
making job easier, 114–115	source code control, 123–124
sizing stories, 333–334	unit test tools, 126–127
ording stories, Job Joa	uiii test toois, 120 -12/

INDEX **531** 

Toolkit (Quadrant 2)	monitoring, 212–213
API-layer functional test tools, 168–170	open source, 172, 314–315
automation tools, 164–165	performance testing, 234–235
building tests incrementally, 178–179	for product owners and business experts, 134
checklists, 156	security testing, 225
flow diagrams, 160–163	simulators, 213
GUI test tools, 170–176	software-based, 163
keep the tests passing, 179	unit-level tests, 126–127, 165–168
mind maps, 156–158	vendor/commercial, 315-316
mock-ups, 160	web service test tool, 170
software-based tools, 163	Tools, automation
spreadsheets, 159	agile-friendly, 316
strategies for writing tests, 177–178	applying one tool at a time, 312–313
test design patterns, 179–183	home-brewed, 175
test management, 186	home-grown, 314
testability and, 183–185	identifying tool requirements, 311–312
tool strategy, 153–155	open source, 314–315
tools for eliciting examples and requirements,	selecting, 294–298
155–156	vendors, 315–316
unit-level test tools, 165–168	Traceability
Web service test tool, 170	DTS and, 82
Toolkit (Quadrant 3)	matrices, 86
emulator tools, 213–214	test planning and, 88
monitoring tools, 212–213	Tracking, test tasks and status, 354-357
simulator tools, 213	Traditional processes, transitioning. See
user acceptance testing, 250	Transitioning traditional processes to agile
Toolkit (Quadrant 4)	Traditional teams, 9–10
baselines, 235–237	Traditional vs. agile testing, 12–15
performance and load testing tools, 234–235	Training
Tools	as deliverable, 469
API-layer functional test tools, 168–170	lack of, 45
automation, 164–165	Transitioning traditional processes to agile, 73-93
data generation, 304–305	defect tracking. See Defect tracking
defect tracking, 83–85	existing process and, 88–92
eliciting examples and requirements,	lean measurements, 74–75
155–156, 159–163	lightweight processes and, 73-74
emulator tools, 213–214	metrics and, 74–79
exploratory testing, 210–211	overview of, 73
generating test data, 212	test planning. See Test planning
GUI test tools, 170–176	
home-brewed, 175	U
home-grown, 314	UAT (user acceptance testing)
IDEs, 124–126	post-development testing cycles, 467–468
load testing, 234–235	product delivery and, 464–466

UAT (user acceptance testing), continued	V
in Quadrant 3, 102	Vaage, Carol, 330
release planning for, 331, 346	Value
Remote Data Monitoring system example,	adding, 31–33
250	delivering to customer, 22–23
in test plan, 351	focusing on, 341–342
tryng out new features and, 102	testers adding, 12
writing at iteration kickoff meeting, 372	Values, agile, 3-4. See also Principles, for agile
UI (user interface). See also GUI (graphical user	testers
interface)	Variations, coding and testing and, 410
automation strategy and, 293	Velocity
modeling and, 399	automation and, 255, 484
Unit test tools, 165–168. See also by individual	burnout rate and, 79
unit tools	database impact on, 228
behavior-driven development tools, 166–168	defects and, 487
list of, 126–127	definition, 507
overview of, 165	maximizing, 370
Unit testing	sustainable pace of testing and, 41
automating, 282	taking time to do it right, 301
BDD (Behavior-driven development), 165–168	technical debt and, 106, 313, 418, 506
definition, 507	Vendors
metrics and, 76	automation tools, 315–316
supporting function of, 5	capture-playback tool, 267
TDD (test-driven development) and, 111	IDEs, 125
technology-facing tests, 120	planning and, 342–344
tools for Quadrant 1 tests, 126–127	source code control tools, 124
Usability testing, 202–204	working with, 142, 349
checking out applications of competitors, 204	Veragen, Pierre, 76, 163, 179, 295, 363, 372,
navigation and, 204	444
overview of, 202	Version control, 123-124, 186. See also
users needs and persona testing, 202–204	Source Code Control
what should not be automated, 285–286	Viewpoints. See also Big picture
Use cases, 398	considering all viewpoints during iteration
User acceptance testing. See UAT (user	planning, 385–389
acceptance testing)	gathering all viewpoints regarding
User documentation, 207–208	requirements, 374–375
User interface (UI). See also GUI (graphical user	Power of Three and, 411
interface)	using multiple viewpoints in eliciting
automation strategy and, 293	requirement, 137–138
modeling and, 399	Visibility, 354–366
User story. See Story	code coverage, 360–364
User story card. See Story card	communicating test results, 357–358
User Stories Applied for Agile Software	defect metrics, 364–366
Development (Cohn), 155	number of passing tests, 358–360

overview of, 354	shared responsibility and, 105-106
release metrics, 358	team building and, 69
tracking test tasks and status, 354-357	team structure and, 59–62
Visual Studio, 125	to test automation, 270
Voris, John, 117	test management and, 322
,, ,	traditional cross-functional team compared
W	with, 64
Waterfall approach, to development	value of team members and, 70
agile development compared with, 12–13	Wiki
ìmini-waterfallî phenomenon, 46–47	as communication tool, 164
successes of, 112	graphical documentation of examples,
test plans and, 346	398–399
Watir (Web Application Testing in Ruby), 163,	mockups, 160, 380
172-174, 320. See also Ruby with Watir	requirements, 402
Web Services Description Language (WSDL),	story checklists and, 156
507	test cases, 372
Web service testing	traceability and, 88
automating, 282	Wilson-Welsh, Patrick, 278
overview of, 207	Wizard of Oz Testing, 138–139
Remote Data Monitoring system example,	Workflow diagrams, 398
247–248	Working Effectively With Legacy Code (Feathers),
tools for, 170–171	117, 288
WebLoad, 234	Workload, 393
Whelan, Declan, 321	Worst-case scenarios, 136, 334
Whiteboards	Writing tests, strategy for. See Strategy, for
example-driven development, 379	writing tests
facilitating communication, 430	WSDL (Web Services Description Language),
modeling, 399	507
planning diagram, 371	
reviewing high-level tests with programmers,	X
400–401	XP (Extreme Programming)
test plan alternatives, 353–354	agile team embracing, 10–11
Whole team approach, 325	courage as core value in, 25
advantages of, 26	xUnit, 126–127
agile vs. traditional development, 15–16	
automation strategy and, 300-301	y
budget limits and, 55	Yakich, Joe, 316
finding enjoyment in work and, 31	
key success factors, 482, 491	Z
pairing testers with programmers, 279	Zero bug tolerance, 79, 418–419