

Java[®] Performance



FREE SAMPLE CHAPTER

SHARE WITH OTHERS



Java[™] Performance



Visit informit.com/thejavaseries for a complete list of available publications.

Publications in **The Java[™] Series** are supported, endorsed, and written by the creators of Java at Sun Microsystems, Inc. This series is the official source for expert instruction in Java and provides the complete set of tools you'll need to build effective, robust, and portable applications and applets. **The Java[™] Series** is an indispensable resource for anyone looking for definitive information on Java technology.

Visit Sun Microsystems Press at **sun.com/books** to view additional titles for developers, programmers, and system administrators working with Java and other Sun technologies.

PEARSON

Java[™] Performance

Charlie Hunt Binu John

✦Addison-Wesley

Upper Saddle River, NJ • Boston • Indianapolis • San Francisco New York • Toronto • Montreal • London • Munich • Paris • Madrid Capetown • Sydney • Tokyo • Singapore • Mexico City Many of the designations used by manufacturers and sellers to distinguish their products are claimed as trademarks. Where those designations appear in this book, and the publisher was aware of a trademark claim, the designations have been printed with initial capital letters or in all capitals.

Oracle and Java are registered trademarks of Oracle and/or its affiliates. Other names may be trademarks of their respective owners.

AMD, Opteron, the AMD logo, and the AMD Opteron logo are trademarks or registered trademarks of Advanced Micro Devices. Intel and Intel Xeon are trademarks or registered trademarks of Intel Corporation. All SPARC trademarks are used under license and are trademarks or registered trademarks of SPARC International, Inc. UNIX is a registered trademark licensed through X/Open Company, Ltd.

The authors and publisher have taken care in the preparation of this book, but make no expressed or implied warranty of any kind and assume no responsibility for errors or omissions. No liability is assumed for incidental or consequential damages in connection with or arising out of the use of the information or programs contained herein.

This document is provided for information purposes only and the contents hereof are subject to change without notice. This document is not warranted to be error-free, nor subject to any other warranties or conditions, whether expressed orally or implied in law, including implied warranties and conditions of merchantability or fitness for a particular purpose. We specifically disclaim any liability with respect to this document and no contractual obligations are formed either directly or indirectly by this document. This document may not be reproduced or transmitted in any form or by any means, electronic or mechanical, for any purpose, without our prior written permission.

The publisher offers excellent discounts on this book when ordered in quantity for bulk purchases or special sales, which may include electronic versions and/or custom covers and content particular to your business, training goals, marketing focus, and branding interests. For more information, please contact

U.S. Corporate and Government Sales (800) 382-3419 corpsales@pearsontechgroup.com

For sales outside the United States, please contact:

International Sales international@pearson.com

Visit us on the Web: informit.com/aw

Library of Congress Cataloging-in-Publication Data

Hunt, Charlie, 1962-Java performance / Charlie Hunt, Binu John.
p. cm.
Includes bibliographical references and index.
ISBN-13: 978-0-13-714252-1
ISBN-10: 0-13-714252-8 (pbk. : alk. paper)
1. Java (Computer program language) 2. Computer programming. I. John, Binu, 1967- II. Title.
QA76.73.J38H845 2012
005.13'3—dc23 2011031889

Copyright © 2012 Oracle America, Inc.

All rights reserved. Printed in the United States of America. This publication is protected by copyright, and permission must be obtained from the publisher prior to any prohibited reproduction, storage in a retrieval system, or transmission in any form or by any means, electronic, mechanical, photocopying, recording, or likewise. To obtain permission to use material from this work, please submit a written request to Pearson Education, Inc., Permissions Department, One Lake Street, Upper Saddle River, New Jersey 07458, or you may fax your request to (201) 236-3290.

ISBN-13: 978-0-13-714252-1 ISBN-10: 0-13-714252-8

Text printed in the United States on recycled paper at Edwards Brothers Malloy in Ann Arbor, Michigan. Third printing, January 2013



To the three B's, Barb, Boyd, and Beau – C.H. To Rita, Rachael, and Kevin – B.J. This page intentionally left blank

Contents

Foreword by	y James Gosling	xi
Foreword by	y Steve Wilson	xiii
Preface		xv
Acknowledg	yments	xix
About the A	uthors	xxi
Chapter 1	Strategies, Approaches, and Methodologies	1
	Forces at Play	2
	Two Approaches, Top Down and Bottom Up	5
	Choosing the Right Platform and Evaluating a System	8
	Bibliography	11
Chapter 2	Operating System Performance Monitoring	13
	Definitions	14
	CPU Utilization	14
	CPU Scheduler Run Queue	28
	Memory Utilization	32
	Network I/O Utilization	41
	Disk I/O Utilization	46

	Additional Command Line Tools	49
	Monitoring CPU Utilization on SPARC T-Series Systems	50
	Bibliography	53
Chapter 3	JVM Overview	55
	HotSpot VM High Level Architecture	56
	HotSpot VM Runtime	58
	HotSpot VM Garbage Collectors	80
	HotSpot VM JIT Compilers	92
	HotSpot VM Adaptive Tuning	100
	References	106
Chapter 4	JVM Performance Monitoring	107
	Definitions	108
	Garbage Collection	108
	JIT Compiler	146
	Class Loading	147
	Java Application Monitoring	150
	Bibliography	153
Chapter 5	Java Application Profiling	155
	Terminology	157
	Oracle Solaris Studio Performance Analyzer	159
	NetBeans Profiler	189
	References	209
Chapter 6	Java Application Profiling Tips and Tricks	211
	Performance Opportunities	211
	System or Kernel CPU Usage	212
	Lock Contention	222
	Volatile Usage	234
	Data Structure Resizing	235
	Increasing Parallelism	243
	High CPU Utilization	246
	Other Useful Analyzer Tips	247
	Bibliography	249

Chapter 7	Tuning the JVM, Step by Step	251
	Methodology	252
	Application Systemic Requirements	255
	Rank Systemic Requirements	257
	Choose JVM Deployment Model	258
	Choose JVM Runtime	259
	GC Tuning Fundamentals	262
	Determine Memory Footprint	268
	Tune Latency/Responsiveness	278
	Tune Application Throughput	307
	Edge Cases	316
	Additional Performance Command Line Options	316
	Bibliography	321
Chapter 8	Benchmarking Java Applications	323
	Challenges with Benchmarks	324
	Design of Experiments	347
	Use of Statistical Methods	348
	Reference	355
	Bibliography	355
Chapter 9	Benchmarking Multitiered Applications	357
	Benchmarking Challenges	357
	Enterprise Benchmark Considerations	360
	Application Server Monitoring	382
	Profiling Enterprise Applications	399
	Bibliography	401
Chapter 10	Web Application Performance	403
	Benchmarking Web Applications	404
	Web Container Components	405
	Web Container Monitoring and Performance Tunings	408
	Best Practices	427
	Bibliography	450
Chapter 11	Web Services Performance	453
	XML Performance	454

	Validation	460
	Resolving External Entities	462
	Partial Processing of XML Documents	465
	Selecting the Right API	468
	JAX-WS Reference Implementation Stack	471
	Web Services Benchmarking	473
	Factors That Affect Web Service Performance	477
	Performance Best Practices	486
	Bibliography	503
Chapter 12	Java Persistence and Enterprise Java Beans Performance	505
	EJB Programming Model	506
	The Java Persistence API and Its Reference Implementation	507
	Monitoring and Tuning the EJB Container	511
	Transaction Isolation Level	521
	Best Practices in Enterprise Java Beans	522
	Best Practices in Java Persistence	540
	Bibliography	551
Appendix A	HotSpot VM Command Line Options of Interest	553
Appendix B	Profiling Tips and Tricks Example Source Code	573
	Lock Contention First Implementation	573
	Lock Contention Second Implementation	583
	Lock Contention Third Implementation	593
	Lock Contention Fourth Implementation	603
	Lock Contention Fifth Implementation	613
	First Resizing Variant	624
	Second Resizing Variant	636
	Increasing Parallelism Single-Threaded Implementation	647
	Increasing Parallelism Multithreaded Implementation	657
Index		669

Foreword

Tuning a Java application can be challenging in today's large-scale mission-critical world. There are issues to be aware of in everything from the structure of your algorithms, to their memory allocation patterns, to the way they do disk and file I/O. Almost always, the hardest part is figuring out where the issues are. Even (perhaps especially) seasoned practitioners find that their intuitions are wrong. Performance-killing gremlins hide in the most unlikely places.

As Wikipedia says, "Science (from Latin: *scientia* meaning 'knowledge') is a systematic enterprise that builds and organizes knowledge in the form of testable explanations and predictions about the world." Performance tuning must be approached as an experimental science: To do it properly, you have to construct experiments, perform them, and from the result construct hypotheses.

Fortunately, the Java universe is awash in performance monitoring tools. From standalone applications to profilers built into development environments to tools provided by the operating system. They all need to be applied in a cohesive way to tease out the truth from a sea of noise.

This book is *the* definitive masterclass in performance tuning Java applications. It readably covers a wide variety of tools to monitor and measure performance on a variety of hardware architectures and operating systems. And it covers how to construct experiments, interpret their results, and act on them. If you love all the gory details, this is the book for you.

-James Gosling

This page intentionally left blank

Foreword

Today, Java is used at the heart of the world's largest and most critical computing systems. However, when I joined the Java team in 1997 the platform was young and just gaining popularity. People loved the simplicity of the language, the portability of bytecodes, and the safety of garbage collection (versus traditional malloc/free memory management of other systems). However, there was a trade-off for these great features. Java was slow, and this limited the kinds of environments where you could use it.

Over the next few years, we set about trying to fix this. We believed that just because Java applications were portable and safe they didn't have to be slow. There were two major areas where we focused our attention. The first was to simply make the Java platform faster. Great strides were made in the core VM with advanced Just In Time compilation techniques, parallel garbage collection, and advanced lock management. At the same time the class libraries were tweaked and tuned to make them more efficient. All this led to substantial improvements in the ability to use Java for larger, more critical systems.

The second area of focus for us was to teach people how to write fast software in Java. It turned out that although the syntax of the language looked similar to C, the techniques you needed to write efficient programs were quite different. To that end, Jeff Kessleman and I wrote one of the first books on Java performance, which was published back in 2000. Since then, many books have covered this topic, and experienced developers have learned to avoid some of the most common pitfalls that used to befall Java developers.

After the platform began to get faster, and developers learned some of the tricks of writing faster applications, Java transformed into the enterprise-grade software powerhouse it is today. It began to be used for the largest, most important systems anywhere. However, as this started to happen, people began to realize one part was still missing. This missing piece was *observability*. When these systems get larger and larger, how do you know if you're getting all the performance you can get?

In the early days of Java we had primitive profiling tools. While these were useful, they had a huge impact on the runtime performance of the code. Now, modern JVMs come with built-in observability tools that allow you to understand key elements of your system's performance with almost no performance penalty. This means these tools can be left enabled all the time, and you can check on aspects of your application while it's running. This again changes the way people can approach performance.

The authors of $Java^{TM}$ Performance bring all these concepts together and update them to account for all the work that's happened in the last decade since Jeff and I published our book. This book you are now reading is the most ambitious book on the topic of Java performance that has ever been written. Inside are a great many techniques for improving the performance of your Java applications. You'll also come to understand the state of the art in JVM technology from the inside out. Curious about how the latest GC algorithms work? It's in here! You'll also learn how to use the latest and greatest observability tools, including those built into the JDK and other important tools bundled into popular operating systems.

It's exciting to see how all these recent advancements continue to push the platform forward, and I can't wait to see what comes next.

—Steve Wilson

VP Engineering, Oracle Corporation Founding member of the Java Performance team Coauthor of Java[™] Platform Performance: Strategies and Tactics

Preface

Welcome to the definitive reference on Java performance tuning!

This book offers Java performance tuning advice for both Java SE and Java EE applications. More specifically, it offers advice in each of the following areas: performance monitoring, profiling, tuning the Java HotSpot VM (referred to as HotSpot VM hereafter), writing effective benchmarks, and Java EE application performance tuning. Although several Java performance books have been written over the years, few have packed the breadth of information found in this book. For example, the topics covered in this book include items such as an introduction into the inner workings of a modern Java Virtual Machine, garbage collection tuning, tuning Java EE applications, and writing effective benchmarks.

This book can be read from cover to cover to gain an in-depth understanding of many Java performance topics. It can also be used as a task reference where you can pick up the text, go to a specific chapter on a given topic of interest, and find answers.

Readers who are fairly new, or consider themselves a novice in the area of Java performance tuning, will likely benefit the most by reading the first four chapters and then proceeding to the topics or chapters that best address the particular Java performance tuning task they are undertaking. More experienced readers, those who have a fundamental understanding of performance tuning approaches and a basic understanding of the internals of the HotSpot VM along with an understanding of the tools to use for monitoring operating system performance and monitoring JVM performance, will find jumping to the chapters that focus on the performance tuning task at hand to be most useful. However, even those with advanced Java performance skills may find the information in the first four chapters useful.

Reading this book cover to cover is not intended to provide an exact formula to follow, or to provide the full and complete knowledge to turn you into an experienced Java performance tuning expert. Some Java performance issues will require specialized expertise to resolve. Much of performance tuning is an art. The more you work on Java performance issues, the better versed you become. Java performance tuning also continues to evolve. For example, the most common Java performance issues observed five years ago were different from the ones observed today. Modern JVMs continue to evolve by integrating more sophisticated optimizations, runtimes, and garbage collectors. So too do underlying hardware platforms and operating systems evolve. This book provides up-to-date information as of the time of its writing. Reading and understanding the material presented in this book should greatly enhance your Java performance skills. It may also allow you to build a foundation of fundamentals needed to become fluent in the art of Java performance tuning. And once you have a solid foundation of the fundamentals you will be able to evolve your performance tuning skills as hardware platforms, operating systems, and JVMs evolve.

Here's what you can expect to find in each chapter.

Chapter 1, "Strategies, Approaches, and Methodologies," presents various different approaches, strategies, and methodologies often used in Java performance tuning efforts. It also proposes a proactive approach to meeting performance and scalability goals for a software application under development through an enhancement to the traditional software development process.

Chapter 2, "Operating System Performance Monitoring," discusses performance monitoring at the operating system level. It presents which operating system statistics are of interest to monitor along with the tools to use to monitor those statistics. The operating systems of Windows, Linux, and Oracle Solaris are covered in this chapter. The performance statistics to monitor on other Unix-based systems, such as Mac OS X, use similar commands, if not the same commands as Linux or Oracle Solaris.

Chapter 3, "JVM Overview," provides a high level overview of the HotSpot VM. It provides some of the fundamental concepts of the architecture and workings of a modern Java Virtual Machine. It establishes a foundation for many of the chapters that follow in the book. Not all the information presented in this chapter is required to resolve every Java performance tuning task. Nor is it exhaustive in providing all the necessary background to solve any Java performance issue. However, it does provide sufficient background to address a large majority of Java performance issues that may require some of the concepts of the internal workings and capabilities of a modern Java Virtual Machine. The information in this chapter is applicable to understanding how to tune the HotSpot VM along with understanding the subject matter of Chapter 7 and how to write effective benchmarks, the topics covered in Chapters 8 and 9.

Chapter 4, "JVM Performance Monitoring," as the title suggests, covers JVM performance monitoring. It presents which JVM statistics are of interest to monitor

xvii

along with showing tools that can be used to monitor those statistics. It concludes with suggesting tools that can be extended to integrate both JVM level monitoring statistics along with Java application statistics of interest within the same monitoring tool.

Chapter 5, "Java Application Profiling," and Chapter 6, "Java Application Profiling Tips and Tricks," cover profiling. These two chapters can be seen as complementary material to Chapter 2 and Chapter 4, which cover performance monitoring. Performance monitoring is typically used to identify whether a performance issue exists, or provides clues as to where the performance issue exists, that is, in the operating system, JVM, Java application, and so on. Once a performance issue is identified and further isolated with performance monitoring, a profiling activity usually follows. Chapter 5 presents the basics of Java method profiling and Java heap (memory) profiling. This profiling chapter presents free tools for illustrating the concepts behind these types of profiling. The tools shown in this chapter are not intended to suggest they are the only tools that can be used for profiling. Many profiling tools are available both commercially and for free that offer similar capabilities, and some tools offer capabilities beyond what's covered in Chapter 5. Chapter 6 offers several tips and tricks to resolving some of the more commonly observed patterns in profiles that tend to be indicative of particular types of performance problems. The tips and tricks identified in this chapter are not necessarily an exhaustive list but are ones that have been observed frequently by the authors over the course of years of Java performance tuning activities. The source code in many of the examples illustrated in this chapter can be found in Appendix B.

Chapter 7, "Tuning the JVM, Step by Step," covers tuning the HotSpot VM. The topics of tuning the HotSpot VM for startup, memory footprint, response time/latency, and throughput are covered in the chapter. Chapter 7 presents a step-by-step approach to tuning the HotSpot VM covering choices such as which JIT compiler to use, which garbage collector to use, and how to size Java heaps, and also provides an indication when the Java application itself may require some rework to meet the performance goals set forth by application stakeholders. Most readers will likely find Chapter 7 to be the most useful and most referenced chapter in this book.

Chapter 8, "Benchmarking Java Applications," and Chapter 9, "Benchmarking Multi-tiered Applications," present information on how to write effective benchmarks. Often benchmarks are used to help qualify the performance of a Java application by implementing a smaller subset of a larger application's functionality. These two chapters also discuss the art of creating effective Java benchmarks. Chapter 8 covers the more general topics associated with writing effective benchmarks such as exploring some of the optimizations performed by a modern JVM. Chapter 8 also includes information on how to incorporate the use of statistical methods to gain confidence in your benchmarking experiments. Chapter 9 focuses more specifically on writing effective Java EE benchmarks.

For readers who have a specific interest in tuning Java EE applications, Chapter 10, "Web Application Performance," Chapter 11, "Web Services Performance," and Chapter 12, "Java Persistence and Enterprise Java Beans Performance," focus specifically on the areas of Web applications, Web services, persistence, and Enterprise Java Bean performance, respectively. These three chapters present in-depth coverage of the performance issues often observed in Java EE applications and provide suggested advice and/or solutions to common Java EE performance issues.

This book also includes two appendixes. Appendix A, "HotSpot VM Command Line Options of Interest," lists HotSpot VM command line options that are referenced in the book and additional ones that may be of interest when tuning the HotSpot VM. For each command line option, a description of what the command line option does is given along with suggestions on when it is applicable to use them. Appendix B, "Profiling Tips and Tricks Example Source Code," contains the source code used in Chapter 6's examples for reducing lock contention, resizing Java collections, and increasing parallelism.

Acknowledgments

Charlie Hunt

Without the help of so many people this book would not have been possible. First I have to thank my coauthor, Binu John, for his many contributions to this book. Binu wrote all the Java EE material in this book. He is a talented Java performance engineer and a great friend. I also want to thank Greg Doech, our editor, for his patience. It took almost three years to go from a first draft of the book's chapter outline until we handed over a manuscript. Thank you to Paul Hohensee and Dave Keenan for their insight, encouragement, support, and thorough reviews. To Tony Printezis and Tom Rodriguez, thanks for your contributions on the details of the inner workings of the Java HotSpot VM garbage collectors and JIT compilers. And thanks to all the engineers on the Java HotSpot VM runtime team for having detailed documentation on how various pieces of the HotSpot VM fit together. To both James Gosling and Steve Wilson, thanks for making time to write a foreword. Thanks to Peter Kessler for his thorough review of Chapter 7, "Tuning the JVM, Step by Step." Thanks to others who contributed to the quality of this book through their insight and reviews: Darryl Gove, Marty Itzkowitz, Geertjan Wielenga, Monica Beckwith, Alejandro Murillo, Jon Masamitsu, Y. Srinivas Ramkakrishna (aka Ramki), Chuck Rasbold, Kirk Pepperdine, Peter Gratzer, Jeanfrancois Arcand, Joe Bologna, Anders Åstrand, Henrik Löf, and Staffan Friberg. Thanks to Paul Ciciora for stating the obvious, "losing the race" (when the CMS garbage collector can't free enough space to keep up with the young generation promotion rate). Also, thanks to Kirill Soshalskiy, Jerry Driscoll, both of whom I have worked under during the time of writing this book, and to John Pampuch (Director of VM Technologies at Oracle) for their support. A very special thanks to my wife, Barb, and sons, Beau and Boyd, for putting up with a grumpy writer, especially during those times of "writer's cramp."

Binu John

This book has been possible only because of the vision, determination, and perseverance of my coauthor. Charlie Hunt. Not only did he write the sections relating to Java SE but also completed all the additional work necessary to get it ready for publication. I really enjoyed working with him and learned a great deal along the way. Thank you, Charlie. A special thanks goes to Rahul Biswas for providing content relating to EJB and Java persistence and also for his willingness to review multiple drafts and provide valuable feedback. I would like to thank several people who helped improve the quality of the content. Thank you to Scott Oaks and Kim Lichong for their encouragement and valuable insights into various aspects of Java EE performance; Bharath Mundlapudi, Jitendra Kotamraju, and Rama Pulavarthi for their in-depth knowledge of XML and Web services; Mitesh Meswani, Marina Vatkina, and Mahesh Kannan for their help with EJB and Java persistence; and Jeanfrancois Arcand for his explanations, blogs, and comments relating to Web container. I was fortunate to work for managers who were supportive of this work. Thanks to Madhu Konda, Senior Manager during my days at Sun Microsystems; Sef Kloninger, VP of Engineering, Infrastructure, and Operations; and Sridatta Viswanath, Senior VP of Engineering and Operations at Ning, Inc. A special thank you to my children, Rachael and Kevin, and my wonderful wife, Rita, for their support and encouragement during this process.

About the Authors

Charlie Hunt is the JVM Performance Lead Engineer at Oracle. He is responsible for improving the performance of the HotSpot Java Virtual Machine and Java SE class libraries. He has also been involved in improving the performance of both GlassFish Server Open Source Edition and Oracle WebLogic application servers. He wrote his first Java program in 1998 and joined Sun Microsystems, Inc., in 1999 as a Senior Java Architect. He has been working on improving the performance of Java and Java applications ever since. He is a regular speaker on the subject of Java performance at many worldwide conferences including the JavaOne Conference. Charlie holds a Master of Science in Computer Science from the Illinois Institute of Technology and a Bachelor of Science in Computer Science from Iowa State University.

Binu John is a Senior Performance Engineer at Ning, Inc., the world's largest platform for creating social web sites. In his current role, he is focused on improving the performance and scalability of the Ning platform to support millions of page views per month. Before joining Ning, Binu spent more than a decade working on Java performance at Sun Microsystems, Inc. As a member of the Enterprise Java Performance team, he worked on several open source projects including the GlassFish Server Open Source Edition application server, the Open Source Enterprise Service Bus (Open ESB), and Open MQ JMS product. He has been an active contributor in the development of the various industry standard benchmarks such as SPECjms2007 and SPECjEnterprise2010, has published several performance white papers and has previously contributed to the XML/Test and WSTest benchmark projects at java.net. Binu holds Master of Science degrees in Biomedical Engineering and Computer Science from The University of Iowa. This page intentionally left blank

Java Application Profiling Tips and Tricks

Chapter 5, "Java Application Profiling," presented the basic concepts of using a modern Java profiler such as the Oracle Solaris Studio Performance Analyzer and Net-Beans Profiler. It did not, however, show any specific tips and tricks in using the tools to identify performance issues and approaches of how to resolve them. This is the purpose of this chapter. Its intention is to show how to use the tools to identify performance issues and take corrective actions to resolve them. This chapter looks at several of the more common types of performance issues the authors have observed through many years of working as Java performance engineers.

Performance Opportunities

Most Java performance opportunities fall into one or more of the following categories:

• Using a more efficient algorithm. The largest gains in the performance of an application come from the use of a more efficient algorithm. The use of a more efficient algorithm allows an application to execute with fewer CPU instructions, also known as a shorter path length. An application that executes with a shorter path length generally executes faster. Many different changes can lead to a shorter path length. At the highest level of the application, using a different data structure or modifying its implementation can lead to a shorter path length. Many applications that suffer application performance issues often use inappropriate data structures. There is no substitute for choosing the proper data structure and algorithm. As profiles are analyzed, take notice of the data structures and the algorithms used. Optimal performance can be realized when the best data structures and algorithms are utilized.

- **Reduce lock contention.** Contending for access to a shared resource inhibits an application's capability to scale to a large number of software threads and across a large number of CPUs. Changes to an application that allow for less frequent lock contention and less duration of locking allow an application to scale better.
- Generate more efficient code for a given algorithm. Clocks per CPU instruction, usually referred to as CPI, for an application is a ratio of the number of CPU clock ticks used per CPU instruction. CPI is a measure of the efficiency of generated code that is produced by a compiler. A change in the application, JVM, or operating system that reduces the CPI for an application will realize an improvement in its performance since it takes advantage of better and more optimized generated code.

There is a subtle difference between path length, which is closely tied to the algorithm choice, and cycles per instruction, CPI, which is the notion of generating more efficient code. In the former, the objective is to produce the shortest sequence of CPU instructions based on the algorithm choice. The latter's objective is to reduce the number of CPU clocks consumed per CPU instruction, that is, produce the most efficient code from a compiler. To illustrate with an example, suppose a CPU instruction results in a CPU cache miss, such as a load instruction. It may take several hundred CPU clock cycles for that load instruction to complete as a result of the CPU cache miss having to fetch data from memory rather than finding it in a CPU cache. However, if a prefetch instruction was inserted upstream in the sequence of instructions generated by a compiler to prefetch from memory the data being loaded by the load instruction, it is likely the number of clock cycles required to load the data will be less with the additional prefetch instruction since the prefetch can be done in parallel with other CPU instructions ahead of the load instruction. When the load instruction occurs, it can then find the data to be loaded in a CPU cache. However, the path length, the number of CPU instructions executed is longer as a result of the additional prefetch instruction. Therefore, it is possible to increase path length, yet make better use of available CPU cycles.

The following sections present several strategies to consider when analyzing a profile and looking for optimization opportunities. Generally, optimization opportunities for most applications fall into one of the general categories just described.

System or Kernel CPU Usage

Chapter 2, "Operating System Performance Monitoring," suggests one of the statistics to monitor is system or kernel CPU utilization. If CPU clock cycles are spent executing operating system or kernel code, those are CPU clock cycles that cannot be used to execute your application. Hence, a strategy to improve the performance of an application is to reduce the amount of time it spends consuming system or kernel CPU clock cycles. However, this strategy is not applicable in applications that spend little time executing system or kernel code. Monitoring the operating system for system or kernel CPU utilization provides the data as to whether it makes sense to employ this strategy.

The Oracle Solaris Performance Analyzer collects system or kernel CPU statistics as part of an application profile. This is done by selecting the View > Set Data Presentation menu in Performance Analyzer, choosing the Metrics tab, and setting the options to present system CPU utilization statistics, both inclusive or exclusive. Recall that inclusive metrics include not only the time spent in a given method, but also the time spent in methods it calls. In contrast, exclusive metrics report only the amount of time spent in a given method.

Tip

It can be useful to include both inclusive and exclusive metrics when first analyzing a profile. Looking at the inclusive metrics provides a sense of the path the application executes. Looking at the general path an application takes you may identify an opportunity for an alternative algorithm or approach that may offer better performance.

Figure 6-1 shows the Performance Analyzer's Set Data Presentation form with options selected to present both inclusive and exclusive System CPU metrics. Also notice the options selected report both the raw time value and the percentage of System CPU time.

🖸 🔄 Set I	Data P	Presen	tatior	1	
Timeline Search Path Metrics Sort		maps e/Disa	Tabs ssemb	<u> </u>	Formats
User CPU Wall Total Thread System CPU Wait CPU User Loc <u>k</u> Te <u>x</u> t Page Fault Data Page Fault Other Wait Size <u>P</u> C Address		Exclusi Value	ive % 		Inclusive Value %
Apply to all metrics					
ОК А	pply	<u>S</u> av	/e	<u>C</u> lose	<u>H</u> elp

Figure 6-1 Set system CPU data presentation

Functions	Callers	-Callees	Call Tree	Source Disassembly Timeline Experiments
帛 Sys.	CPU	盡 Sys.	CPU	Name
∇ (sec.)	(%)	(sec.)	(%)	
51.636	100.00	51.636	100.00	<total></total>
33.573	65.02	45.182	87.50	java.io.FileOutputStream.write(int)
11.648	22.56	11.648	22.56	write
2.742	5.31	2.742	5.31	<jvm-system></jvm-system>
2.172	4.21	2.172	4.21	java.io.FileInputStream.read()

Figure 6-2 Exclusive system CPU

After clicking on the OK button, the Performance Analyzer displays the profile's System CPU inclusive and exclusive metrics in descending order. The arrow in the metric column header indicates how the data is presented and sorted. In Figure 6-2, the System CPU data is ordered by the exclusive metric (notice the arrow in the exclusive metric header and the icon indicating an exclusive metric).

Figure 6-2 shows a profile from an application that exhibits high system or kernel CPU utilization. You can see this application consumed about 33.5 seconds of System CPU in the java.io.FileOutputStream.write(int) method and about 11.6 seconds in a method called __write(), or about 65% and 22.5%, respectively. You can also get a sense of how significant the improvement can be realized by reducing the System CPU utilization of this application. The ideal situation for an application is to have 0% System CPU utilization. But for some applications that goal is difficult to achieve, especially if there is I/O involved, since I/O operations require a system call. In applications that require I/O, the goal is to reduce the frequency of making a system call. One approach to reduce the call frequency of an I/O system call is buffer the data so that larger chunks of data are read or written during I/O operations.

In the example shown in Figure 6-2, you can see the file write (output) operations are consuming a large amount of time as illustrated by the java. io.FileOutputStream.write(int) and __write() entries. To identify whether the write operations are buffered, you can use the Callers-Callees tab to walk up the call stack to see what methods are calling the FileOutputStream.write(int) method and the __write method. You walk up the call stack by selecting one of the callees from the upper panel and clicking the Set Center button. Figure 6-3 shows the Callers-Callees of the FileOutputStream.write(int) method.

The callers of FileOutputStream.write(int) are ExtOutputStream. write(int) and OutImpl.outc(int). 85.18% of the System CPU attributed to FileOutputStream.write(int) comes from its use in ExtOutputStream. write(int) and 14.82% of it from OutImpl.outc(int). A look at the implementation of ExtOutputStream.write(int) shows:

F	unctions	Callers-(Callees Call Tree Source Disassembly Timeline Experiments
	₿暑 Sys	. CPU	Name
	∇ (sec.)	(%)	
	38.487	85.18	<pre>spec.benchmarks.xml.transform.ExtOutputStream.write(int)</pre>
ŶΞ	6.695	14.82	org.w3c.tidy.OutImpl.outc(int)
	0.	0.	<total></total>
			Add <u>R</u> emove Set <u>H</u> ead <u>Set Center</u> Set Tail
	33.573	74.31	java.io.FileOutputStream.write(int)
	11.608	25.69	Java_java_io_FileOutputStream_write

Figure 6-3 FileOutputStream.write(int) callers and callees

```
public void write(int b) throws IOException {
    super.write(b);
    writer.write((byte)b);
}
```

A look at the implementation of super.write(b) shows it is not a call to FileOutputStream.write(int):

```
public void write(int b) throws IOException {
    crc = crc * 33 + b;
}
```

But the writer field in ExtOutputStream is declared as a FileOutputStream:

private FileOutputStream writer;

And it is initialized without any type of buffering:

writer = new FileOutputStream(currentFileName);

currentFileName is a field declared as a String:

private String currentFileName;

Hence, an optimization to be applied here is to buffer the data being written to FileOutputStream in ExtOutputStream using a BufferedOutputStream. This is done rather quickly and easily by chaining or wrapping the FileOutputStream in a BufferedOutputStream in an ExtOutputStream. Here is a quick listing of the changes required:

// Change FileOutputStream writer to a BufferedOutputStream
// private FileOutputStream writer;
private BufferedOutputStream writer:

Then chain a BufferedOutputStream and FileOutputStream at initialization time:

Writing to the BufferedOutputStream, instead of the FileOutputStream, in ExtOutputStream.write(int b) does not require any update since BufferOutputStream has a write() method that buffers bytes written to it. This ExtOutput-Stream.write(int b) method is shown here:

```
public void write(int b) throws IOException {
    super.write(b);
    // No update required here,
    // automatically uses BufferedOutputStream.write()
    writer.write((byte)b);
}
```

The other uses of the writer field must be inspected to ensure the use of BufferedOutputStreamoperates as expected. In ExtStreamOutput, there are two additional uses of the writer field, one in a method called reset() and another in checkResult(). These two methods are as follows:

```
public void reset() {
    super.reset();
    try {
        if (diffOutputStream != null) {
            diffOutputStream.flush();
            diffOutputStream.close();
            diffOutputStream = null;
        }
        if (writer != null) {
            writer.close();
        }
    }
    catch (IOException e) {
        e.printStackTrace();
    }
}
```

```
}
}
public void checkResult(int loopNumber) {
    try {
        writer.flush();
        writer.close();
    } catch (IOException e) {
        e.printStackTrace();
    }
    check(validiationProperties.getProperty(propertyName));
    outProperties.put(propertyName, "" + getCRC());
    reset();
}
```

The uses of writer as a BufferedOutputStream works as expected. It should be noted that the API specification for BufferedOutputStream.close() indicates it calls the BufferedOutputStream.flush() method and then calls the close() method of its underlying output stream, in this case the FileOutputStream.close() method. As a result, the FileOutputStream is not required to be explicitly closed, nor is the flush() method in ExtOutputStream.checkResult(int) required. A couple of additional enhancements worth consideration are

- 1. A BufferedOutputStream can also be allocated with an optional buffered size. The default buffer size, as of Java 6, is 8192. If the application you are profiling is writing a large number of bytes, you might consider specifying an explicit size larger than 8192. If you specify an explicit size, consider a size that is a multiple of the operating systems page size since operating systems efficiently fetch memory that are multiples of the operating system page size. On Oracle Solaris, the pagesize command with no arguments reports the default page size. On Linux, the default page size can be obtained using the getconf PAGESIZE command. Windows on x86 and x64 platforms default to a 4K (4096) page size.
- 2. Change the ExtOutputStream.writer field from an explicit BufferedOutputStream type to an OutputStream type, that is, OutputStream writer = new BufferedOutputStream(), instead of BufferedOutputStream writer = new BufferedOutputStream(). This allows for additional flexibility in type of OutputStream, for example, ByteArrayOutputStream, DataOutputStream, FilterOutputStream, FileOutputStream, or BufferedOutputStream.

Looking back at Figure 6-3, a second method calls FileOutputStream. write(int) called org.w3c.tidy.OutImpl.outc(int), which is a method from a third-party library used in the profiled application. To reduce the amount of system CPU utilization used in a third-party supplied method, the best approach is to file a bug or enhancement request with the third-party library provider and include the information from the profile. If the source is accessible via an open source license and has acceptable license terms, you may consider further investigating and including additional information in the bug or enhancement request report.

After applying the changes identified in ExtOutputStream, using the BufferedOutputStream and its default constructor (not including the two additional enhancements just mentioned), and collecting a profile, the amount of system CPU utilization drops substantially. Comparing the profiles in Figure 6-4 to those in Figure 6-2, you can see the amount of inclusive system CPU time spent in java.io.FileOutputStream has dropped from 45.182 seconds to 6.655 seconds (exclusive system CPU time is the second column).

Executing this application workload outside the profiler in a performance testing environment prior to making the modifications reports it took this application 427 seconds to run to completion. In constrast, the modified version of the application workload that uses the BufferOutputStream in the same performance testing environment reports it runs to completion in 383 seconds. In other words, this application realized about a 10% improvement in its run to completion execution.

In addition, looking at the Callers-Callees tab for java.io.FileOutputStream. write(int), only the call to org.w3c.tidy.OutImpl.outc(int) remains as a significant consumer of the FileOutputStream.write(int) method. The Callers-Callees of FileOutputStream.write(int) are shown in Figure 6-5.

Functions	Callers	-Callees	Call Tree	Source Disassembly Timeline Experiments
帛 Sys. CPU		墨 Sys. CPU		Name
∇ (sec.)	(%)	(sec.)	(%)	
13.479	100.00	13.479	100.00	<total></total>
6.655	49.37	6.655	49.37	java.io.FileOutputStream.write(int)
3.052	22.64	3.052	22.64	<jvm-system></jvm-system>
2.412	17.89	2.412	17.89	java.io.FileInputStream.read()
0.240	1.78	0.260	1.93	java.io.FileOutputStream.writeBytes(byte[], int, int)
0.060	0.45	0.060	0.45	write

Figure 6-4 Reduced system CPU utilization

	Functions	Callers-Callees Call Tree Source Disassembly Timeline Experiments
	章 Sys. CPU ▽ (sec.)	Name
Ĵ	6.655	org.w3c.tidy.OutImpl.outc(int)
		Add <u>R</u> emove Set <u>H</u> ead Set <u>Center</u> Set Tail
	6.655	java.io.FileOutputStream.write(int)

Figure 6-5 Callers-Callees after changes

Comparing the Callers-Callees in Figure 6-5, after the changes to ExtStream Output, with the Callers-Callees in Figure 6-3, prior to the changes, you can see the amount of attributable time spent in org.w3c.tidy.OutImpl.outc(int) stays close to the same. This should not be a surprise since the changes made to ExtStreamOutput now use BufferedOutputStream. But recall that the BufferedOutputStream invokes a FileOutputStream method when any of the underlying buffer in the BufferedOutputStream becomes full, the BufferedOutputStream.flush() method is called, or when the Buffered-OutputSteam.close() method is called. If you look back at Figure 6-4 you see a FileOutputStream.writeBytes(byte[],int,int) method. This is the method that the BufferedOutputStream calls from ExtStreamOutput. Figure 6-6 shows the Callers-Callees tab for the FileOutputStream. writeBytes(byte[],int,int).

Selecting java.io.FileOutputStream.write(byte[],int,int) method from the upper Callee panel and clicking the Set Center button illustrates that BufferedOutputStream.flushBuffer() is its callee; see Figure 6-7.

F	unctions	Callers-Callees Call Tree Source Disassembly Timeline Experiments
	貸置 Sys. CPU ▽ (sec.)	Name
18	0.220	java.io.FileOutputStream.write(byte])
	0.040	java.io.FileOutputStream.write(byte], int, int)
		Add Remove Set Head Set Center Set Tail
	0.240	java.io.FileOutputStream.writeBytes(byte[], int, int)
	0.020	Java_java_io_FileOutputStream_writeBytes

Figure 6-6 Callers-Callees of FileOutputStream.writeBytes(byte[],int,int)

F	unctions	Callers-Callees Call Tree Source Disassembly Timeline Experiments
	貸置 Sys. CPU ▽ (sec.)	Name
	0.020	java.io.PrintStream.write(byte[], int, int)
ĺ^§	0.010	java.io.BufferedOutputStream.flushBuffer()
	0.010	sun.nio.cs.StreamEncoder.writeBytes()
		Add <u>R</u> emove Set <u>H</u> ead <u>Set Center</u> Set Tail
	0.	java.io.FileOutputStream.write(byte[], int, int)
	0.040	java.io.FileOutputStream.writeBytes(byte[, int, int)

Figure 6-7 Callers-Callees of FileOutputStream.writeBytes(byte[], int, int)

F	unctions	Callers-Callees Call Tree Source Disassembly Timeline Experiments
	貸置 Sys. CPU ▽ (sec.)	Name
1g	0.010	java.io.BufferedOutputStream.write(int)
		Add <u>Remove</u> Set <u>H</u> ead <u>Set <u>C</u>enter</u> Set <u>Tail</u>
	0.	java.io.BufferedOutputStream.flushBuffer()
	0.010	java.io.FileOutputStream.write(byte[, int, int)

Figure 6-8 Callers-Callees of BufferedOutputStream.flushBuffer()

Functions		Callers-Callees Call Tree Source Disassembly Timeline Experiments
	健 Sys. CPU ▽ (sec.)	Name
1E	0.010	<pre>spec.benchmarks.xml.transform.ExtOutputStream.write(int)</pre>
		Add Remove Set Head Set Center Set Tail
	0.	java.io.BufferedOutputStream.write(int)
		iava.io.RufferedOutputStream.flushRuffer()
	0.010	java.io.BufferedOutputStream.flushBuffer()

Figure 6-9 Callers-Callees of BufferedOutputStream.write(int)

Selecting the BufferedOutputStream.flushBuffer() method in the upper Callee panel and clicking the Set Center button shows the callee of java. io.BufferedOutputStream.flushBuffer() is BufferedOutputStream.write(int).The Callers-Callees of BufferedOutputStream.flushBuffer() are shown in Figure 6-8.

Selecting the BufferedOutputStream.write(int) method in the upper Callee panel and clicking the Set Center button shows the callee of java. io.BufferedOutputStream.write(int) is ExtOutputStream.write(int), the method that has been modified. The Callers-Callees of BufferedOutput-Stream.write(int) are shown in Figure 6-9.

As mentioned earlier, the next step in reducing System CPU utilization for this application requires a modification to a third-party library, a library that holds the implementation of org.w3c.tidy.OutImpl.outc(int). It may be possible for the maintainers of the third-party library to implement a similar modification to OutImpl.outc(int) as just described and implemented for ExtOutputStream. write(int). However, the performance improvement realized will likely not be as significant since the profile suggests there is more System CPU utilization attributed

to the call path of ExtOutputStream.write(int) than to OutImpl.outc(int); refer to Figure 6-3 for attributable System CPU utilization on callers of FileInput-Stream.write(int). In addition, looking at the amount of System CPU utilization consumed in OutImpl.outc(int), about 6.6 seconds, compared to the total application runtime of 383 seconds is rather small, about 1.5%. Hence, a modification to reduce the amount of System CPU utilization spent in OutImpl.outc(int) would likely not yield more than 1% to 2% improvement.

Tip

Applications that perform network I/O can employ a similar, general approach to reduce system CPU utilization as that just described in this section. That is, buffer both the data in the input and output stream used to write and read the data.

An additional strategy to reduce system CPU utilization for applications performing large amounts of network I/O is utilizing Java NIO nonblocking data structures. Java NIO was introduced in Java 1.4.2 with many runtime performance improvements added in Java 5 and Java 6. Java NIO nonblocking data structures allow for the ability to read or write as much data as possible in a single call to a network I/O (read or write) operation. Remember that every network I/O call eventually results in the invocation of an operating system's system call, which consumes system CPU utilization. The challenge with using Java NIO nonblocking data structures is it is more difficult to program than using blocking Java NIO or the older, more traditional Java SE blocking data structures such as java.net.Socket.In a Java NIO nonblocking output operation, you can write as many bytes as the operating system allows to be written. But you have to check the return value of the output operation to determine whether all the bytes you asked to be written have indeed been written. In a Java NIO nonblocking input operation, where you read as many bytes as are available, you have to check how many bytes have been read. You also have to implement some complex programming logic to deal with partially read protocol data units, or multiple protocol data units. That is, you may not be able to read enough bytes in a single read operation to construct a meaningful protocol data unit or message. In the case of blocking I/O, you simply wait until you generally read the specified number of bytes that constitute a full protocol data unit or message. Whether to migrate an application to utilize nonblocking network I/O operations should be decided upon by the application's performance needs. If you want to take advantage of the additional performance promised by using nonblocking Java NIO, you should consider using a general Java NIO framework to make the migration easier. Several popular Java NIO frameworks are available such as Project Grizzly (https://grizzly.dev.java.net) and Apache MINA (http://mina.apache.org).

Another area where high System CPU utilization may show up is in applications experiencing heavy lock contention. Identifying lock contention in a profile and approaches to reduce lock contention are discussed in the next section.

Lock Contention

In early JVM releases, it was common to delegate Java monitor operations directly to operating system monitors, or mutex primitives. As a result, a Java application experiencing lock contention would exhibit high values of system CPU utilization since operating system mutex primitives involve system calls. In modern JVMs Java monitors are mostly implemented within the JVM in user code rather than immediately delegating them to operating system locking primitives. This means Java applications can exhibit lock contention yet not consume system CPU. Rather, these applications first consume user CPU utilization when attempting to acquire a lock. Only applications that experience severe lock contention may show high system CPU utilization since modern JVMs tend to delegate to operating system locking primitives as a last resort. A Java application running in a modern JVM that experiences lock contention tends to show symptoms of not scaling to a large number of application threads, CPU cores, or a large number of concurrent users. The challenge is finding the source of the lock contention, that is, where are those Java monitors in the source code and what can be done to reduce the lock contention.

Finding and isolating the location of highly contented Java monitors is one of the strengths of the Oracle Solaris Performance Analyzer. Once a profile has been collected with the Performance Analyzer, finding the highly contented locks is easy.

The Performance Analyzer collects Java monitor and lock statistics as part of an application profile. Hence, you can ask the Performance Analyzer to present the Java methods in your application using Java monitors or locks.

Tip

You can also view locks used within the JVM with the Performance Analyzer, but that requires setting the presentation view mode to Machine Mode.

By selecting the View > Set Data Presentation menu in Performance Analyzer and choosing the Metrics tab, you can ask the Performance Analyzer to present lock statistics, both inclusive or exclusive. Remember that inclusive lock metrics include not only the lock time spent in a given method but also the lock time spent in methods it calls. In contrast, exclusive metrics report only the amount of lock time spent in a given method.

Figure 6-10 shows the Performance Analyzer's Set Data Presentation form with options selected to present both inclusive and exclusive lock information. Also notice the options selected report both the time value and the percentage spent locking.

After clicking OK, the Performance Analyzer displays the profile's lock inclusive and exclusive metrics in descending order. The arrow in the metric column header indicates how the data is presented. In Figure 6-11, the lock data is ordered by the exclusive metric (notice the arrow in the exclusive metric header and note the icon indicating an exclusive metric).

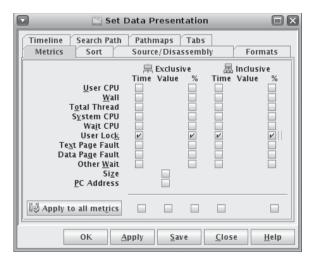


Figure 6-10 Set user lock data presentation

Functions Callers-Caller		ees Call Tre	e Source	e Disassembly Timeline Experiments
岸 User	Lock	📠 User Lock		Name
⊽ (sec.)	(%)	(sec.)	(%)	
23 596.316	100.00	23 596.316	100.00	<total></total>
14151.979	59.98	14151.999	59.98	java.util.Collections\$SynchronizedMap.get(java.lang.Object)
9 152.732	38.79	9152.732	38.79	<jvm-system></jvm-system>
239.998	1.02	239.998	1.02	sun.misc.Unsafe.park(boolean, long)
21.195	0.09	21.285	0.09	java.util.Collections\$SynchronizedMap.put(java.lang.Object,
14.030	0.06	14.120	0.06	java.util.Collections\$SynchronizedMap.remove(java.lang.Obje

Figure 6-11 Java monitors/locks ordered by exclusive metric

Tip

Before blindly looking only at lock metrics in Performance Analyzer, an application should be exhibiting scalability symptoms. The classic scaling symptoms occur when executing an application on a system with a large number of CPUs, CPU cores, or hardware threads does not show an expected scaling in performance throughput relative to a system with a smaller number of CPUs, CPU cores, or hardware threads, or leaves CPU utilization unused. In other words, if an application is not showing scaling issues, then there is no need to investigate an application's locking activity.

The screenshot taken in Figure 6-11 is from a simple example program (complete source code for the remaining examples used in this chapter can be found in Appendix B, "Profiling Tips and Tricks Example Source Code") that uses a java. util.HashMap as a data structure to hold 2 million fictitious tax payer records and performs updates to those records stored in the HashMap. Since this example is multithreaded and the operations performed against the HashMap include adding a new record, removing a new record, updating an existing record, and retrieving a record, the HashMap requires synchronized access, that is, the HashMap is allocated as a synchronized Map using the Collections.synchronizedMap() API. The following list provides more details as to what this example program does:

- Creates 2 million fictitious tax payer records and places them in an in-memory data store, a java.util.HashMap using a tax payer id as the HashMap key and the tax payer's record as the value.
- Queries the underlying system for the number of available processors using the Java API Runtime.availableProcessors() to determine the number of simultaneous Java threads to execute concurrently.
- Uses the number returned from Runtime.availableProcessors() and creates that many java.util.concurrent.Callable objects to execute concurrently in an allocated java.util.concurrent.ExecutorService pool of Executors.
- All Executors are launched and tax payer records are retrieved, updated, removed, and added concurrently by the Executor threads in the HashMap. Since there is concurrent access to the HashMap through the actions of adding, removing, and updating records, HashMap access must be synchronized. The HashMap is synchronized using the Collections.synchronizedMap() wrapper API at HashMap creation time.

From the preceding description, it should be of little surprise this example program experiences lock contention when a large number of threads are trying to concurrently

access the same synchronized HashMap. For example, when this program is run on a Sun SPARC Enterprise T5120 Server configured with an UltraSPARC T2 processor, which has 64 virtual processors (the same value as that returned by the Java API Runtime.availableProcessors()), the performance throughput reported by the program is about 615,000 operations per second. But only 8% CPU utilization is reported due to heavy lock contention. Oracle Solaris mpstat also reports a large number of voluntary thread context switches. In Chapter 2, the "Memory Utilization" section talks about high values of voluntary thread context switches being a potential indicator of high lock contention. In that section, it is said that the act of parking a thread and awaking a thread after being notified both result in an operating system voluntary context switch. Hence, an application experiencing heavy lock contention also exhibits a high number of voluntary context switches. In short, this application is exhibiting symptoms of lock contention.

Capturing a profile of this example program with the Performance Analyzer and viewing its lock statistics, as Figure 6-11 shows, confirms this program is experiencing heavy lock contention. The application is spending about 59% of the total lock time, about 14,000 seconds, performing a synchronized HashMap.get() operation. You can also see about 38% of the total lock time is spent in an entry labeled *<JVM-System>*. You can read more about this in the "Understanding JVM-System Locking" sidebar. You can also see the calls to the put() and remove() records in the synchronized HashMap as well.

Figure 6-12 shows the Callers-Callees of the SynchronizedMap.get() entry. It is indeed called by the TaxPayerBailoutDBImpl.get() method, and the SynchronizedMap.get() method calls a HashMap.get() method.

Understanding JVM-System Locking

A JVM-System entry in Performance Analyzer indicates time spent within the JVM internals. In the context of looking at lock contention statistics in Performance Analyzer, this is the amount or percentage of time spent in locks within the internals of the JVM. This may sound alarming when looking at the amount of time spent in the JVM-System in Figure 6-11.

FL	unctions Cal	lers-Callees	Call Tree Source Disassembly Timeline Experiments
	錄層 User	Lock	Name
	⊽ (sec.)	(%)	
ŶĘ	14151.999	100.00	TaxPayerBailoutDbImpl.get(java.lang.String)
			Add Remove Set Head Set Center
	14151.979	100.00	<pre>java.util.Collections\$SynchronizedMap.get(java.lang.Object)</pre>
	0.020	0.00	java.util.HashMap.get(java.lang.Object)

Figure 6-12 Callers-Callees of synchronized HashMap.get()

Hence, this requires a little further explanation and clarification. Recall from Chapter 5 that switching from a Data Presentation Format of User mode to either Expert mode or Machine mode shows the internal operations of the JVM and puts them in the JVM-System entry seen in User mode. Also remember that switching to Expert mode or Machine mode also shows highly contended Java monitors as a form of a <code>_lwp_mutex</code>, <code>__lwp_cond_wait</code>, or <code>__lwp_park</code> type of entry and isolates the locking within Java APIs with those found within the JVM. Figure 6-13 shows the same profile but is switched from User mode to Expert mode in the Performance Analyzer.

Comparing Figure 6-11 to Figure 6-13 suggests the JVM-System entry has resolved into __lwp_condition_wait and __lwp_park operations. The sum of the __lwp_condition_wait and __lwp_park are close to what is reported for JVM-System in Figure 6-11. Your initial reaction may be the JVM is also experiencing lock contention. However, selecting the __lwp_cond_wait entry and selecting the Callers-Callees tab and walking up the call stack, the source of the locking activity associated with __lwp_cond_wait, in other words the locking activity associated with the JVM-System entry, is shown in Figure 6-14.

All five of the methods shown in Figure 6-14 are internal JVM methods. Notice that over 95% of the attributable lock time is spent in GCTaskManager::get task(unsigned).

Functions	Callers-Call	ees Call Tree	e Source	Disassembly Timeline Experiments
岸 User Lock		垦 User	Lock	Name
⊽ (sec.)	(%)	(sec.)	(%)	
23 596.316	100.00	23 596.316	100.00	<total></total>
14151.979	59.98	14151.999	59.98	java.util.Collections\$SynchronizedMap.get(java.lang.Object)
8 874.037	37.61	8874.037	37.61	lwp_cond_wait
279.726	1.19	279.726	1.19	lwp_park

Figure 6-13 Switching from User mode to Expert mode

Fl	unctions Ca	illers-Callee	Call Tree Source Disassembly Timeline Experiments				
	\$暑 User	Lock	Name				
	⊽ (sec.)	(%)					
	8 401.507	95.54	GCTaskManager::get_task(unsigned)				
	278.455	3.17	VMThread::loop()				
Ŷ₿	112.078	1.27	CompileBroker::compiler_thread_loop()				
	1.411	0.02	WaitForBarrierGCTask::wait_for()				
	0.010	0.00	SafepointSynchronize::begin()				
· · · · ·							
		\triangleleft	Add Remove Set Head Set Center				
ľ	0.	0.	Monitor::wait(bool,long,bool)				
	8 793.461	100.00	Monitor::IWait(Thread*,long)				

Figure 6-14 Traversing up the call stack of callers of _lwp_cond_wait

This method is part of the garbage collection subsystem of the Java HotSpot VM. This garbage collection method blocks and waits on a queue for work to do on behalf of the garbage collector subsystem. Each of the method names listed in Figure 6-14 represent areas of the Java HotSpot VM that may block and wait for some work to be placed on their respective work queue. For example, the VMThread::loop() method blocks on a queue for work to do on behalf of the Java HotSpot VM. You can think of the VMThread as the "kernel thread" of the Java HotSpot VM. The CompilerBroker::compile_thread_loop() method blocks and waits for work to do on behalf of the JIT compilation subsystem and so on. As a result, the entries reported as the JVM-System entry in User Mode can be ignored as being hot locks in this profile.

Continuing with the example program, the reaction from many Java developers when he or she observes the use of a synchronized HashMap or the use of a java. util.Hashtable, the predecessor to the synchronized HashMap, is to migrate to using a java.util.concurrent.ConcurrentHashMap.¹ Following this practice and executing this program using a ConcurrentHashMap instead of a synchronized HashMap showed an increase of CPU utilization of 92%. In other words, the previous implementation that used a synchronized HashMap had a total CPU utilization of 8% while the ConcurrentHashMap implementation had 100% CPU utilization. In addition, the number of voluntary context switches dropped substantially from several thousand to less than 100. The reported number of operations per second performed with the ConcurrentHashMap implementation increased by a little over 2x to 1,315,000, up from 615,000 with the synchronized HashMap. However, seeing only a 2x performance improvement while utilizing 100% CPU utilization compared to just 8% CPU utilization is not quite what was expected.

Tip

When performance testing, observing an unexpected result or observing a result that looks suspicious is a strong indication to investigate performance results and revisit testing methodology.

Capturing a profile and viewing the results with the Performance Analyzer is in order to investigate what happened. Figure 6-15 shows the hot methods as java. util.Random.next(int) and java.util.concurrent.atomic.AtomicLong. compareAndSet(long, long).

Using the Callers-Callees tab to observe the callers of the java.util.concurrent. atomic.AtomicLong.compareAndSet(long,log) method shows java.util. Random.next(int) as the most frequent callee. Hence, the two hottest methods in the profile are in the same call stack; see Figure 6-16.

^{1.} java.util.concurrent.ConcurrentHashMap was introduced in the Java 5 SE class libraries and is available in Java 5 and later Java JDKs/JREs.

Functions	Callers-Call	lees Call Tree Source Disassembly Timeline Experiments
帛 User CPU		Name
⊽ (sec.)	(%)	
13 768.531	100.00	<total></total>
5 253.455	38.16	java.util.concurrent.atomic.AtomicLong.compareAndSet(long, long)
5137.324	37.31	java.util.Random.next(int)
837.496	6.08	java.util.concurrent.ConcurrentHashMap\$Segment.get(java.lang.Obj

Figure 6-15 Hot methods in the ConcurrentHashMap implementation of the program

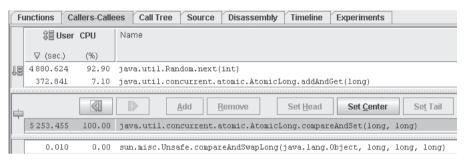


Figure 6-16 Callers of AtomicLong.compareAndSet

Functions Callers-Callee		llers-Callee	call Tree Source Disassembly Timeline Experiments				
	Ĵ菪 User	CPU	Name				
	⊽ (sec.)	(%)					
	9 304.999	92.20	TaxCallable.updateTaxPayer(long, TaxPayerRecord)				
	218.853	2.17	BailoutMain.getRandomAddress()				
	182.518	1.81	BailoutMain.getRandomTaxPayerId()				
ŶZ	180.056	1.78	ailoutMain.getRandomName()				
	104.963	1.04	BailoutMain.getRandomSSN()				
	90.563	0.90	BailoutMain.getRandomCity()				
	10.707	0.11	BailoutMain.getRandomState()				
		≪0	Add Remove Set Head Set Center Set Tail				
	74.712	0.74	java.util.Random.nextInt(int)				
	10 017.948	99.26	java.util.Random.next(int)				

Figure 6-17 Callers and callees of Random.nextInt(int)

Figure 6-17 shows the result of traversing further up the call stack of the callers of Random.next(int). Traversing upwards shows Random.next(int) is called by Random.nextInt(int), which is called by a TaxCallable. updateTaxPayer(long, TaxPayerRecord) method and six methods from

the BailoutMain class with the bulk of the attributable time spent in the TaxCallable.updateTaxPayer(long, TaxPayerRecord) method.

The implementation of TaxCallable.updateTaxPayer(long, TaxPayerRecord) is shown here:

```
final private static Random generator = BailoutMain.random;
// these class fields initialized in TaxCallable constructor
final private TaxPayerBailoutDB db;
private String taxPayerId;
private long nullCounter;
private TaxPayerRecord updateTaxPayer(long iterations,
                                       TaxPayerRecord tpr) {
    if (iterations % 1001 == 0) {
        tpr = db.get(taxPayerId);
    } else {
        // update a TaxPayer's DB record
        tpr = db.get(taxPayerId);
        if (tpr != null) {
            long tax = generator.nextInt(10) + 15;
            tpr.taxPaid(tax);
        }
    if (tpr == null) {
        nullCounter++;
    return tpr;
}
```

The purpose of TaxCallable.updateTaxPayer(long, TaxPayerRecord) is to update a tax payer's record in a tax payer's database with a tax paid. The amount of tax paid is randomly generated between 15 and 25. This randomly generated tax is implemented with the line of code, long tax = generator. nextInt(10) + 15. generator is a class instance static Random that is assigned the value of BailoutMain.random which is declared in the BailoutMainclass as final public static Random random = new Random(Thread. currentThread().getId()). In other words, the BailoutMain.random class instance field is shared across all instances and uses of BailoutMain and TaxCallable. The BailoutMain.random serves several purposes in this application. It generates random fictitious tax payer ids, names, addresses, social security numbers, city names and states which are populated in a tax payer database, a TaxPayerBailoutDB which uses a ConcurrentHashMap in this implementation variant as its storage container. BailoutMain.random is also used, as described earlier, to generate a random tax for a given tax payer.

Since there are multiple instances of TaxCallable executing simultaneously in this application, the static TaxCallable.generator field is shared across all TaxCallable instances. Each of the TaxCallable instances execute in different threads, each sharing the same TaxCallable.generator field and updating the same tax payer database.

This means all threads executing TaxCallable.updateTaxPayer(long, TaxPayerRecord) trying to update the tax payer database must access the same Random object instance concurrently. Since the Java HotSpot JDK distributes the Java SE class library source code in a file called src.zip, it is possible to view the implementation of java.util.Random.A src.zip file is found in the JDK root installation directory. Within the src.zip file, you can find the java.util. Random.java source code. The implementation of the Random.next(int) method follows (remember from the Figure 6-17 that Random.next(int) is the method that calls the hot method java.util.concurrent.atomic.AtomicLong. compareAndSet(int,int)).

```
private final AtomicLong seed;
private final static long multiplier = 0x5DEECE66DL;
private final static long addend = 0xBL;
private final static long mask = (1L << 48) - 1;
protected int next(int bits) {
    long oldseed, nextseed;
    AtomicLong seed = this.seed;
    do {
        oldseed = seed.get();
        nextseed = (oldseed * multiplier + addend) & mask;
    } while (!seed.compareAndSet(oldseed, nextseed));
    return (int)(nextseed >>> (48 - bits));
}
```

In Random.next(int), there is a do/while loop that performs an AtomicLong. compareAndSet(int,int) on the old seed and the new seed (this statement is highlighted in the preceding code example in bold). AtomicLong is an atomic concurrent data structure. Atomic and concurrent data structures were two of the features added to Java 5. Atomic and concurrent data structures typically rely on some form of a "compare and set" or "compare and swap" type of operation, also commonly referred to as a CAS, pronounced "kazz".

CAS operations are typically supported through one or more specialized CPU instructions. A CAS operation uses three operands: a memory location, an old value, and a new value. Here is a brief description of how a typical CAS operation works. A CPU atomically updates a memory location (an atomic variable) if the value at that location matches an expected old value. If that property fails to hold, no changes are made. To be more explicit, if the value at that memory location prior to the

CAS operation matches a supplied expected old value, then the memory location is updated with the new value. Some CAS operations return a boolean value indicating whether the memory location was updated with the new value, which means the old value matched the contents of what was found in the memory location. If the old value does not match the contents of the memory location, the memory location is not updated and false is returned.

It is this latter boolean form the AtomicLong.compareAndSet(int, int) method uses. Looking at the preceding implementation of the Random.next(int) method, the condition in the do/while loop does not exit until the AtomicLong CAS operation atomically and successfully sets the AtomicLong value to the nextseed value. This only occurs if the current value at the AtomicLong's memory location has a value of the oldseed. If a large number of threads happen to be executing on the same Random object instance and calling Random.next(int), there is a high probability the AtomicLong.compareAndSet(int, int) CAS operation will return false since many threads will observe a different oldseed value at the AtomicLong's value memory location. As a result, many CPU cycles may be spent spinning in the do/while loop found in Random.next(int). This is what the Performance Analyzer profile suggests is the case.

A solution to this problem is to have each thread have its own Random object instance so that each thread is no longer trying to update the same AtomicLong's memory location at the same time. For this program, its functionality does not change with each thread having its own thread local Random object instance. This change can be accomplished rather easily by using a java.lang.ThreadLocal. For example, in BailoutMain, instead of using a static Random object, a static ThreadLocal<Random> could be used as follows:

Then any reference to or use of BailoutMain.random should be replaced with threadLocalRandom.get(). A threadLocalRandom.get() retrieves a unique Random object instance for each thread executing code that used to use BailoutMain.random. Making this change allows the AtomicLong's CAS operation in Random.next(int) to succeed quickly since no other thread is sharing the same Random object instance. In short, the do/while in Random.next(int) completes on its first loop iteration execution.

After replacing the java.util.Random in BailoutMain with a ThreadLocal<Random> and re-running the program, there is a remarkable improvement performance. When using the static Random, the program reported about 1,315,000 operations per second being executed. With the static ThreadLocal<Random> the program reports a little over 32,000,000 operations per second being executed. 32,000,000 operations per second is almost 25x more operations per second higher than the version using the static Random object instance. And it is more than 50x faster than the synchronized HashMap implementation, which reported 615,000 operations per second.

A question that may be worthy of asking is whether the program that used the synchronized HashMap, the initial implementation, could realize a performance improvement by applying the ThreadLocal<Random> change. After applying this change, the version of the program that used a synchronized HashMap showed little performance improvement, nor did its CPU utilization improve. Its performance improved slightly from 615,000 operations per second to about 620,000 operations per second. This should not be too much of a surprise. Looking back at the profile, the method having the hot lock in the initial version, the one that used a synchronized HashMap, and shown in Figure 6-11 and Figure 6-12, reveals the hot lock is on the synchronized HashMap.get() method. In other words, the synchronized HashMap.get() lock is masking the Random.next(int) CAS issue uncovered in the first implementation that used ConcurrentHashMap.

One of the lessons to be learned here is that atomic and concurrent data structures may not be the holy grail. Atomic and concurrent data structures rely on a CAS operation, which in general employs a form of synchronization. Situations of high contention around an atomic variable can lead to poor performance or scalability even though a concurrent or lock-free data structure is being used.

Many atomic and concurrent data structures are available in Java SE. They are good choices to use when the need for them exists. But when such a data structure is not available, an alternative is to identify a way to design the application such that the frequency at which multiple threads access the same data and the scope of the data that is accessed is minimized. In other words, try to design the application to minimize the span, size, or amount of data to be synchronized. To illustrate with an example, suppose there was no known implementation of a ConcurrentHash-Map available in Java, that is, only the synchronized HashMap data structure was available. The alternative approach just described suggests the idea to divide the tax payer database into multiple HashMaps to lessen the amount or scope of data that needs to be locked. One approach might be to consider a HashMap for tax payers in each state. In such an approach, there would be two levels of Maps. The first level Map would find one of the 50 state Maps. Since the first level Map will always contain a mapping of the 50 states, no elements need to be added to it or removed from it. Hence, the first level Map requires no synchronization. However, the second level state maps require synchronized access per state Map since tax payer records can be added, removed, and updated. In other words, the tax payer database would look something like the following:

In the preceding source code listing you can see the first level Map is allocated as a HashMap in the line db = new HashMap<String, Map<String, TaxPayerRecord>>(dbSize) and the second level Map, one for each of the 50 states is allocated as a synchronized HashMap in the for loop:

```
for (int i = 0; i < states; i++) {
    Map<String,TaxPayerRecord> map =
        Collections.synchronizedMap(
            new HashMap<String,TaxPayerRecord>(dbSize/states));
    db.put(BailoutMain.states[i], map);
}
```

Modifying this example program with the partitioning approach described here shows about 12,000,000 operations per second being performed and a CPU utilization of about 50%. The number of operations per second is not nearly as good as the 32,000,000 observed with a ConcurrentHashMap. But it is a rather large improvement over the single large synchronized HashMap, which yielded about 620,000 operations per second. Given there is unused CPU utilization, it is likely further partitioning could improve the operations per second in this partitioning approach. In general, with the partitioning approach, you trade-off additional CPU cycles for additional path length, that is, more CPU instructions, to reduce the scope of the data that is being locked where CPU cycles are lost blocking and waiting to acquire a lock.

Volatile Usage

JSR-133, which was introduced in Java 5, addressed many issues in the Java Memory Model. This is well documented at http://jcp.org/jsr/detail?id=133 by the JSR-133 Expert Group with further material at http://www.cs.umd.edu/~pugh/java/memoryModel/maintained by Dr. Bill Pugh. One of the issues addressed with JSR-133 is the use of the Java keyword volatile. Fields in Java objects that are declared as volatile are usually used to communicate state information among threads. The inclusion of JSR-133 into Java 5 and later Java revisions, ensures that a thread that reads a volatile field in an object is guaranteed to have the value that was last written to that volatile field, regardless of the thread that is doing read or write, or the location of where those two threads are executing, that is, different CPU sockets, or CPU cores. The use of a volatile field does limit optimizations a modern JVM's JIT compiler can perform on such a field. For example, a volatile field must adhere to certain instruction ordering. In short, a volatile field's value must be kept in sync across all application threads and CPU caches. For instance, when a volatile field's value is changed by one thread, whose field might be sitting in a CPU cache, any other thread that might have a copy of that volatile field in its CPU cache, a different CPU cache than the other thread that performed the change, must have its CPU cache updated before its thread reads that volatile field found in its local CPU cache, or it must be instructed to retrieve the updated volatile field's value from memory. To ensure CPU caches are updated, that is, kept in sync, in the presence of volatile fields, a CPU instruction, a memory barrier, often called a membar or fence, is emitted to update CPU caches with a change in a volatile field's value.

In a highly performance sensitive application having multiple CPU caches, frequent updates to volatile fields can be a performance issue. However, in practice, few Java applications rely on frequent updates to volatile fields. But there are always exceptions to the rule. If you keep in mind that frequent updates, changes, or writes to a volatile field have the potential to be a performance issue (i.e., reads of a volatile field are okay, not a cause for performance concern), you will likely not experience performance issues when using volatile fields.

A profiler, such as the Performance Analyzer, that has the capability to gather CPU cache misses and associate them to Java object field access can help isolate whether the use of a volatile field is a performance issue. If you observe a high number of CPU cache misses on a volatile field and the source code suggests frequent writes to that volatile field, you have an application that is experiencing performance issues as a result of its usage of volatile. The solution to such a situation is to identify ways in which less frequent writes are performed to the volatile field, or refactor the application in a way to avoid the use of the volatile field. Never remove the use of a volatile field if it breaks program correctness or introduces a potential race condition. It is much better to have an underperforming application than it is to have an incorrect implementation, or one that has the potential for a race condition.

Data Structure Resizing

Java applications tend to make high use of Java SE's StringBuilder or String-Buffer for assembling Strings and also make high use of Java objects that act as containers of data such as the Java SE Collections classes. Both StringBuilder and StringBuffer use an underlying char[] for their data storage. As elements are added to a StringBuilder or StringBuffer, the underlying char[] data storage, may be subject to resizing. As a result of resizing, a new larger char[] array is allocated, the char elements in the old char[] are copied into the new larger char[] array, and the old char[] discarded, that is, available for garbage collection. Similar resizing can also occur in Java SE Collections classes that use an array for their underlying data store.

This section explores ways to identify data structure resizing, in particular StringBuilder, StringBuffer, and Java SE Collections classes resizing.

StringBuilder/StringBuffer Resizing

When a StringBuilder or StringBuffer becomes large enough to exceed the underlying data storage capacity, a new char array of a larger size, 2x larger in the OpenJDK StringBuilder and StringBuffer implementation (used by Java Hot-Spot Java 6 JDK/JRE), is allocated, the old char array elements are copied into the new char array, and the old char array is discarded. A version of the implementation used by StringBuilder and StringBuffer follows:

```
char[] value;
int count;
public AbstractStringBuilder append(String str) {
  if (str == null) str = "null";
    int len = str.length();
  if (len == 0) return this;
  int newCount = count + len;
  if (newCount > value.length)
      expandCapacity(newCount);
  str.getChars(0, len, value, count);
  count = newCount;
  return this;
}
void expandCapacity(int minimumCapacity) {
    int newCapacity = (value.length + 1) * 2;
    if (newCapacity < 0) {</pre>
        newCapacity = Integer.MAX_VALUE;
    } else if (minimumCapacity > newCapacity) {
      newCapacity = minimumCapacity;
  }
    value = Arrays.copyOf(value, newCapacity);
}
```

Continuing with the fictitious tax payer program example from the previous section (full listing of the source code used in this section can be found in Appendix B in the section "First Resizing Variant"), StringBuilder objects are used to assemble random Strings representing tax payer names, addresses, cities, states, social security numbers, and a tax payer id. It also uses the no argument StringBuilder constructor. Hence, the program is likely to be subject to StringBuilder's underlying char [] being resized. A capture of a memory or heap profile with a profiler such as NetBeans Profiler confirms that is the case. Figure 6-18 shows a heap profile from NetBeans Profiler.

In Figure 6-18, you can see that char[], StringBuilder, and String are the most highly allocated objects and also have the largest amount of live objects. In the NetBeans Profiler, selecting and right-clicking on the char[] class name in the far left column as shown in Figure 6-19 shows the allocation stack traces for all char[] objects.

In the char[] stack allocation traces, shown in Figure 6-20, you can see an entry for java.lang.AbstractStringBuilder.expandCapacity(int), which is

Class Name – Live Allocated Objects	Live Bytes 💌	Live Bytes		Live Object	ts)	Allocated Objects
char[]		118,792,912 B (6	53.6%)	2,460,612	(44.9%)	2,926,057
java.lang. String		30,427,464 B (1	.6.3%)	1,267,811	(23.1%)	1,267,815
java.lang. StringBuilder		14,524,080 B	(7.8%)	907,755	(16.6%)	1,266,550
TaxPayerRecord		8,453,440 B ((4.5%)	211,336	(3.9%)	211,336
java.util.HashMap\$Entry	1	5,067,552 B ((2.7%)	211,148	(3.9%)	211,148
java.util.concurrent.atomic.AtomicLong	1	3,380,416 B ((1.8%)	211,276	(3.9%)	211,276
StateAndId	1	3,378,960 B ((1.8%)	211,185	(3.9%)	211,185
java.util.HashMap\$Entry[]		2,868,112 B ((1.5%)	37	(0%)	67
byte[]		11,416 B	(0%)	6	(0%)	8

Figure 6-18 Heap profile

Class N	Live Bytes	
char[] java.lan	Go To Source	
java.lan	Show Allocations Stack Traces	

Figure 6-19 Showing allocation stack traces

Method Name – Allocation Call Tree	Live Objects 💌	Allocated Objects
▼ K char[2,460,612 (100%)	2,926,048
Image: state in the state is a state in the state in the state is a state in the state in the state is a state in the state in the state is a state in the state in	1,268,072 (51.5%)	1,268,073
k java.lang.AbstractStringBuilder. <init>(int)</init>	911,056 (37%)	1,266,982
▼ 🗟 java.util.Arrays.copyOf (char[], int)	281,480 (11.4%)	390,988
🔻 🗟 java.lang.AbstractStringBuilder.expandCapacity (int)	281,480 (11.4%)	390,988
🕨 属 java.lang.AbstractStringBuilder.append (char)	281,476 (11.4%)	390,984
🕨 尾 java.lang.AbstractStringBuilder.append (String)	4 (0%)	4

Figure 6-20 char[] allocations from expanding StringBuilders

called from AbstractStringBuilder.append(char) and AbstractString-Builder.append(String) methods. The expandCapacity(int) method calls java.util.Arrays.copyOf(char[], int).Looking back at the previous source code listing, you can see where AbstractStringBuilder.append(String str) calls expandCapacity(int) and calls Arrays.copyOf(char[] int).

You can also see from Figure 6-20, over 11% of the current live char[] objects are from resized StringBuilder char[]. In addition, there are a total of 2,926,048 char[] objects that have been allocated, and of those, 390,988 char[] allocations occurred as a result of StringBuilder char[] resizing. In other words, about 13% (390,988/2,926,048) of all char[] allocations are coming from resized StringBuilder char[]s. Eliminating these char[] allocations from resizing improves the performance of this program by saving the CPU instructions needed to perform the new char[] allocation, copying the characters from the old char[] into the new char[], and the CPU instructions required to garbage collect the old discarded char[].

In the Java HotSpot JDK/JRE distributions, both the StringBuilder and StringBuffer offer no argument constructors that use a default size of 16 for their underlying char array data storage. These no argument constructors are being used in this program. This can be seen in the profile by expanding the java.lang.Ab-stractStringBuilder.<init>(int) entry seen in Figure 6-20. The expansion of the java.lang.AbstractStringBuilder.<init>(int) entry, shown in Figure 6-21, shows it is called by a no argument StringBuilder constructor.

In practice, few StringBuilder or StringBuffer object instances result in having consumed 16 or fewer char array elements; 16 is the default size used with the no argument StringBuilder or StringBuffer constructor. To avoid StringBuilder and StringBuffer resizing, use the explicit size StringBuilder or StringBuffer constructor.

A modification to the example program follows, which now uses explicit sizes for constructing StringBuilder objects. A full listing of the modified version can be found in Appendix B in the section "Second Resizing Variant."

Recent optimizations in Java 6 update releases of the Java HotSpot VM analyze the usage of StringBuilder and StringBuffer and attempt to determine the

Method Name – Allocation Call Tree Live Bytes	Live Objects 💌	Allocated Objects
▼ 🕏 char[]	2,460,612 (100%)	2,926,048
k java.util.Arrays.copyOfRange (char[], int, int)	1,268,072 (51.5%)	1,268,073
▼ 尾 java.lang.AbstractStringBuilder. <init> (int)</init>	911,056 (37%)	1,266,982
Image: StringBuilder. <init>()</init>	911,055 (37%)	1,266,981
Image: string String Buffer.	1 (0%)	1
🔻 🖟 java.util.Arrays.copyOf (char[], int)	281,480 (11.4%)	390,988
▼ 尾 java.lang.AbstractStringBuilder.expandCapacity (int)	281,480 (11.4%)	390,988
🕨 K java.lang.AbstractStringBuilder.append (char)	281,476 (11.4%)	390,984
Ising availang.AbstractStringBuilder.append (String)	4 (0%)	4

Figure 6-21 Uses of StringBuilder default constructor

```
public static String getRandomTaxPayerId() {
    StringBuilder sb = new StringBuilder(20);
    for (int i = 0; i < 20; i++) {
        int index =
            threadLocalRandom.get().nextInt(alphabet.length);
        sb.append(alphabet[index]);
    }
    return sb.toString();
}
public static String getRandomAddress() {
    StringBuilder sb = new StringBuilder(24):
    int size = threadLocalRandom.get().nextInt(14) + 10;
    for (int i = 0; i < size; i++) {
        if (i < 5) {
            int x = threadLocalRandom.get().nextInt(8);
            sb.append(x + 1);
        int index =
             threadLocalRandom.get().nextInt(alphabet.length);
        char c = alphabet[index];
        if (i == 5) {
            c = Character.toUpperCase(c);
        ł
        sb.append(c);
    }
    return sb.toString();
}
```

optimal char array size to use for a given StringBuilder or StringBuffer object allocation as means to reduce unnecessary char[] object allocations resulting from StringBuilder or StringBuffer expansion.

Measuring the performance impact after addressing StringBuilder and StringBuffer resizing will be done in combination with addressing any Java Collection classes resizing, the topic of the next section.

Java Collections Resizing

The addition of the Java Collections to Java SE offered an enormous boost to developer productivity by providing containers with interfaces allowing the ability to easily switch between alternative concrete implementations. For example, the List interface offers an ArrayList and LinkedList concrete implementation.

Java Collections Definition

As of Java 6, there were 14 interfaces in the Java SE Collections:

Collection, Set, List, SortedSet, NavigableSet, Queue, Deque, BlockingQueue, BlockingDeque, Map, SortedMap, NavigableMap, ConcurrentMap, and ConcurrentNavigableMap

The following is a listing of the most common concrete implementations of the Java SE Collections:

HashMap, HashSet, TreeSet, LinkedHashSet, ArrayList, ArrayDeque, LinkedList, PriorityQueue, TreeMap, LinkedHashMap, Vector, Hashtable, ConcurrentLinkedQueue, LinkedBlockingQueue, ArrayBlockingQueue, PriorityBlockingQueue, DelayQueue, SynchronousQueue, LinkedBlocking-Deque, ConcurrentHashMap, ConcurrentSkipListSet, ConcurrentSkipListMap, WeakHashMap, IdentityHashMap, CopyOnWriteArrayList, CopyOnWriteArraySet, EnumSet, and EnumMap

Some of the Collections' concrete implementations are subject to potential expensive resizing as the number of elements added to the Collection grows such as ArrayList, Vector, HashMap, and ConcurrentHashMap since their underlying data store is an array. Other Collections such as LinkedList or TreeMap often use one or more object references between the elements stored to chain together the elements managed by the Collection. The former of these, those that use an array for the Collection's underlying data store, can be subject to performance issues when the underlying data store is resized due to the Collection growing in the number of elements it holds. Although these Collections classes have constructors that take an optional size argument, these constructors are often not used, or the size provided in an application program is not optimal for the Collection's use.

Tip

It is possible that there exists concrete implementations of Java Collections classes, such as LinkedList and TreeMap, that use arrays as underlying data storage. Those concrete implementations may also be subject to resizing. Collecting a heap profile and looking at collection resizing will show which Java Collections classes are resizing.

As is the case with StringBuilder or StringBuffer, resizing of a Java Collections class that uses an array as its data storage requires additional CPU cycles to allocate a new array, copy the old elements from the old array, and at some point in the future garbage collect the old array. In addition, the resizing can also impact Collection's field access time, the time it takes to dereference a field, because a new underlying data store, again typically an array, for the Collection's underlying data store may be allocated in a location in the JVM heap away from the object references stored within the data store and the other fields of the Collection. After a Collection resize occurs, it is possible an access to its resized field can result in CPU cache misses due to the way a modern JVM allocates objects in memory, in particular how those objects are laid out in memory. The way objects and their fields are laid out in memory can vary between JVM implementations. Generally, however, since

an object and its fields tend to be referenced frequently together, an object and its fields laid out in memory within close proximity generally reduce CPU cache misses. Hence, the impact of Collections resizing (this also applies to StringBuffer and StringBuilder resizing) may extend beyond the additional CPU instructions spent to do the resizing and the additional overhead put on the JVM's memory manager to having a lingering higher field access time due to a change in the layout of the Collection's fields in memory relative the Collection object instance.

The approach to identifying Java Collections resizing is similar to what was described earlier for identifying StringBuilder and StringBuffer resizing, collecting heap or memory profile with a profiler such as NetBeans Profiler. Looking at the source code for the Java Collection classes helps identify the method names that perform the resizing.

Continuing with the fictitious tax payer program, the program variant in which tax payer records were populated into multiple HashMaps using a tax payer's state of residence as a key into a second HashMap where a tax payer's id is used as an index is a good example of where Collections resizing can occur. A full source code listing from this variant can be found in Appendix B in the section "First Resizing Variant." The source code, found in TaxPayerBailoutDbImpl.java, that allocates the HashMaps follows:

Here you can see the HashMaps are using a HashMap constructor that takes no arguments. As a result, the HashMap relies on a default size for its underlying mapping array. The following is a portion of OpenJDK's HashMap.java source code that shows the default size chosen for a HashMap's underlying data storage.

```
static final int DEFAULT_INITIAL_CAPACITY = 16;
static final float DEFAULT_LOAD_FACTOR = 0.75f;
public HashMap() {
    this.loadFactor = DEFAULT_LOAD_FACTOR;
    threshold =
        (int)(DEFAULT_INITIAL_CAPACITY * DEFAULT_LOAD_FACTOR);
    table = new Entry[DEFAULT_INITIAL_CAPACITY];
    init();
  }
void init() {
}
```

Two factors decide when the data storage for a HashMap is resized: the capacity of the data storage and the load factor. The capacity is the size of the underlying data storage. That's the HashMap.Entry[]'s size. And the load factor is a measure of how full the HashMap is allowed to reach before the HashMap's data storage, the Entry[], is resized. A HashMap resize results in a new Entry[] being allocated, twice as large as the previous Entry[], the entries in the Entry[] are rehashed and put in the Entry[].The CPU instructions required to resize a HashMap are greater than what is required by String-Builder or StringBuffer resizing due to the rehashing of the Entry[] elements.

In Figure 6-18, you can see a row for java.util.HashMap\$Entry[]. For this entry you can see there are 67 allocated objects, and 37 of them are live at the time of the profile snapshot. This suggests that 37/67, about 55%, are still live. That also suggests 45% of those Entry[] objects that had been allocated have been garbage collected. In other words, the HashMaps are experiencing resizing. Notice that the total bytes consumed by HashMap.Entry[] objects is much less than those consumed by char[] objects. This suggests the impact of eliding the HashMap resizing is likely to be less than the impact realized from eliding the StringBuilder resizing.

Figure 6-22 shows the allocation stack traces for HashMap.Entry[]. Here you can see some of those HashMap.Entry[] allocations result from a HashMap. resize(int) method call. In addition, you can see the no argument HashMap constructor is being used, which also allocates a HashMap.Entry[].

Since this example program populates 50 different HashMaps with a total of 2,000,000 fictitious records, each of those 50 HashMaps hold about 2,000,000 / 50 = 40,000 records. Obviously, 40,000 is much greater than the default size of 16 used by the no argument HashMap constructor. Using the default load factor of .75, and the fact that each of the 50 HashMap holds 40,000 records, you can determine a size for the HashMaps so they will not resize (40,000 / .75 = ~ 53,334). Or simply passing the total number of records to store divided by the number of states, divided by the default load factor, i.e., (2,000,000 / 50) / .75, to the HashMap constructor that holds the records. Following is the modified source code for TaxPayerBailoutDbImpl. java that elides HashMap resizing:

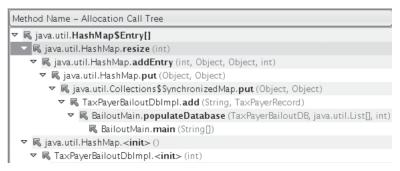


Figure 6-22 HashMap.Entry[] allocation stack traces

In this example program, both StringBuilder and HashMap resizing occur during the initialization phase of the program, the phase of the program that populates a Map of Maps with fictitious, randomly generated tax payer records. Hence, to measure the performance impact of eliding the StringBuilder and HashMap resizing, the initialization phase of this program has been instrumented with a time stamp at the beginning of the program and after the Map of Maps has been populated. A modified version of this example program, one that uses the no argument HashMap constructor, calculates and reports the time it takes to populate the HashMaps with 2,000,000 records, can be found in Appendix B in the section "First Resizing Variant."

When this variant of the program is run on a Sun SPARC Enterprise T5120 Server configured with 64 virtual processors (the same value as that returned by the Java API Runtime.availableProcessors()), the amount of time it takes to complete the initialization phase is 48.286 seconds.

Tip

Since the populating of records is single threaded and the Sun SPARC Enterprise T5120 Server has a 1.2GHz clock rate, a processor with a smaller number of cores with a higher clock rate will likely report a shorter duration time needed to populate the 2,000,000 records in the HashMaps.

Updating this program variant with the changes described in this section to address both StringBuilder and HashMap resizing and running on the same Ultra-SPARC T5120 system with the same JVM command line options reports it takes 46.019 seconds to complete its initialization phase. That's about a 5% improvement in elapsed time. The source code for this variant can be found in Appendix B in the section "Second Resizing Variant." Applying the data resizing strategy reduces the application's path length, the total number of CPU instructions required to execute the program, and potentially more efficient use of CPU cycles due to fewer possibilities of CPU cache misses as a result of frequently accessed data structure fields being laid out in memory next to each other.

You may have noticed that the initialization phase in this program is single threaded. But the system it is being executed on has a CPU that is multicore and multithreaded per core. The Sun SPARC Enterprise T5120 Server this program is executing on has 8 cores, and 8 hardware threads per core. It is a chip multithreading type of CPU chip, CMT for short. In other words, 8 cores and 8 hardware threads per core means it has 64 virtual processors. That also means the Java API, System.availableProcessors(), returns a value of 64. A next step to improve the performance of the initialization phase of this program is to refactor it to utilize all of those 64 virtual processors. This is the topic of the next section.

Increasing Parallelism

Modern CPU architectures have brought multiple cores and multiple hardware execution threads to developer desktops. This means there are more CPU resources available to do additional work. However, to take advantage of those additional CPU resources, programs executed on them must be able to do work in parallel. In other words, those programs need to be constructed or designed in a multithreaded manner to take advantage of the additional hardware threads.

Java applications that are single threaded cannot take advantage of additional hardware threads on modern CPU architectures. Those applications must be refactored to be multithreaded to do their work in parallel. In addition, many Java applications have single-threaded phases, or operations, especially initialization or startup phases. Therefore, many Java applications can improve initialization or startup performance by doing tasks in parallel, that is, making use of multiple threads at the same time.

The example program used in the previous sections "Lock Contention" and "Data Structure Resizing" has a single-threaded initialization phase where random fictitious tax payer records are created and added to a Java Map. This single-threaded initialization phase could be refactored to being multithreaded. The single-threaded form, as it was run in the "Lock Contention" and "Data Structure Resizing" sections, when run on the same Sun SPARC Enterprise T5120 Server, reports it takes about 45 to 48 seconds for the initialization phase to complete. Since there are 64 virtual processors on an a Sun SPARC Enterprise T5120 Server, 63 of those 64 virtual processors are idle doing little or no work during the initialization phase. Therefore, if the initialization phase could be refactored to utilize those additional 63 virtual processors, the elapsed time it takes to execute the initialization phase should be significantly less.

The key to being able to refactor single-threaded phases of a program to be multithreaded is constrained by the program's logic. If there is a loop of execution involved, and much of the work performed within that loop is independent of what happens within each loop iteration, it may be a good candidate to be refactored into a multithreaded version. In the case of the fictitious tax payer program, Map records are added to a ConcurrentMap. Since a ConcurrentMap can handle multiple threads adding records to it and the records can be created independently of each other, the work performed in the single-threaded loop can be broken up and spread among multiple threads. With a Sun SPARC Enterprise T5120 Server that has 64 virtual processors, the work that is being done in the single-threaded loop could be spread across those 64 virtual processors.

Here is the core part of the single-threaded loop logic (full implementation can be found in Appendix B in the section "Increasing Parallelism Single-Threaded Implementation"):

```
// allocate the database
TaxPayerBailoutDB db = new TaxPayerBailoutDbImpl(dbSize);
// allocate list to hold tax payer names
List<String>[] taxPayerList = new ArrayList[numberOfThreads];
for (int i = 0; i < numberOfThreads; i++) {</pre>
    taxPayerList[i] = new ArrayList<String>(taxPayerListSize);
}
// populate the database and tax payer list with random records
populateDatabase(db, taxPayerList, dbSize);
private static void populateDatabase(TaxPayerBailoutDB db,
                                      List<String>[] taxPayerIdList,
                                      int dbSize) {
    for (int i = 0; i < dbSize; i++) {
        // make random tax payer id and record
        String key = getRandomTaxPayerId();
        TaxPayerRecord tpr = makeTaxPayerRecord();
        // add tax payer id & record to database
        db.add(key, tpr);
        // add tax payer id to to tax payer list
        int index = i % taxPayerIdList.length;
        taxPayerIdList[index].add(key);
    }
}
```

The core part of refactoring the for/loop to be multithreaded results in creating a Runnable, or Callable, along with an ExecutorService to execute the Runnables or Callables in addition to ensuring the implementation of a TaxPayer-BailoutDB and taxPayerIdList are thread safe. That is, the data they hold will not be corrupted as a result of having multiple threads writing data to them simultaneously. Following are segments of source code that contain the most relevant parts to the multithreaded refactoring (full implementation can be found in Appendix B in the section "Increasing Parallelism Multithreaded Implementation"):

```
// allocate the database
TaxPayerBailoutDB db = new TaxPayerBailoutDbImpl(dbSize);
List<String>[] taxPayerList = new List[numberOfThreads]:
for (int i = 0; i < numberOfThreads; i++) {</pre>
    taxPayerList[i] =
            Collections.synchronizedList(
                new ArrayList<String>(taxPayerListSize));
}
// create a pool of executors to execute some Callables
int numberOfThreads = System.availableProcessors():
ExecutorService pool =
    Executors.newFixedThreadPool(numberOfThreads):
Callable<DbInitializerFuture>[] dbCallables =
    new DbInitializer[numberOfThreads];
for (int i = 0; i < dbCallables.length; i++) {</pre>
    dbCallables[i] =
        new DbInitializer(db, taxPayerList, dbSize/numberOfThreads);
}
// start all db initializer threads running
Set<Future<DbInitializerFuture>> dbSet =
     new HashSet<Future<DbInitializerFuture>>():
for (int i = 0; i < dbCallables.length; i++) {</pre>
    Callable<DbInitializerFuture> callable = dbCallables[i];
    Future<DbInitializerFuture> future = pool.submit(callable);
    dbSet.add(future);
}
// A Callable that will execute multi-threaded db initialization
public class DbInitializer implements Callable<DbInitializerFuture> {
    private TaxPayerBailoutDB db;
    private List<String>[] taxPayerList;
    private int recordsToCreate;
    public DbInitializer(TaxPayerBailoutDB db,
                         List<String>[] taxPayerList,
                         int recordsToCreate) {
        this.db = db;
        this.taxPayerList = taxPayerList;
        this.recordsToCreate = recordsToCreate;
    }
    @Override
    public DbInitializerFuture call() throws Exception {
        return BailoutMain.populateDatabase(db, taxPayerList,
                                             recordsToCreate);
    }
}
static DbInitializerFuture populateDatabase(TaxPayerBailoutDB db,
                                    List<String>[] taxPayerIdList.
                                    int dbSize) {
    for (int i = 0; i < dbSize; i++) {
        String key = getRandomTaxPayerId();
        TaxPayerRecord tpr = makeTaxPayerRecord();
        db.add(key, tpr);
```

```
int index = i % taxPayerIdList.length;
    taxPayerIdList[index].add(key);
}
DbInitializerFuture future = new DbInitializerFuture();
future.addToRecordsCreated(dbSize);
return future;
```

After applying the refactoring to make the initialization phase multithreaded by dividing up the number of records to be added to the Map to run in 64 threads rather than 1 thread, the time it takes to perform the initialization phase drops from about 45 seconds to about 3 seconds on the Sun SPARC Enterprise T5120 Server. A higher clock rate dual or quad core desktop system may not observe as much of an improvement. For example, the author's dual core desktop system realized about a 4 second improvement, 16 seconds down to about 12. The larger the number of virtual processors that additional parallel work can be spread among, the greater the potential performance improvement.

This simple example illustrates the potential benefit of being able to take advantage of additional virtual processors on a system that may be idle for some phase of an application by making that phase multithreaded.

High CPU Utilization

Sometimes an application simply cannot meet service level performance or scalability agreements even though performance efforts have reduced system CPU utilization, have addressed lock contention, and other optimization opportunities have been addressed. In such cases, doing an analysis of the program logic and the algorithms used is the direction to take. Method profilers such as the Performance Analyzer or NetBeans Profilers do a good job at collecting information about where in general an application spends most of its time.

The Performance Analyzer's Call Tree tab is good at providing an application's hottest use case by showing the call stack trees. This information can be leveraged to answer questions in a more abstract way, such as how long does it take the application to perform a unit of work, or perform a transaction, use case, and so on so long as the person looking at the profile has sufficient understanding of the implementation to be able to map a method entry point as the beginning of a unit of work, beginning of a transaction, use case, and so on. Being able to analyze the profile in this way provides the opportunity to step back, look at a higher level, and ask questions such as whether the algorithms and data structures being used are the most optimal or are there any alternative algorithms or data structures that might yield better performance or scalability. Often the tendency when analyzing profiles is to focus primarily on the methods that consume the most time in an exclusive metric kind of way, that is, focusing only on the contents of a method rather than at a higher level unit of work, transaction, use case, and so on.

}

Functions Callers-Callee	s Call Tree	Source Di	sassembly	Timeline	Experiments
sec. 16 32 48	64 80 96	112 128	144 160	176 192	208 224
Ex 1			1.2		
	1				
1.51					
1.52				-	····
1.53	1000-0100-00				- 111 - 111 - 11
1.54		wait the		· · · · · ·	

Figure 6-23 Performance analyzer timeline view

Other Useful Analyzer Tips

Another useful strategy to employ when using the Performance Analyzer is to look at the Timeline view in the Performance Analyzer GUI (see Figure 6-23).

The Timeline view provides a listing of all threads, one in each row of the listing, that executed during the time when the profile was collected. At the top of the Timeline view is a timeline of seconds that have passed since the initiation of the collection of the profile. If the recording of the profiling data is enabled at Java application launch time, then the timeline contains data since the launching of the Java application. For each horizontal row, a thread within the application, a unique color is used to distinguish the method the application was executing in at the time of the sample. Selecting a thread, one of the rows within a colored area shows the call stack, their method names in the Call Stack for Selected Event panel, executing at the time the sample was taken. Figure 6-24 is a screenshot of the Call Stack for Selected Event panel for the selected thread, thread 1.2 in Figure 6-23.

Hence, by looking at the timeline, you can determine which threads are executing in the program at any particular point in time. This can be useful when looking for opportunities to multithread single-threaded phases or operations in an application. Figure 6-23, shows the single-threaded program variant presented in the "Increasing Parallelism" section earlier in the chapter. In Figure 6-23, you can see from the timeline, from about 16 seconds to a little past 64 seconds, the thread labeled as Thread 1.2, is the only thread that appears to be executing. The timeline

> Call Stack for Selected Event java.util.Random.nextlnt(int) + 0x72067E4 BailoutMain.getRandomCity() + 0x72067E88 BailoutMain.makeTaxPayerRecord() + 0x2A21E283 BailoutMain.populateDatabase(TaxPayerBailoutDB, java BailoutMain.main(java.lang.String[]) + 0x72067E88

Figure 6-24 Performance analyzer's call stack for selected event panel

in Figure 6-23, suggests the program may be executing its initialization or beginning phase as a single threaded. Figure 6-24 shows a Call Stack for the Selected Event after clicking in the region of Thread 1.2 between the timeline of 16 seconds and 64 seconds. Figure 6-24 shows the call stack that's being executed during the selected thread and selected timeline sample. As you can see in Figure 6-24, a method by the name BailoutMain.populateDatabase() is being called. This is the method identified in the "Increasing Parallelism" section earlier in the chapter as one that could be multithreaded. Hence, this illustrates how you can use the Performance Analyzer to identify areas or phases of an application that could benefit from parallelism.

Another useful tip when using the Timeline view is make note of the range of seconds for some time period of interest that has caught your attention in the timeline. Then use the filtering capability to narrow the profile data loaded by the Analyzer GUI. After applying the filter, the Functions and Callers-Callees views show data only for the filtered range. In other words, filtering allows you to focus exclusively on the profile data collected within the period of interest. To illustrate with an example, in Figure 6-23, Thread 1.2 between 16 and 64 seconds is the only thread executing. To narrow the focus of the collected profile data to that particular time range, the Analyzer can be configured to load only the profile data between 16 and 64 seconds using the View > Filter Data menu and specifying 16-64 samples in the Filter Data form's Samples field as shown in Figure 6-25.

Filtering allows for the ability to eliminate data collected outside an area of interest, which leads to more accurate analysis since only the data of interest is being presented.

	Ľ	🔄 Filter Dat	a	E
Simple Advanced				
Experiments:		<u>1</u> . Samples:	16-64 (100.0% of total 155, i	Select All Samples
		<u>2</u> . Threads:		Select All Threads
		<u>3</u> . LWPs:	all (all)	Select All LWPs
		<u>4</u> . CPUs:	(data not recorded) (data not reco	Select All CPUs
Select All Clear	<u>r</u> All Reyerse]		
Enable Selected	Disable Selected]		
		ок дл	oply De <u>f</u> ault	<u>C</u> lose <u>H</u> elp

Figure 6-25 Filtering the range of samples to view in performance analyzer

There are many additional features of the Performance Analyzer, but this chapter presents those likely to be the most useful when profiling and analyzing Java applications. Additional details on using Performance Analyzer for profiling Java applications, including the Java EE application, can be found at the Performance Analyzer product Web site: http://www.oracle.com/technetwork/server-storage/solarisstudio/ overview/index.html.

Bibliography

Keegan, Patrick, et al., *NetBeans IDE field guide: developing desktop, web, enterprise, and mobile applications,* 2nd Edition. Sun Microsystems, Inc., Santa Clara, CA, 2006.

Oracle Solaris Studio 12.2: Performance Analyzer. Oracle Corporation. http://dlc.sun. com/pdf/821-1379/821-1379.pdf.

JSR-133: Java Memory Model and Thread Specification. JSR-133 Expert Group. http://jcp.org/en/jsr/summary?id=133.

The Java Memory Model. Dr. Bill Pugh. http://www.cs.umd.edu/~pugh/java/memoryModel/.

This page intentionally left blank

Index

: (colon), keyword delimiter, 182 * (asterisk), wildcard character, 44 \ (backslash), line termination character, 181 - (dash) option, 181 ! (exclamation point) keyword, 182 % (percent sign) keyword, 182 + (plus sign) keyword, 182 . (period) keyword, 182 32-bit runtime environment vs. 64-bit, 260–261

A

α (alpha), 351–353 A keyword, 182 -A option, collect tool, 163 Acceptor threads, monitoring and tuning, 414-417 acceptor-thread property, 415 Access logging, best practices, 446–450 Accessing XML documents, 455, 458–459 Adaptive heap sizing description, 104-105 disabling, 105, 309–311 enabling/disabling, 558 HotSpot VM, 104-105, 558 policy, printing, 563 throughput, tuning, 309–311 Adaptive tuning. See HotSpot VM adaptive tuning. Administration console, monitoring server applications, 383-384 Aggressive optimization, 568–569 Aging statistics, 145–146

Algorithms, increasing efficiency, 211–212 Allocated objects, profiling, 205 Allocation, HotSpot VM garbage collectors, 91 Allocations tracked, specifying, 204 Alpha (α), 351–353 Analyzer, definition, 158 APIs. See also JPA (Java Persistence API). DOM, 459-460 JAXB (Java API for XML Binding), 454, 469 - 470JAXP (Java API for XML Processing), 454, 457 showing/hiding, 168 System.currentTimeMillis API. 328-329 System.nanoTime API, 328-329 for XML documents, selecting, 468-471 Application performance ideal CPU utilization, 15 improving with network I/O utilization, 45 Application server monitoring disk I/O, 395-398 external systems, 392-395 with GlassFish administration console, 383-384 asadmin CLI, 386-388 JConsole, 384-386 overview, 382 VisualVM, 384-386 monitoring resource pools, 398-399 overview, 382 subsystems JVM, 388-389 network I/O, 390-392

Application server monitoring (continued) thread dumps, 389-390 tuning resource pools, 398–399 Application threads, isolating, 25, 27 Applications. See also Benchmarking multitiered applications; Benchmarking Web applications; Java applications. concurrent run time, printing, 564 developing. See Software development. JMX, configuring, 135-137 startup time, decreasing, 68 stop time, printing, 563 Archiving artifacts, 163 asadmin CLI, monitoring server applications, 386-388 Asterisk (*), wildcard character, 44 Asynchronous benchmarks, 381 Asynchronous requests, benchmarking, 360 Attach Mode, specifying, 193–194 Attributed time, definition, 158 Availability performance metrics, calculating, 365-366 service, benchmarking, 359 tuning the JVM, 255-256 Average age, profiling, 206 Averages, calculating, 349

B

Backedge counters, 95-96 Backslash (\), line termination character, 181 Bandwidth, monitoring, 44 Barriers, memory, 234 Bean caches, monitoring and tuning, 514–520 Bean pools, monitoring and tuning, 514–520 Benchmarking. See also Experiments; Statistics. compilation activity, eliminating, 333–334 deoptimization, 340-345 EJB best practices, 522 elapsed time, calculating, 328-329 garbage collection pauses, 327–328 inlining methods, 335-339 micro-benchmarks, creating, 345-346 optimizing away dead code, 329–335 warm-ups, 324-327, 333-334 Web services, 473-476 Benchmarking multitiered applications. See also Applications. challenges asynchronous requests, 360 external dependencies, 360 firewalls, 360 nature of enterprise applications, 358 payload sizes, 359 secure interactions, 359 service availability, 359 session maintenance, 359 user scaling, 358

variety of client types, 359 vertical and horizontal scaling, 358, 377 enterprise considerations availability metrics, calculating, 365-366 cycle time, 365 injection rate, 365 Markov chains, 362-366 micro-benchmarks, developing, 361-362 system boundaries, defining, 360-361 think time, 364 user interaction modeling, 362-366 Little's Law verification, 372-374 maximum number of concurrent clients, 372 - 374performance metrics, calculating availability, 365-366 page view, 366-367 requests, 366 response time, 368-369 round-trip time, 366 think time, 366 throughput, 369-370 user transactions, 366, 367-368 running the benchmark asynchronously, 381 isolating the SUT, 378-379 ramp down time, 380 ramp up time, 380 repeatability, 380-381 resource monitoring, 379-380 statistical methods, 381-382 steady state time, 380 scalability analysis, 377-378 hybrid, 377 user scaling, 358 vertical and horizontal scaling, 358, 377 scalability analysis, 377-378 scaling the benchmark, 370-372 SUT (System Under Test), isolating, 360-361, 378-379 think time benchmarking, 374-377 calculating, 366 definition, 366 enterprise considerations, 364 Benchmarking Web applications See also Applications, 446-450 best practices access logging, 446–450 accessing JavaBean components, 434-436 bean, locating or instantiating, 432-434 compression, 440-443 content caching, 439-443 context listeners, 427-429 distributed caches, 439-443 EL (expression language), 434-436 HTTP compression, 436-438

HTTP Server File Cache, 445–450 JSP. 427-438 JSP include mechanism, 429-430 log file aggregation, 450 object size vs. cost, 444 overview, 427 serialization, 440-443 servlets, 427-438 session persistence, 443-445 trimming whitespaces, 430-431 tuning the file cache, 446 overview, 404–405 Web container components, GlassFish Covote connector, 407 GlassFish, 406-407 Grizzly connector, 406-407 HTTP connector, 406-407 overview, 405-406 servlet engines, 407-408 Web container monitoring and tuning configuration settings, 408-409 development mode, 408-409 garbage collection, 411 HTTP service, 412 JIT compiler tuning, 410 JVM tuning, 410-412 overview, 408 page freshness, checking, 409 production mode, 408-409 security manager, 409-410 Web container monitoring and tuning, HTTP listener acceptor threads, 414-417 connection queues, 414-417 elements to be monitored, 412 individual applications, 420-427 keep alive, 414-417 request processing, 418-420 request response codes, 419 thread pools, 412-414 Best practices benchmarking Web applications access logging, 446-450 accessing JavaBean components, 434-436 bean, locating or instantiating, 432-434 compression, 440-443 content caching, 439-443 context listeners, 427-429 distributed caches, 439-443 EL (expression language), 434–436 HTTP compression, 436-438 HTTP Server File Cache, 445-450 JSP, 427-438 JSP include mechanism, 429-430 log file aggregation, 450 object size vs. cost, 444 overview, 427 serialization, 440-443

servlets, 427-438 session persistence, 443-445 trimming whitespaces, 430-431 tuning the file cache, 446 JPA (Java Persistence API) bulk updates, 548-549 connection pooling, 546-548 database locking strategies, 549 data-fetching strategy, 544-546 dynamic queries, 541 inheritance, 550 JPA Query Language queries, 540-543 named native queries, 541 named queries, 541 native queries, 542 query results cache, 543-544 reads without transactions, 550 Web service performance binary payload, 486-495 catalog file locations, 502-503 client performance, 502-503 Fast Infoset, 499-501 HTTP compression, 501-502 MTOM (Message Transmission Optimization Mechanism), 487-495 overview, 486 Provider interface, 495-498 SOAP messages, 499-501 XML documents, 492 XML documents as attachments, 492–495 Best practices, EJB (Enterprise JavaBeans) beans, locating or instantiating, 432-434 benchmarking, 522 EJB 2.1 cache static resource references, 524-526 coarse-grained access, 529-530 control serialization, 523-524 database locking strategies, 532-533 EJB Query Language, 533-535 lazy loading, 530-532 local vs. remote interfaces, 526-528 optimistic locking, 532-533 pessimistic locking, 532-533 prefetching, 530-532 read-only entity beans, 535-536 Session Façade pattern, 529-530 transaction attributes, choosing, 523 transactions, container managed vs. bean managed, 522-523 EJB 3.0 business method interceptors, 537-540 compatibility with EJB 2.1, 536-537 Biased locking, enabling, 569 Binary heap dumps, 140 Binary XML payload, Web service performance best practices, 486-495 Blocked thread state, 74 Blocking vs. nonblocking sockets, 45

Bootstrap class loader, 65 Bottom up software development, 7–8 buffer-size-bytes property, 415 Bulk updates, JPA best practices, 548–549 Bump-the-pointer technique, 85 Business interface, 506–507 Business method interceptors, 537–540 Bytecode analysis, JIT compilers, 96–97 Bytecode verification, 66–67

С

C++ heap management, 76-77 Cache static resource references, 524-526 calibrate.sh script, 196-197 Call stack trees, displaying, 246 Call stacks, attributed time, 174–175 Call Tree tab, 169-171, 246 Call trees, 157–158, 170–171 Caller-callee relationships, 158, 172-174 Callers-callees, monitoring System CPU usage, 218 - 221callers-callees command, 184 Callers-Callees tab, 169-170, 172-174 Callers-Callees tables, printing, 184–185 Card tables, 82–83 Catalog file locations, Web service performance best practices, 502-503 Catalog resolvers, 463-464 Catching exceptions, 70–71 checkInterval property, 409 Chrome, Developer Tools for, 363 Class data sharing, 65, 67-68 Class Hierarchy Analysis, 94-95 Class level interceptor methods, 538-539 Class loader. See also HotSpot VM Runtime, class loading. delegation, 65 time, monitoring, 144 Class metadata, 66 Classes. See also specific classes. uninitialized, 98 unloaded, 98 Client JIT, 97 Client performance, Web service performance best practices, 502-503 Client runtime environment vs. server, 260 Client types, benchmarking, 359 Clock cycles. See CPU, cycles. Clock cycles per CPU instruction (CPI), 15, 211 - 212cmetrics command, 186 CMS (Concurrent Mark-Sweep GC) collection cycle, initiating, 298-303 concurrent collection, enabling, 561 incremental mode, 561 incremental pacing, 562 overview, 88-90 pause time tuning, 305-306

remarks, scavenging before, 560 sample output, 113-114 throughput, tuning, 307-308 tuning latency/responsiveness, 287-289, 298 - 303Coarse-grained access, EJB best practices, 529 - 530collect tool, 158, 162-164 Colon (:), keyword delimiter, 182 Command line flags, printing, 571 Command line names, printing, 572 -command option, 181 Common subexpression elimination, 93 Compilation activity, eliminating, 333-334 JIT compilers, 93 policy, JIT compilers, 95-96 Compile time, monitoring, 144 Compiler structure, JIT compilers, 93 compressableMimeType property, 438 Compressed oops, 57, 554 Compression best practices, 440-443 GlassFish server, 436–438 HTTP, 436-438 Compression property, 438 compressionMinSize property, 438 Concurrent collection, enabling, 560 Concurrent garbage collection, sample output, 115 - 117Concurrent marking phase, 88 Concurrent Mark-Sweep GC (CMS). See CMS (Concurrent Mark-Sweep GC). Concurrent mode failure, 117 Concurrent permanent generation garbage collection, 304-305 Concurrent sweeping phase, 89 CONDVAR_WAIT statement, 74 Confidence intervals, calculating, 350–351 Configuring remote systems for profiling, 196-197 Connection pooling, JPA best practices, 546–548 Connection queues, monitoring and tuning, 414 - 417Constant folding, 93 Contended operations, 71-72 Content caching, best practices, 439-443 Context listeners, best practices, 427-429 Context switching, monitoring, 37 Control flow representation, JIT compilers, 98 - 100Control serialization, EJB best practices, 523-524 Copying collectors, 85 corestat tool aggregating instruction counts, 52 downloading, 52 monitoring CPU utilization, SPARC T-series, 52count5xx-count attribute, 419

count200-count attribute, 419

count302-count attribute. 419 count304-count attribute. 419 count404-count attribute, 419 countconnections-count attribute, 417 counthits-count attribute, 417 countoverflows-count attribute, 416 countgueued-count attribute, 416 countqueued*minuteaverage-count attribute, 416 countrefusals-count attribute, 417 countreguests-count attribute, 419 counttimeouts-count attribute, 417 Coyote connector, 407 CPI (clock cycles per CPU instruction), 15, 211–212 CPU architecture, choosing, 9-10. See also specific architectures. cache efficiency, 57 counters, collecting, 163-164 cycles CPI (clock cycles per CPU instruction), 15 IPC (CPU instructions per clock cycle), 15 monitoring, 14-16. See also Monitoring CPU utilization. monitoring context switching, 39 stalls. 15 waiting for data, 15 performance counters listing, 50 monitoring, 49-50 scheduler's run queue, monitoring Linux, 31-32 overview, 28-29 Solaris. 31 Windows, 29-31 utilization. See also Monitoring CPU utilization. application performance, ideal situation for, 15 definition, 15 high, identifying, 246 scalability, ideal situation for, 15 system CPU, 15 user CPU, 15 CPU instructions per clock cycle (IPC), 15 cpubar tool. See also iobar tool. monitoring CPU utilization, 21-24 monitoring memory utilization, 34-35 monitoring run queue depth, 31 cpustat tool listing CPU performance counters, 50 monitoring CPU performance counters, 49–50 monitoring CPU utilization, SPARC T-series, monitoring instructions per hardware thread, 52cputrack tool listing CPU performance counters, 50 monitoring CPU performance counters, 49-50

Criteria for performance, 2–3. *See also* Metrics. csingle command, 185–186 currentthreadsbusy-count attribute, 414

D

-d option, collect tool, 163 -d64 option, 554 Dash (-) option, 181 Data structure resizing identifying, 235 Java collections, 238 overview, 235 StringBuffer, 235-238 StringBuilder, 235-238 Database locking strategies EJB best practices, 532–533 JPA best practices, 549 Data-fetching strategy, JPA best practices, 544 - 546Date and time stamps monitoring garbage collection, 117-119 printing, 266, 562 dateTime schema, effects on Web service performance, 481-482 Dead code, optimizing away, 329-335 Deadlocks. 80 Debug VM, 69 Debugging alternative interface, enabling, 568 log files, dumping, 79 threads, 74-75 VMError class, 79 -XX:OnError,79 Default interceptor methods, 538 DefaultServlet servlet engine, 408 DefNew garbage collector, 111, 264 Degrees of freedom, 351–353 Deoptimization, 95, 96-97, 340-345 Deployment model, choosing multiple JVM deployment, 258-259 overview, 259 single JVM deployment, 258 Destroying threads, 73–74 DestroyJavaVM method, 62-63 DetachCurrentThread method, 60 Development mode, Web containers, 408–409 Disassembly tab, 169-170 Disk I/O utilization. See Monitoring disk I/O. Disks, formatting, 49 Distributed caches, best practices, 439–443 DocumentBuilder class, creating, 455-456 DocumentBuilderFactory class, 456 DOM APIs modifying XML documents, 459-460 XML document performance, 469–470 DTD (document type definition), external subsets, 462 - 464Dynamic queries, JPA best practices, 541

Е

e keyword, 182 EclipseLink session cache, monitoring and tuning, 519 - 520Eden space description, 83-85 size, compared to survivor space, 290-291, 556 utilization, monitoring, 143, 144 Edge cases, tuning, 316 EJB (Enterprise JavaBeans). See also NetBeans. Business interface, 506-507 components, 505-506 Home interface, 506-507 message driven beans, 505-506 optimistic locking, 521 persistent entities, 505-506 programming model, 506-507 session beans, 505–506 stateful session beans, 506 stateless session beans, 506 transaction isolation levels, 521-522 EJB (Enterprise JavaBeans), best practices beans, locating or instantiating, 432-434 benchmarking, 522 EJB 2.1 cache static resource references, 524-526 coarse-grained access, 529-530 control serialization, 523-524 database locking strategies, 532-533 EJB Query Language, 533–535 lazy loading, 530-532 local vs. remote interfaces, 526-528 optimistic locking, 532-533 pessimistic locking, 532-533 prefetching, 530-532 read-only entity beans, 535-536 Session Façade pattern, 529-530 transaction attributes, choosing, 523 transactions, container managed vs. bean managed, 522-523 EJB 3.0 business method interceptors, 537-540 compatibility with EJB 2.1, 536-537 EJB container, monitoring and tuning bean caches, 514-520 bean pools, 514–520 EclipseLink session cache, 519-520 entity bean caches, 516 invocation patterns, 512 overview, 511 Ready Cache, 516–517 stateful session bean caches, 516 thread pool, 512-514 Transactional Cache, 516–517 EJB Query Language, best practices, 533–535 EL (expression language), best practices, 434-436 Elapsed time calculating, 328-329

monitoring garbage collection, 114 Endpoint implementation, effects on Web service performance, 483-484 Entering a Java monitor, 71-72 Enterprise applications, profiling, 399-400 Entity bean caches, monitoring and tuning, 516 Entity resolvers, 462-464 Ergonomics defaults, printing, 102-103 definition, 100 Java 1.4.2 defaults, 101 Java 5 defaults, 101-103 Java 6 Update 18 defaults, 103-104 server-class machines, 101-103 er_print tool. See also Printing, experiment profiles. : (colon), keyword delimiter, 182 \ (backslash), line termination character, 181 - (dash) option, 181 ! (exclamation point) keyword, 182 % (percent sign) keyword, 182 + (plus sign) keyword, 182 . (period) keyword, 182 A keyword, 182 abbreviations, 181 callers-callees command, 184 cmetrics command, 186 -command option, 181 csingle command, 185-186 definition, 158 e keyword, 182 er_print_metric_list command, 183 filters command, 186-187 i keyword, 182 limit command, 183-184 lock keyword, 182 metric keywords, 182-184 outfile command, 187 -script option, 181 scripting, 180, 187-189 sort command, 183 splitting commands, 181 syntax, 180-181 system keyword, 182 user keyword, 182 -V option, 181 viewmode command, 187 er_print_metric_list command, 183 Error checking, XML documents, 460 Error handling, 568 Escape analysis, enabling, 569 Even Faster Web Sites, 404 Event tab, 168-169 Exception handling, 70-71 Exclamation point (!) keyword, 182 Exclusive time definition, 158, 160 displaying, 176 Exiting a Java monitor, 71–72

Experiment files creating, 163 opening, 168 specifying a directory for, 163 Experiments. See also Benchmarking; Monitoring; Performance Analyzer, experiments; Profiles; Profiling; Tuning. definition, 158 designing, 347-348 Experiments tab, 170 Expert mode, 178 Explicit garbage collection monitoring, 121 tuning latency/responsiveness, 303-304 Expression language (EL), best practices, 434-436 External dependencies, benchmarking, 360

\mathbf{F}

Factory lookup, 456–457 Factory objects, reusing, 457 Fast allocation, HotSpot VM garbage collectors, 85 Fast Infoset Web service performance best practices, 499–501 Fast-path code, synchronization, 72 Fatal error handling, 78–80

FetchType, 544-546 File cache tuning, best practices, 446 Filtering data data presentation, 168, 179-180, 248-249 printing experiment profiles, 186-187 Filters, definition, 158 filters command, 186-187 Firebug plug-in, 363 Firewalls, benchmarking, 360 Footprint. See Memory footprint. format command, 49 Fragmentation issues, garbage collection, 90 Full garbage collection. See also Major garbage collection. definition, 85 monitoring, 109-110, 112-113 sample output, 112 scavenging young generation space, 110, 561 tuning latency/responsiveness, 286 Full Identity Map option, 509 Functions tab, 169-170, 171-174

G

G1 GC, 90–91
Garbage collection. See also HotSpot VM garbage collectors.
definition, 159
GlassFish server, 411–412
logging results, 562
monitoring. See Monitoring garbage collection.

old generation, enabling, 558 pauses, benchmarking, 327-328 pausing for swapping, 32 stop-the-world, 76, 558 tuning latency/responsiveness, activities affecting, 278-279 Web containers, 411 Garbage collection reports adaptive size policy, 563 application concurrent run time, 564 application stop time, 563 date and time stamps, printing, 562 detailed, enabling, 562 enabling, 562 safepoint statistics, 564 tenuring statistics, 563 Garbage collection threads, 75 Garbage collectors. See also HotSpot VM garbage collectors. tuning choosing, 261-262 command line options, 263-267 date stamp, printing, 266 directing output to a file, 264 latency, 262 logging, 263-267 memory footprint, 262 OutOfMemoryError, 273-274 performance attributes, 262-263 principles of, 263 safepoint pauses, 267 statistics, printing, 264 throughput, 262, 308-311 time stamp, printing, 264, 266 Garbage-First GC, 90-91 GC time, monitoring, 144 GCHisto tool, 121-125 Generational garbage collection. See HotSpot VM garbage collectors, generational. Generations, NetBeans Profiler, 206–207 getElementsByTagName method, 459 getElementsByTagNameNS method, 459 GlassFish server access logging, 447 application server monitoring administration console, 383-384 asadmin CLI, 386-388 JConsole, 384-386 overview, 382 VisualVM, 384–386 benchmarking Web container components Coyote connector, 407 GlassFish, 406-407 Grizzly connector, 406-407 HTTP connector, 406–407 servlet engines, 407-408 compression, 436-438 dynamic JSP modification, 408 garbage collection, 411-412

GlassFish server (continued) maximum connections, 407 monitoring Java applications, 150-151 monitoring server applications administration console, 383-384 asadmin CLI, 386-388 JConsole, 384-386 overview, 382 VisualVM, 384–386 RMI server, 411-412 security manager, 410 Web container components Covote connector, 407 GlassFish, 406-407 Grizzly connector, 406-407 HTTP connector, 406-407 overview, 405-406 servlet engines, 407-408 Web containers Covote connector, 407 development mode, 408-409 GlassFish, 406-407 Grizzly connector, 406–407 HTTP connector, 406-407 production mode, 408-409 servlet engines, 407-408 GlassFish Server Open Source Edition. See GlassFish server. GlassFish Web container development mode, 408-409 production mode, 408-409 GMT, adjusting to local time, 118–119 GNOME System Monitor, monitoring CPU utilization, 20-21 gnome-system-monitor command, 20-21 Graph coloring, 94 Graphs panel, 144-145 Grizzly connector, 406-407

Η

-h option, collect tool, 163-164 Handler performance, effects on Web service performance, 484–486 Hard Cache Weak Identity Map option, 510 Hardware threads, SPARC T-series processor, 9-10 hasAttributes method, 459 Heap aggressive options, 569 definition, 159 initial size, configuring, 275-277 in JConsole. See Memory pools. layout, 268-272 live data size, calculating, 274-275 management, C++, 76-77 memory, JConsole, 129 profiling. See Memory profiles. size, specifying, 554-555 size, starting point, 272-274

space, on NUMA systems, 571 space limitation, 57 splitting for garbage collection, 81 utilization, monitoring, 111-113, 114 Heap dumps analyzing with NetBeans Profiler, 209 directory path, specifying, 567-568 enabling on OutOfMemoryError, 567 on OutOfMemoryError, 567 specifying a location for, 80 Heap sizing, adaptive description, 104-105 disabling, 105, 309-311 enabling/disabling, 558 HotSpot VM, 104-105, 558 policy, printing, 563 throughput, tuning, 309-311 High Performance Web Sites, 404 Histogram panel, 145–146 Home interface, 506-507 Horizontal scaling, 358, 377. See also Scaling. Hot locks, isolating, 39-40 HotSpot VM. See also JVM (Java Virtual Machine), tuning. 64-bit version, loading, 554 architectural overview 32-bit vs. 64-bit versions, 57 compressed oops, 57 CPU cache efficiency, 57 garbage collectors, 57 high level architecture, 56-58 Java heap space limitation, 57 memory address limitation, 57 platforms supporting, 58 register spilling, 58 debug VM, 69, 337 launching, 60-62 lock optimization, 37 shutting down, 62-63 HotSpot VM, optimization aggressive, 568-569 for client applications, 553 for server applications, 553 HotSpot VM adaptive tuning adaptive heap sizing enabling/disabling, 558 overview, 104-105 ergonomics defaults, printing, 102-103 definition, 100 Java 1.4.2 defaults, 101 Java 5 defaults, 101–103 Java 6 Update 18 defaults, 103-104 server-class machines, 101-103 heap sizing, disabling, 105 overview, 100 HotSpot VM garbage collectors allocation, 91 bump-the-pointer technique, 85

creating work for, 91 fast allocation, 85 history of, 92 live data size, 91 monitoring. See Monitoring garbage collection. overhead, reducing, 91-92 overview, 80-81 reference updates in old generation, 91 TLABs (Thread-Local Allocation Buffers), 85 HotSpot VM garbage collectors, generational card tables, 82-83 copying collectors, 85 full garbage collection, 85. See also Major garbage collection. generational, 81-83 major garbage collection, 81. See also Full garbage collection; Old generation garbage collection. minor collection. See also Young generation garbage collection. definition, 81 process flow, 84-85 reducing runtime, 82-83 old generation space, 81 permanent generation, 81 premature promotion, 85 promotion, 81 promotion failure, 85 splitting the heap, 81 tenure, 81 weak generational hypothesis, 81 write barriers, 83 young generation collection definition, 81 eden space, 83-85 layout, 83-85 survivor spaces, 84-85 HotSpot VM garbage collectors, types of. See also specific types. CMS (Concurrent Mark-Sweep GC), 88–90 comparison chart, 91 G1 GC, 90-91 Garbage-First GC, 90-91 mark-compact, 86-87 Mostly-Concurrent GC concurrent marking phase, 88 concurrent sweeping phase, 89 definition, 88 disadvantages of, 89-90 enabling, 559 fragmentation issues, 90 initial mark, 88 phases of, 88-89 pre-cleaning phase, 89 remark pause, 88-89 Parallel GC, 87-88 Parallel Old GC, 87-88 Serial GC, 86-87, 92 sliding compacting mark-sweep, 86-87

Throughput GC. See Parallel GC. Train GC, 92 HotSpot VM JIT compilers. See JIT compilers. HotSpot VM Runtime application startup time, decreasing, 68 bytecode verification, 66-67 C++ heap management, 76-77 class data sharing, 67-68 class loading bootstrap class loader, 65 class data sharing, 65 class loader delegation, 65 class metadata, 66 definition. 63 initialization phase, 64 internal data, 66 link phase, 64 load class phase, 64 monitoring, 147-150 phases, 64-65 reasons for, 64 safepoints, 66 type safety, 65-66 command line options, 58-59 developer command line options, 59 exception handling, 70-71 fatal error handling, 78-80 interpreter, 69-70 JNI (Java Native Interface), 77-78 memory footprint cost, reducing, 68 nonstandard command line options, 59 overview, 58 standard command line options, 59 synchronization biased state, 72 concurrency, 71 contended operations, 71-72 entering a Java monitor, 71–72 exiting a Java monitor, 71–72 fast-path code, 72 inflated state, 72 Java monitors, 71-72 mark word, 72 mutual exclusion, 71 neutral state, 72 owning Java monitors, 71-72 races, avoiding, 71-72 slow-path code, 72 stack-loaded state, 72 states, 72 synchronized blocks, 71 uncontended operations, 71 thread management blocked thread state, 74 CONDVAR_WAIT statement, 74 creating threads, 73-74 deadlocks, 80 debugging, 74-75 destroying threads, 73-74

HotSpot VM Runtime (continued) garbage collection threads, 75 internal VM threads, 75 JIT compiler threads, 75 MONITOR_WAIT statement, 74 new thread state, 74 **OBJECT WAIT statement**, 75 overview, 72 periodic task threads, 75 safepoints, 75-76 signal dispatcher thread, 75 thread in Java state, 74 thread in Java vm state, 74 thread states, 74-75 threading model, 72-73 VM operations, 75-76 VM threads, 75 type inference, 67 type verification, 67 VM life cycle, 59–61 HTTP compression best practices, 436-438 Web service performance, best practices, 501-502 HTTP connector, 406-407 HTTP listener, monitoring and tuning acceptor threads, 414-417 connection queues, 414–417 elements to be monitored, 412 individual applications, 420-427 keep alive, 414–417 request processing, 418-420 request response codes, 419 thread pools, 412-414 HTTP Server File Cache, best practices, 445–450 HTTP service, Web containers, 412 Hybrid scalability, 377 Hypothesis tests, 351-354

Ι

i keyword, 182 Identity transformation, 93 include file directive, 429 Inclusive time definition, 158, 160 displaying, 160 Inflated state, synchronization, 72 Inheritance, JPA best practices, 550 init method, 427-429 Initial mark, 88 Initialization phase, 64 Injection rate, benchmarking, 365 Inlined methods benchmarking, 335-339 maximum bytecode size, 567 printing, 566-567 Inlined of functions, 93 Instrumentation, definition, 159

Intermediate representation (IR), 93 Internal class loader data, 66 Internal VM threads, 75 Interpreter adaptive optimization, 70 overview, 69 vs. switch statements, 69 Invocation counters, 95 Involuntary context switching, monitoring, 40-41 I/O, monitoring System CPU usage, 214-218, 221 - 222iobar tool, Solaris, 46-47. See also cpubar tool. iosnoop.d script, 47-48 iostat tool, 46-47 iotop tool, 46-47. See also prstat tool; top tool. IPC (CPU instructions per clock cycle), 15 IR (intermediate representation), 93 Iteration splitting, 99–100

J

Java API for XML Binding (JAXB), 454, 469-470 Java API for XML Processing (JAXP), 454, 457 Java applications. See also Applications. listing, 134 monitoring GlassFish server, 150-151 jstack output, example, 151-153 overview, 150-151 quick lock contention, 151-153 Java collections overview, 238-243 resizing, 238 Java heap. See Heap. Java HotSpot VM. See HotSpot VM. Java monitors, synchronization, 71-72 Java Native Interface (JNI), 77-78 Java Persistence API (JPA). See JPA (Java Persistence API). Java Virtual Machine (JVM). See JVM (Java Virtual Machine), tuning. JavaBean components, accessing with best practices, 434-436 java.util.Random, lock contention hottest methods, displaying, 228-229 replacing with ThreadLocal<Random>, 232 sample code, 593-603, 603-613, 613-624, 624-635 source code, 230 javaw command, 60 javaws command, 60 JAXB (Java API for XML Binding), 454, 469-470 JAXP (Java API for XML Processing), 454, 457 JAX-WS RI (JAX-WS Reference Implementation) stack, 471-473 JConsole. See also VisualGC; VisualVM. heap memory, 129 local monitoring, 127

memory, monitoring, 128-130 memory metrics, 129-130 memory pools, mapping to HotSpot VM spaces, 129monitoring server applications, 384-386 overview, 125-127 remote monitoring, 127-128 tabs, 128-130 JIT compiler reports inlined methods, 566-567 optimization decisions, 567 optimized methods, 565-566 JIT compilers backedge counters, 95-96 batch, 564-565 bytecode analysis, 96-97 class files, 93 Class Hierarchy Analysis, 94-95 Client JIT, 97 common subexpression elimination, 93 compilation, 93 compilation policy, 95-96 compiler structure, 93 constant folding, 93 control flow representation, 98-100 defaults for server-class machines, 101-102 deoptimization, 95, 96-97 future enhancements, 100 graph coloring, 94 in HotSpot VM, 70 identity transformation, 93 inline methods, maximum bytecode size, 567 inlining of functions, 93 invocation counters, 95 IR (intermediate representation), 93 linear scan register allocation, 94 loop optimization, 99-100 machine representation, 93-94 metadata for compiled code, 96-97 method counters, 95 Method Liveness, 96–97 methodDataOop object, 98 monitoring, 146-147 OopMaps tables, 97 optimizations, 93-94 OSRs (On Stack Replacements), 95 overridden methods, detecting, 94-95 overview, 92-94 program dependence graphs, 98-100 register allocation, 94 register tables, 97 running in background, 564-565 Server JIT, 97-98 SSA (single static assignment), 93, 98-100 stack location tables, 97 superword, 99-100 threads, 75 tiered compilation, 565 tuning Web containers, 410

uncommon traps, 96-97, 98-100 uninitialized classes, 98 unloaded classes, 98 JMeter tool, 363 JMX applications, configuring, 135-137 JNI (Java Native Interface), 77-78 JNI CreateJavaVM method, 61-62 JOINED inheritance, 550 JPA (Java Persistence API) best practices bulk updates, 548-549 connection pooling, 546-548 database locking strategies, 549 data-fetching strategy, 544-546 dynamic queries, 541 inheritance, 550 JPA Query Language queries, 540–543 named native queries, 541 named queries, 541 native gueries, 542 query results cache, 543–544 reads without transactions, 550 L2 (level two) cache configuring, 509-511 default type, 511 Full Identity Map option, 509 Hard Cache Weak Identity Map option, 510 No Identity Map option, 510 options, 509-511 overview, 508 size, vs. performance, 508 Soft Cache Weak Identity Map option, 510 Soft Identity Map option, 509 Weak Identity Map option, 509 overview, 507 JPA Query Language queries, best practices, 540-543 JSP best practices, 427-438 jsp:include page action, 429 jspInit method, 428-429 JspServlet servlet engine, 408 jsp:useBean action, 432-434 JSR-133, 234 jstack command monitoring CPU utilization, 27-28 monitoring thread dumps, 390 output, example, 151-153 jstat command, 389 jstatd daemon, 133-134 jvisualvm program, 191 JVM (Java Virtual Machine), tuning. See also HotSpot VM. application systemic requirements availability, 255-256 latency, 256 manageability, 256 memory footprint, 256-257 overview, 255 responsiveness, 256

JVM (Java Virtual Machine), tuning, See also HotSpot VM. (continued) startup time, 256-257 throughput, 256 application throughput adaptive sizing, disabling, 309–311 CMS, 307-308 deploying on NUMA systems, 315 garbage collectors, 308–311 overview, 307 parallel GC threads, 314-315 survivor spaces, 311-314 assumptions, 254 command line options, latest optimizations, 317 deployment model, choosing multiple JVM deployment, 258-259 overview, 259 single JVM deployment, 258 edge cases, 316 garbage collectors choosing, 261-262 command line options, 263-267 date stamp, printing, 266 directing output to a file, 264 latency, 262 logging, 263-267 memory footprint, 262 OutOfMemoryError, 273-274 performance attributes, 262-263 principles of, 263 safepoint pauses, 267 statistics, printing, 264 throughput, 262 time stamp, printing, 264, 266 latency/responsiveness CMS (Concurrent Mark-Sweep GC), 287 - 289CMS collection cycle, initiating, 298-303 CMS pause time tuning, 305-306 concurrent permanent generation garbage collection, 304-305 explicit garbage collection, 303-304 full garbage collections, 286 garbage collection activities affecting, 278–279 inputs, 279-280 old generation size, refining, 283-287 overview, 278-279 promotion, 291-293 survivor spaces, 289-291 survivor spaces, occupancy, 298 survivor spaces, sizing, 294-303 tenuring threshold, 291-294 voung generation size, refining, 280-283 overview, 252-255 ranking systemic requirements, 257–258 runtime environment, choosing 32-bit vs. 64-bit, 260-261 client vs. server, 260 tiered, 260

testing infrastructure requirements, 255 Web containers, 410–412

K

Keep alive, monitoring and tuning, 414–417 Kernel CPU. See System CPU. Kernel statistics, 49 Kernel thread queue depths, monitoring, 21–24 Kesselman, Jeff, 2–5 kstat tool, 49

\mathbf{L}

L2 (level two) cache configuring, 509-511 default type, 511 Full Identity Map option, 509 Hard Cache Weak Identity Map option, 510 No Identity Map option, 510 options, 509-511 overview, 508 size, vs. performance, 508 Soft Cache Weak Identity Map option, 510 Soft Identity Map option, 509 Weak Identity Map option, 509 Latency/responsiveness tuning garbage collectors, 262 tuning the JVM CMS (Concurrent Mark-Sweep GC), 287 - 289CMS collection cycle, initiating, 298-303 CMS pause time tuning, 305-306 concurrent permanent generation garbage collection, 304-305 description, 256 explicit garbage collection, 303-304 full garbage collections, 286 garbage collection activities affecting, 278 - 279inputs, 279-280 old generation size, refining, 283-287 overview, 278-279 promotion, 291-293 survivor spaces, 289-291 survivor spaces, occupancy, 298 survivor spaces, sizing, 294-303 tenuring threshold, 291-294 young generation size, refining, 280-283 Lazy loading, EJB best practices, 530-532 limit command, 183-184 Linear scan register allocation, 94 Link phase, 64 Little's Law verification, 372-374 Live bytes, profiling, 205 Live data size, HotSpot VM garbage collectors, 91 Live HTTP Headers, 363 Live objects, profiling, 205

Live Results control, 199 Load class phase, 64 Local vs. remote interfaces, EJB best practices, 526 - 528Lock contention finding, 222-225 isolating, 222-225 overview, 222-225 reducing, 212 scaling symptoms, 224 User Lock metric, 176–177 Lock contention, monitoring hot locks, isolating, 39-40 HotSpot VM, 37 Linux, 38-39 Solaris, 36-38 Windows, 39 Lock contention, sample code ConcurrentHashMap, 583-593 java.util.Random, 593-603, 603-613, 613-624, 624-635 parallelism multithreaded, 657-668 single-threaded, 647-657 partitioned database, 624-635 resizing variant, 624-635, 636-647 synchronized HashMap, 573-583, 603-613 lock keyword, 182 Locking, JVM-System ConcurrentHashMap, 227-233 overview, 225-233 synchronized HashMap, 225-233 Log files aggregation, best practices, 450 dumping, 79 garbage collection, specifying, 119 loading multiple, 124-125 Logging best practices, 396 garbage collection results, 562 garbage collectors, 263-267 GlassFish server, 447 Long latency CPU events, SPARC T-series processor, 11 Loops iteration splitting, 99-100 optimizing, 99-100 range check elimination, 99-100 superword, 99-100 unrolling, 99-100 unswitching, 99-100

Μ

Machine mode, 178 Machine representation of code, 93–94 Major garbage collection, 81, 109–110. See also Full garbage collection; Old generation garbage collection. Manageability, tuning the JVM, 256 Mark word, 72 Mark-compact garbage collectors, 86-87 Markov chains, benchmarking, 362-366 Marshal XML documents. See Parse/unmarshall; Serialize/marshall. max-connections-count property, 415-416 Maximum number of concurrent clients. benchmarking, 372-374 maxthreads-count attribute, 414 Members, memory, 234 Memory address limitations, 57 barriers, 234 fences, 234 footprint cost, reducing, 68 members, 234 metrics, 129-130 OutOfMemoryError, 78-80 scan rate, monitoring, 21-24 volatile usage, 234 Memory footprint garbage collectors, 262 tuning the JVM, 256-257 Memory footprint, determining application total memory, determining, 277 constraints, 268 heap initial size, configuring, 275-277 layout, 268-272 live data size, calculating, 274–275 size, starting point, 272-274 old generation space, 269-272 overview, 268 permanent generation space, 269-272 young generation space, 269-272 Memory leaks definition, 159 NetBeans Profiler, 206–207, 208 Memory pages large, enabling, 570 touching, enabling, 570-571 Memory paging, monitoring, 21-24 Memory pools, mapping to HotSpot VM spaces, 129Memory profiles, NetBeans Profiler, 202-205 Memory utilization. See also Monitoring memory utilization. freeing memory. See Garbage collection. monitoring, 23-24 swap space, 32. See also Swapping memory. Message driven beans, 505–506 Message size, effects on Web service performance, 477 - 479Message Transmission Optimization Mechanism (MTOM), best practices, 487-495 Metadata for compiled code, 96-97 Method counters, 95 Method level interceptor methods, 539

Method Liveness, 96-97 Method profiles. See NetBeans Profiler, method profiles. methodDataOop object, 98 Methods overridden, detecting, 94–95 showing/hiding, 168 Metric keywords, 182–184 Metrics, profiling, 175-176. See also Criteria for performance; Performance Analyzer, metrics Micro-benchmarks. See also Benchmarking. creating, 345-346 developing, 361-362 Minor garbage collection. See also Young generation garbage collection. definition, 81 monitoring, 109-110 process flow, 84-85 reducing runtime, 82-83 sample output, 113–114 Modes, experiment data Expert, 178 Machine, 178 User, 177-178 Modify Profiling control, 199 Modifying XML documents attributes, checking for and retrieving, 459 definition, 455 description, 459–460 DOM APIs, 459-460 error checking, 460 node expansion, deferring, 460 nodes, creating, renaming and moving, 459 Monitor contention, 177 Monitoring. See also Experiments; Profiling; Tuning. application servers. See Application server monitoring. definition, 14, 108 JIT compilers, 146–147 JVM, 388-389 local applications, 127 memory, 128-130 network I/O, 390-392 remote applications, 127-128, 133-137 resource pools, 398-399 thread dumps, 389-390 Monitoring CPU scheduler's run queue Linux, 31-32 overview, 28-29 Solaris, 31 Windows, 29-31 Monitoring CPU utilization. See also CPU, utilization. Linux application threads, isolating, 25, 27 memory utilization, 26-27 printing statistics, 26-27

reporting intervals, setting, 24-26 Linux tools command line tools, 24-28 GNOME System Monitor, 20-21 mpstat tool, 25-26 top tool, 26 vmstat tool, 24-25 xosview tool, 21 overview, 14-16 Solaris application threads, isolating, 25, 27 kernel thread queue depths, 21-24 memory paging, 21-24 memory scan rate, 21-24 memory utilization, 23-24 printing statistics, 26-27 process thread stack dumps, 27 reporting intervals, setting, 24-26 thread ids, converting to hexadecimal, 27 - 28Solaris tools command line tools, 24-28 cpubar, 21-24 **GNOME System Monitor**, 21 jstack, 27-28 mpstat, 25-26 prstat, 26-27 pstack, 27 vmstat, 24-25 SPARC T-series systems overview, 50 stalls, 50-51 Windows Performance Manager, 16-19 Task Manager, 16-19 typeperf tool, 19-20 Monitoring disk I/O benchmarking, 395-398 disk cache, enabling, 48–49 Linux, 46 patterns, 48 process ids, 47-48 seek times, 48 service times, 48 servicing I/O events, 48 Solaris, 46 user ids, 47-48 Windows, 46 Monitoring EJB containers bean caches, 514-520 bean pools, 514-520 EclipseLink session cache, 519–520 entity bean caches, 516 invocation patterns, 512 overview, 511 Ready Cache, 516-517 stateful session bean caches, 516 thread pool, 512-514 Transactional Cache, 516-517

Monitoring garbage collection CPU usage, 114-115 data of interest, 109 enabling/disabling, 110 full collections, 109-110 GCHisto tool, 121-125 graphical tools, 125. See also specific tools. major collections, 109–110 minor collections, 109-110 offline analysis, 121-125 overhead, 122-123 overview, 108-109 pause times, 122–124 stop-the-world pauses, 122 types of collections, 109-110 young generation collections, 109-110 Monitoring garbage collection, reporting concurrent mode failure, 117 CPU usage, 114–115 date and time stamps, 117-119 elapsed time, 114 explicit collection, 121 full garbage collection, 112-113 Java heap utilization, 111-113, 114 log files, specifying, 119 offline analysis, 119 old generation space calculating, 112-113, 114 reducing, 116-117 permanent generation space, 113 premature promotion, 117 recommended command line options, 121 runtime between safepoint operations, 119 - 120sample output call to System.gc, 121 CMS (Concurrent Mark-Sweep GC), 113 - 114concurrent garbage collection, 115-117 full garbage collection, 112 minor garbage collection, 113–114 runtime between safepoint operations, 119 - 120from -XX:+PrintGCApplicationConcur rentTime option, 120 from -XX:+PrintGCApplicationStoppe dTime option, 120 from -XX:+PrintGCDetails option, 110 - 111from -XX:+PrintGCTimeStamps option, 118 - 119tenuring distribution, 117 -verbose option, 110 Monitoring HTTP listener acceptor threads, 414–417 connection queues, 414-417 elements to be monitored, 412 individual applications, 420-427 keep alive, 414-417

request processing, 418-420 request response codes, 419 thread pools, 412-414 Monitoring Java applications GlassFish server, 150-151 jstack output, example, 151-153 overview, 150-151 quick lock contention, 151–153 Monitoring memory utilization. See also Memory utilization. involuntary context switching, 40-41 Linux, 35-36 lock contention hot locks, isolating, 39-40 HotSpot VM, 37 Linux, 38-39 Solaris, 36–38 Windows, 39 Solaris, 34-35 Windows, 33-34 Monitoring network I/O. See also Network I/O utilization. Linux, 43 Solaris, 42-43 Windows, 44-45 Monitoring Web containers configuration settings, 408-409 development mode, 408-409 garbage collection, 411 HTTP service, 412 JIT compiler tuning, 410 JVM tuning, 410-412 overview, 408 page freshness, checking, 409 production mode, 408-409 security manager, 409-410 MONITOR_WAIT statement, 74 Mostly-Concurrent GC concurrent marking phase, 88 concurrent sweeping phase, 89 definition, 88 disadvantages of, 89-90 fragmentation issues, 90 initial mark, 88 phases of, 88-89 pre-cleaning phase, 89 remark pause, 88-89 mpstat tool, Linux lock contention, 37-38 monitoring CPU utilization, 25-26 mpstat tool, Solaris monitoring context switching, 37-38 monitoring CPU utilization, 25-26 monitoring involuntary context switching, 40 - 41monitoring lock contention, 37-38 monitoring thread migrations, 41 reporting CPU utilization for SPARC T-series, 51 - 52

- MTOM (Message Transmission Optimization Mechanism), best practices, 487–495 Multithreaded reference processing, enabling,
- 561 Multithreaded young concration
- Multithreaded young generation garbage collection, 111, 559

Ν

Named native queries, JPA best practices, 541 Named queries, JPA best practices, 541 Native queries, JPA best practices, 542 NetBeans Profiler allocations tracked, specifying, 204 downloading, 190-191 features, 190 generations, 206-207 heap dumps, analyzing, 209 installing, 190-191 memory leaks, 206-207, 208 memory profiles, 202-205 overview, 189-190 results allocated objects, 205 average age, 206 discarding, 199 displaying, 199 generations, 206 live bytes, 205 live objects, 205 taking snapshots, 199, 207-208 supported platforms, 190 terminology, 159 vs. VisualVM, 189 NetBeans Profiler, method profiles. See also Profilers. Attach Mode, specifying, 193-194 calibrating the target JVM, 196-197 configuring the remote system, 196-197 controls, 198-199 local vs. remote, specifying, 193-195 remote profiling pack, generating, 194, 196 results displaying, 201 taking a snapshot, 201-202 sample rate, reducing, 193 starting a session, 191–198 status, 198-199 telemetry, 200-201 views, 200 Network I/O monitoring, 390–392 System CPU usage, monitoring, 221-222 Network I/O utilization. See also Monitoring network I/O. bandwidth, 44 blocking vs. nonblocking sockets, 45 improving application performance, 45 overview, 41-42

Neutral state, synchronization, 72 nicstat tool. 42-43 NIO nonblocking data structures, 221-222 No Identity Map option, 510 Nodes, XML documents creating, 459 expansion, deferring, 460 moving, 459 renaming, 459 Nonstandard command line options, 59 Null hypothesis, 351-353 NUMA (Non-Uniform Memory Architecture) systems deploying applications on, 315 heap space, 571 numberofavailablethreads-count attribute, 513 - 514numberofworkitemsinqueue-current attribute, 513-514

0

-o option, collect tool, 163 Object size vs. cost, best practices, 444 **OBJECT_WAIT** statement, 75 Offline analysis, garbage collection, 119, 121 - 125Old generation garbage collection, enabling, 558 Old generation space calculating, 112-113, 114 definition, 81 memory footprint, 269-272 size, refining, 283-287 triggering CMS garbage collection, 559-560 utilization, monitoring, 144-145 On Stack Replacements (OSRs), 95 oops (ordinary object pointers), 57, 554 Optimistic locking, 521, 532–533 Optimization decisions, printing, 567 Optimizations, JIT compilers, 93–94 Optimized methods, printing, 565-566 Optimizing away dead code, 329-335 Optimizing loops, 99–100 Oracle Solaris. See Solaris. Oracle Solaris Studio Performance Analyzer. See Performance Analyzer. Ordinary object pointers (oops), 57, 554 OSRs (On Stack Replacements), 95 outfile command, 187 OutOfMemoryError error handling, 78–80 heap dumps, enabling, 567 running commands on error, 568 tuning garbage collectors, 273–274 Overhead definition, 157 reducing, 91-92 Owning Java monitors, 71–72

Р

-p option, collect tool, 163 Page view, performance metrics, 366-367 Parallel GC defaults for server-class machines, 101–102 overview, 87-88 threads, throughput tuning, 314-315 Parallel Old GC, 87-88 Parallelism, increasing multithreaded applications, 243-246 overview, 243-246 sample code multithreaded, 657-668 single-threaded, 647-657 single-threaded applications, 243-246 ParNew garbage collector description, 111 enabling, 292, 559 Parse/unmarshall XML documents definition, 455 description, 455–458 DocumentBuilder, creating, 455-456 factory lookup, 456–457 Factory objects, reusing, 457 parser, creating, 455-456 SAXParser, creating, 455-456 thread safety, 457 XMLStreamReader, creating, 455-456 Parsing XML documents, performance comparisons, 469-470 Path length vs. CPI, 211-212 definition, 7 Patterns, garbage collection time line, 124 Pause times, garbage collection, 122-124 Payload sizes, benchmarking, 359 Percent sign (%) keyword, 182 perfmon. See Performance Manager. Performance attributes of, 262-263 monitoring. See Monitoring. principles of, 263 profiling. See Profiling. statistics, plotting, 144–145 tuning. See Tuning. Performance Analyzer. See also Profilers. analyzers, definition, 158 attributed time, 158 caller-callee relationships attributed metrics, 172-174 definition, 158 displaying, 158 Callers-Callees tables, printing, 184–185 closing, 168 collect tool definition, 158 options, 162-164 downloading, 161-162

er print tool, 158, 180-189 exiting. 168 experiment files creating, 163 opening, 168 specifying a directory for, 163 filters, definition, 158 installing, 161-162 modes Expert, 178 Machine, 178 User. 177–178 new windows, creating, 168 overview, 156-157 printing data, 168 product Web page, 159 supported platforms, 160-161 System CPU time, printing, 182 tabs Call Tree, 169-171, 246 Callers-Callee, 172-174 Callers-Callees, 169-170 Disassembly, 169–170 Event. 168-169 Experiments, 170 Functions, 169-170, 171-174 Source, 169–170 Summary, 168–169 Timeline, 170, 246–248 terminology, 158 toolbar. 168 User CPU time, printing, 182 viewing mode, switching, 168 Performance Analyzer, experiments. See also Experiments. archiving artifacts, 163 call stacks, attributed time, 174-175 collecting data, 162-166, 168 combining, 168 CPU counters, collecting, 163–164 data presentation APIs, showing/hiding, 168 filtering data, 168, 179-180, 248-249 by function name, 178 lock contention. 176–177 by method name, 177-178 methods, showing/hiding, 168 metrics, 175-176 monitor contention, 177 definition, 158 dropping results from, 168 metrics of interest, 176 printing, 180-189 printing experiment profiles. See also er_ print tool. Callers-Callees tables, 184–185 directory output to a file, 187 filtering, 186-187 limiting methods printed, 183-184

Performance Analyzer, experiments, See also Experiments. (continued) metrics, specifying, 182-184 scripting, 180, 187-189 sorting, 183 splitting commands, 181 System CPU time, 182 User CPU time, 182 view mode, specifying, 187 profiling interval, specifying, 163 toggling data collection on/off, 163 viewing, 166-175 Performance Analyzer, metrics adding/removing, 175 exclusive time definition, 158, 160 displaying, 176 inclusive time definition, 158, 160 displaying, 160 System CPU, 158, 176 User CPU, 158, 176 User Lock, 176 Performance counters, CPU, 49-50 Performance Manager, monitoring CPU utilization, 16-19 lock contention, 39 memory utilization, 33-34 run queue depth, 29-31 Period (.) keyword, 182 Periodic task threads, 75 Permanent generation garbage collection, 560 Permanent generation space definition, 81 memory footprint, 269-272 monitoring, 113 size specifying, 556 triggering CMS garbage collection, 560 utilization, monitoring, 145 Persistent entities, 505–506 Pessimistic locking, EJB best practices, 532-533 pidstat tool, Linux monitoring involuntary context switching, 41 monitoring lock contention, 38-39 ping utility, 390-391 Platforms, choosing, 9-10 Plus sign (+) keyword, 182 Pre-cleaning phase, 89 Prefetching, EJB best practices, 530–532 Premature promotion, garbage collection, 85 Printing Callers-Callees tables, 184-185 CPU utilization statistics, 26-27 data, 168 experiment profiles. See also er_print tool. Callers-Callees tables, 184-185 directory output to a file, 187 filtering, 186-187

limiting methods printed, 183–184 metrics, specifying, 182-184 scripting, 180, 187-189 sorting, 183 splitting commands, 181 System CPU time, 182 User CPU time, 182 view mode, specifying, 187 optimized methods, 325, 565-566 Process thread stack dumps, monitoring, 27 Product Web page, 159 Production mode, Web containers, 408-409 Profilers, 157. See also NetBeans Profiler; Performance Analyzer. Profiles, 157. See also Experiments. Profiling. See also Experiments; Monitoring; Tuning. definition, 14, 108 enterprise applications, 399-400 memory, 156 method, 156 with VisualVM capabilities, 131, 138 pausing, 138-139 remote, 138-139 Program dependence graphs, 98-100 Programs, developing. See Software development. Promotion garbage collection definition, 81 failure, 85 premature, 117 tuning latency/responsiveness, 291-293 Provider interface, 495-498 prstat tool, Solaris. See also iotop tool. involuntary context switching, 40-41 monitoring CPU utilization, 26-27 pstack tool, 27 p-value, 353

Q

Query results cache, JPA best practices, 543–544 Quick lock contention, monitoring, 151–153

R

Races, avoiding, 71–72. See also Synchronization. Ramp down time, 380 Ramp up time, 380 Range check elimination, 99–100 READ_COMMITTED isolation level, 521 Read-only entity beans, EJB best practices, 535–536 Reads without transactions, 550 READ_UNCOMMITTED isolation level, 521 Ready Cache, 516–517 Reference updates in old generation, 91 Register allocation, 94 Register tables, 97 Rejecting a true null hypothesis, 353 Remark pause, 88-89 Remote profiling pack, generating, 194, 196 Repeatability, benchmarking, 380-381 REPEATABLE READ isolation level, 521 Reporting intervals, setting, 24–26 Request processing, monitoring and tuning, 418 - 420Request response codes, monitoring and tuning, 419 Requests, calculating performance metrics, 366 ReRun Last Profiling control, 199 Reset Collected Results control, 199 Resource monitoring, benchmarking, 379-380 Resource pools, monitoring and tuning, 398–399 Response time calculating performance metrics, 368-369 Web services metric, 476 Responsiveness, tuning the JVM, 256. See also Latency/responsiveness. Results of profiling displaying, 201 method profiles, 201-202 NetBeans Profiler allocated objects, 205 average age, 206 discarding, 199 displaying, 199 generations, 206 live bytes, 205 live objects, 205 taking snapshots, 199, 201-202, 207-208 RMI server, 411-412 Root method, definition, 159 Round-trip time, calculating performance metrics, 366 Run GC control, 199 Run queue. See CPU, scheduler's run queue. Runtime. See HotSpot VM Runtime. Runtime environment, choosing, 260-261

\mathbf{S}

Safepoints class loaders, 66 HotSpot VM Runtime class loading, 66 initiating, 76 thread management, 75–76 operations, monitoring runtime between, 119–120 pauses, tuning garbage collectors, 267 statistics, printing, 564 VM operations, 75–76 Sample rate, reducing, 193 sar tool, 49 SAX performance, XML documents, 469–470 SAXParser, creating, 455-456 SAXParserFactory class, 456 Scalability analysism, 377-378 ideal CPU utilization, 15 Scaling benchmarks, 370-372 user, 358 vertical and horizontal, 358, 377 Scavenging young generation space, 110, 306, 561 Schema caching, 461-462 Schema types, effects on Web service performance, 479 - 483-script option, 181 Scripting, er_print tools, 180, 187-189 Secure interactions, benchmarking, 359 Security manager, 409–410 Security policies, VisualVM, 133 Self time, 159 Serial GC, 86-87, 92 SERIALIZABLE isolation level, 521 Serialization, best practices, 440-443 Serialize/marshall XML documents. See also Parse/unmarshall XML documents. definition, 455 description, 460 Server JIT, 97-98 -server option, 553 Server runtime environment vs. client, 260 Server-class machines, JIT defaults for, 101–102 Servers, monitoring. See Application server monitoring. Service availability, benchmarking, 359 Service Oriented Architecture (SOA). See Web services; XML documents. Servlet engines, 407-408 Servlets, best practices, 427-438 Session beans, 505-506 Session Facade pattern, 529–530 Session maintenance, benchmarking, 359 Session persistence, best practices, 443–445 setStrictErrorChecking attribute, 460 Single static assignment (SSA), 93, 98-100 SINGLE_TABLE inheritance, 550 Single-threaded young generation garbage collection, 111 SJSXP performance, 469-470 Sliding compacting mark-sweep garbage collection, 86-87 Slow-path code, synchronization, 72 Snapshots. See also Thread dumps. NetBeans Profiler, 199, 201–202, 207–208 NetBeans Profiler results, 199, 207-208 Take Snapshot control, 199 VisualVM applications, 132, 139–140 Snapshots of applications saving, 139-140 taking, 132 viewing, 139-140

SOA (Service Oriented Architecture). See Web services: XML documents. SOAP messages, Web service performance best practices, 499–501 Soft Cache Weak Identity Map option, 510 Soft Identity Map option, 509 Software development bottom up approach, 7-8 phases of, 2–5. See also specific phases. process overview, 3 top down approach, 6–7 Solaris Performance Analyzer. See Performance Analyzer. Solaris Performance Tools CD 3.0, 47 Solaris Studio Performance Analyzer. See Performance Analyzer. sort command, 183 Source tab, 169-170 Space utilization, monitoring, 142-143 Spaces panel, 142–143 SPARC T-series processor evaluating performance, 10-11 hardware threads, 9-10 long latency CPU events, 11 monitoring CPU utilization, 52 multiprocessing, 9-10 multithreading, 9-10 Solaris Internals wiki, 51 thread context switches, 9-10 SSA (single static assignment), 93, 98–100 Stack-loaded state. synchronization, 72 Stalls CPU cycles, 15 SPARC T-series systems, 50-51 Standard command line options, 59 Standard deviations, calculating, 349 Startup time, tuning the JVM, 256-257 Stateful session bean caches, monitoring and tuning, 516 Stateful session beans, 506 Stateless session beans, 506 States, synchronization, 72 Statistics. See also Benchmarking; Experiments. α (alpha), 351–353 aging, 145-146 averages, calculating, 349 benchmarking, 381–382 confidence intervals, calculating, 350-351 degrees of freedom, 351–353 guidelines for using, 354–355 hypothesis tests, 351–354 kstat tool, 49 null hypothesis, 351–353 performance, collecting, 49 plotting performance, 144–145 printing CPU utilization, 26-27 monitoring CPU utilization, 26-27 safepoint, 564

tuning garbage collectors, 264 p-value, 353 rejecting a true null hypothesis, 353 safepoint, garbage collection reports, 564 sar tool, 49 standard deviations, calculating, 349 tenuring, garbage collection reports, 563 t-statistics, 351-353 Type I Errors, 353 Steady state time, benchmarking, 380 Stop control, 199 Stop-the-world garbage collection, 76, 558 Stop-the-world pauses, monitoring, 122 StringBuffer, resizing, 235-238 StringBuilder, resizing, 235-238 Studio Performance Analyzer. See Performance Analyzer. Summary tab, 168–169 Sun Microsystems. See Solaris; SPARC T-series processor. Superword, 99-100 Supported platforms, 160–161 Survivor spaces description, 84-85 occupancy, 298 overflows, 145 size after garbage collection, 557-558 changing, 294-303 compared to eden space, 290-291, 556 initial ratio, specifying, 557 sizing, 294–303 throughput, tuning, 311-314 tuning latency/responsiveness, 289-291 utilization, monitoring, 143, 144 SUT (System Under Test), isolating, 360-361, 378-379 Swapping memory, 32–36 Sweeping, enabling, 560 Synchronization biased state, 72 concurrency, 71 contended operations, 71-72 entering a Java monitor, 71–72 exiting a Java monitor, 71-72 fast-path code, 72 inflated state, 72 Java monitors, 71-72 mark word, 72 mutual exclusion, 71 neutral state, 72 owning Java monitors, 71-72 races, avoiding, 71-72 slow-path code, 72 stack-loaded state, 72 states, 72 synchronized blocks, 71 uncontended operations, 71 Synchronized blocks, 71

Synchronized HashMap lock contention, sample code, 573-583, 603-613 locking, JVM-System, 225-233 System boundaries, defining for benchmarking, 360-361 System CPU. See also CPU, utilization. definition, 15 profiling, 158, 176 time, printing, 182 usage, monitoring callers-callees, 218-221 I/O, 214-218 network I/O, 221-222 NIO nonblocking data structures, 221-222 overview, 212-222 system keyword, 182 System Under Test (SUT), isolating, 360-361, 378 - 379System.currentTimeMillis API, 328-329 System.gc full garbage collection, disabling, 110, 561 invoking CMS cycle vs. stop-the-world, 561 sample output, 121 unloading classes, 561 System.nanoTime API, 328-329

Т

Take Snapshot control, 199 Task Manager monitoring CPU utilization, 16-19 monitoring involuntary context switching, 41 Telemetry, 200-201 TemplateTable data structure, 69 Tenure, 81 Tenuring distribution, monitoring, 117 maximum threshold, setting, 559 monitoring, 145-146 statistics, printing, 563 threshold, 291-294 Terminology, 158 Thick clients, Web services, 474-476 Thin clients, Web services, 475-476 Think time benchmarking, 364, 374-377 calculating, 366 definition, 366 enterprise considerations, 364 performance metrics, calculating, 366 32-bit runtime environment vs. 64-bit, 260–261 Thread dump analysis, unanticipated file interactions, 397 Thread dumps. See also Snapshots. monitoring, 389-390 VisualVM, 138 Thread ids, converting to hexadecimal, 27-28 Thread in Java state, 74

Thread in vm state, 74 Thread management blocked thread state, 74 **CONDVAR WAIT statement**, 74 creating threads, 73-74 deadlocks, 80 debugging, 74-75 destroying threads, 73-74 garbage collection threads, 75 internal VM threads, 75 JIT compiler threads, 75 MONITOR_WAIT statement, 74 new thread state, 74 **OBJECT_WAIT** statement, 75 overview, 72 periodic task threads, 75 safepoints, 75-76 signal dispatcher thread, 75 thread in Java state, 74 thread in Java vm state, 74 thread states, 74-75 threading model, 72-73 VM operations, 75–76 VM threads, 75 Thread pools, monitoring and tuning, 412-414, 512 - 514Thread safety, parsing/unmarshalling XML documents, 457 Thread states, 74-75 Threading model, 72-73 Threads control, 200 Throughput metric, Web services, 476 performance metrics, calculating, 369-370 tuning adaptive sizing, disabling, 309-311 CMS, 307-308 deploying on NUMA systems, 315 garbage collectors, 262, 308–311 JVM, 256 overview, 307 parallel GC threads, 314-315 survivor spaces, 311-314 Throughput GC. See Parallel GC. Throwing exceptions, 70-71 Tiered runtime environment, 260 Time and date stamp, printing, 264, 266 Time stamps. See Date and time stamps. Timeline tab, 170, 246-248 TLABs (Thread-Local Allocation Buffers), 85 Toolbar, 168 Top down software development, 6-7 top tool, 26. See also iotop tool. Train GC, 92 Transactional Cache, 516–517 Transactions attributes, choosing, 523 container managed vs. bean managed, 522-523 isolation levels, 521-522

Trimming whitespaces, best practices, 430-431 t-statistics, 351-353 Tuning. See also Experiments. definition, 14, 108. See also Monitoring; Profiling. the file cache, best practices, 446 resource pools, 398-399 Tuning EJB container bean caches, 514-520 bean pools, 514-520 EclipseLink session cache, 519–520 entity bean caches, 516 invocation patterns, 512 overview, 511 Ready Cache, 516-517 stateful session bean caches, 516 thread pool, 512–514 Transactional Cache, 516–517 Tuning HTTP listener acceptor threads, 414-417 connection queues, 414-417 elements to be monitored, 412 individual applications, 420-427 keep alive, 414-417 request processing, 418-420 request response codes, 419 thread pools, 412-414 Tuning the JVM application systemic requirements availability, 255-256 latency, 256 manageability, 256 memory footprint, 256-257 overview, 255 responsiveness, 256 startup time, 256-257 throughput, 256 application throughput adaptive sizing, disabling, 309-311 CMS, 307-308 deploying on NUMA systems, 315 garbage collectors, 308-311 overview, 307 parallel GC threads, 314–315 survivor spaces, 311-314 assumptions, 254 deployment model, choosing multiple JVM deployment, 258-259 overview, 259 single JVM deployment, 258 edge cases, 316 garbage collectors choosing, 261-262 command line options, 263-267 date stamp, printing, 266 directing output to a file, 264 latency, 262 logging, 263-267 memory footprint, 262

OutOfMemorvError. 273-274 performance attributes, 262-263 principles of, 263 safepoint pauses, 267 statistics, printing, 264 throughput, 262 time stamp, printing, 264, 266 latency/responsiveness CMS (Concurrent Mark-Sweep GC), 287 - 289CMS collection cycle, initiating, 298-303 CMS pause time tuning, 305-306 concurrent permanent generation garbage collection, 304-305 explicit garbage collection, 303-304 full garbage collections, 286 garbage collection activities affecting, 278 - 279inputs, 279-280 old generation size, refining, 283-287 overview, 278-279 promotion, 291-293 survivor spaces, 289-291 survivor spaces, occupancy, 298 survivor spaces, sizing, 294-303 tenuring threshold, 291-294 young generation size, refining, 280-283 overview, 252-255 ranking systemic requirements, 257-258 runtime environment, choosing 32-bit vs. 64-bit, 260-261 client vs. server, 260 tiered, 260 testing infrastructure requirements, 255 work flow, 253 Tuning the JVM, command line options biased locking, 318-319 escape analysis, 317-318 garbage collection read/write barriers, eliminating, 318 large pages Linux, 320-321 Solaris, 319-320 window, 321 object explosion, 317 scalar replacement, 318 synchronization, eliminating, 318 thread stack allocation, 318 Tuning the JVM, determining memory footprint application total memory, determining, 277 constraints, 268 heap initial size, configuring, 275-277 layout, 268-272 live data size, calculating, 274–275 size, starting point, 272-274 old generation space, 269-272 overview, 268 permanent generation space, 269-272

voung generation space, 269-272 **Tuning Web containers** configuration settings, 408-409 development mode, 408-409 garbage collection, 411 HTTP service, 412 JIT compiler tuning, 410 JVM tuning, 410-412 overview, 408 page freshness, checking, 409 production mode, 408-409 security manager, 409–410 Type I Errors, 353 Type safety, class loaders, 65-66 typeperf tool, monitoring CPU utilization, 19-20 lock contention, 39 memory utilization, 33-34 run queue depth, 29-31

U

Uncommon traps, 96-97, 98-100 Uncontended operations, 71 Uninitialized classes, 98 Unloaded classes, 98 Unloading classes, System.gc, 561 Unrolling loops, 99–100 Unswitching loops, 99–100 User CPU. See also CPU, utilization. description, 15 profiling, 158, 176 time, printing, 182 User interaction modeling, benchmarking, 362 - 366user keyword, 182 User Lock, 176 User mode, 177-178 User scaling, 358. See also Scaling. User transactions, calculating performance metrics, 366, 367-368

V

-V option, 181 Validating XML documents, 460–462 -verbose option, 110, 389 -verbose : gc, 562 Vertical scaling, 358, 377. See also Scaling. Viewing mode, switching, 168 viewmode command, 187 Virtual processors, monitoring CPU utilization, 51 VisualGC. See also JConsole; VisualVM. aging statistics, 145–146 class loader time, 144 compile time, 144 downloading, 141 eden space utilization, 143, 144

GC time, 144 Graphs panel, 144-145 Histogram panel, 145-146 old generation space utilization, 144-145 overview, 141 performance statistics, plotting, 144–145 permanent generation space utilization, 145 space utilization, 142–143 Spaces panel, 142-143 survivor space overflows, 145 survivor space utilization, 143, 144 tenuring, 145-146 VisualVM. See also JConsole; VisualGC. application snapshots saving, 139-140 taking, 132 viewing, 139-140 binary heap dumps, 140 JMX applications, configuring, 135–137 jstatd daemon, 133-134 *jvisualvm* program, 191 launching, 131 listing Java applications, 134 monitoring remote applications, 133-137 monitoring server applications, 384-386 vs. NetBeans Profiler, 189 obtaining, 191 overview, 130-131 profiling capabilities, 131, 138 pausing, 138–139 remote, 138-139 security policy, 133 table of features, 131 thread dumps, 138 VM life cycle, 59-61 VM operations, threads, 75-76 VM Telemetry control, 199, 200 VM threads, 75 vmstat tool Linux monitoring CPU utilization, 24-25 monitoring memory utilization, 35-36 monitoring run queue depth, 31–32 monitoring CPU utilization, 24-25 Solaris monitoring CPU utilization, 24-25 monitoring memory utilization, 34–35 monitoring run queue depth, 31 reporting CPU utilization for SPARC T-series, 51–52 volatile keyword, 234 Volatile memory usage, 234

W

Waiting for data. *See* Stalls. Warm-ups, benchmarking, 324–327, 333–334 Weak generational hypothesis, 81 Weak Identity Map option, 509 Web containers components, GlassFish Covote connector, 407 GlassFish, 406-407 Grizzly connector, 406-407 HTTP connector, 406-407 servlet engines, 407-408 monitoring and tuning configuration settings, 408-409 development mode, 408-409 garbage collection, 411 HTTP service, 412 JIT compiler tuning, 410 JVM tuning, 410-412 overview, 408 page freshness, checking, 409 production mode, 408-409 security manager, 409-410 monitoring and tuning HTTP listener acceptor threads, 414-417 connection queues, 414-417 elements to be monitored, 412 individual applications, 420-427 keep alive, 414-417 request processing, 418-420 request response codes, 419 thread pools, 412-414 Web pages, checking freshness, 409 Web service performance best practices binary payload, 486-495 catalog file locations, 502-503 client performance, 502-503 Fast Infoset, 499-501 HTTP compression, 501-502 MTOM (Message Transmission Optimization Mechanism), 487-495 overview, 486 Provider interface, 495-498 SOAP messages, 499–501 XML documents, 492 XML documents as attachments, 492-495 factors affecting dateTime schema, 481-482 endpoint implementation, 483-484 handler performance, 484-486 message size, 477-479 schema types, 479–483 Web services. See also XML documents. benchmark metrics, 476 benchmarking, 473–476 response time metric, 476 thick clients, 474-476 thin clients, 475-476 throughput metric, 476 Whitespaces, trimming, 430-431 Woodstox performance, 469-470 Write barriers, 83

X

-Xbatch, 564-565 -Xcheck: ini. 568 -Xcheck: jni method, 78 -Xloggc, 264, 267, 562 -Xloggc option, 119 XML documents. See also Web services. APIs, selecting, 468–471 catalog resolvers, 463-464 DOM performance, 469-470 encoding in binary format, 499-501 entity resolvers, 462-464 external DTD subsets, 462-464 JAXB (Java API for XML Binding), 454, 469-470 JAXP (Java API for XML Processing), 454, 457 JAX-WS RI (JAX-WS Reference Implementation) stack, 471-473 parsing performance, comparisons, 469–470 partial processing, 465-468 resolving external entities, 462-464 SAX performance, 469-470 schema caching, 461-462 sending as attachments, 492-495 SJSXP performance, 469-470 validation, 460-462 Web service performance, best practices, 492 - 495Woodstox performance, 469-470 XML documents, processing life cycle access definition, 455 description, 458-459 modify attributes, checking for and retrieving, 459 definition, 455 description, 459-460 DOM APIs, 459-460 error checking, 460 node expansion, deferring, 460 nodes, creating, renaming and moving, 459 overview, 454-455 parse/unmarshall definition, 455 description, 455-458 DocumentBuilder, creating, 455-456 factory lookup, 456-457 Factory objects, reusing, 457 parser, creating, 455-456 SAXParser, creating, 455-456 thread safety, 457 XMLStreamReader, creating, 455-456 serialize/marshall definition, 455 description, 460 XMLInputFactory class, 456 XMLStreamReader, creating, 455-456 -Xmn, 270, 555

-Xms. 269, 276, 554 -Xmx, 269, 276, 554 xosview tool, 21 -XX:+PrintCommandLineFlags, 102-103 -XX:+PrintGCDateStamps, 264 -XX:+PrintGCDetails, 264 -XX:+PrintGCTimeStamps, 264 -XX:-ScavengeBeforeFullGC, 110 -XX:-UseAdaptiveSizePolicy, 309-311, 558 -XX:+AggressiveHeap, 569 -XX:+AggressiveOpts, 317, 568 -XX:+AlwaysPreTouch, 570-571 -XX:+BackgroundCompilation, 564 -XX:+CMSClassUnloadingEnabled, 560 -XX:+CMSIncrementalMode, 561 -XX:+CMSIncrementalPacing, 562 -XX:CMSInitiatingOccupancyFraction, 299-300, 559-560 -XX:CMSInitiatingPermOccupancyFraction, 305, 560 -XX:+CMSPermGenSweepingEnabled, 560 -XX:+CMSScavengeBeforeRemark, 306, 560 -XX:+DisableExplicitGC, 412, 561 -XX:+DoEscapeAnalysis, 317-318, 569 -XX:ErrorFile,79 -XX:+ExplicitGCInvokesConcurrent, 561 -XX:+ExplicitGCInvokesConcurrentAndUnl oadsClasses, 561 -XX:+HeapDumpOnOutOfMemoryError, 567 -XX:HeapDumpPath, 567 -XX:InitialHeapSize,272 -XX:InitialSurvivorRatio,557 -XX:LargePageSizeInBytes, 570 -XX:MaxHeapSize, 272 -XX:MaxInlineSize, 567 -XX:MaxNewSize, 270, 555 -XX:MaxPermSize, 270-271, 276, 556 -XX:MaxTenuringThreshold, 292-293, 559 -XX:NewRatio, 555 -XX:NewSize, 269-270, 555 -XX:OnError, 79, 568 -XX:OnOutOfMemoryError, 568 -XX:ParallelGCThreads, 305-306, 559 -XX:+ParallelRefProcEnabled, 561 -XX: PermSize, 270, 276, 556 -XX:+PrintAdaptiveSizePolicy, 310, 563 -XX:+PrintCommandLineFlags, 272, 571 -XX:+PrintCompilation, 325, 565-566 -XX:+PrintFlagsFinal,572 -XX:+PrintGC, 562 -XX:+PrintGCApplicationConcurrentTime, 120, 267, 564 -XX+PrintGCApplicationStoppedTime, 267

-XX:+PrintGCApplicationStoppedTime, 120, 563-XX: PrintGCDateStamps, 267 -XX:+PrintGCDateStamps, 562 -XX:+PrintGCDetails, 110-111, 267, 389, 562 -XX:+PrintGCTimeStamps date and time stamps, 118-119 description, 562 garbage collection logging, 267 garbage collection reporting, 117-119 monitoring the JVM, 389 -XX:+PrintInlining, 566-567 -XX:+PrintOptoAssembly, 567 -XX:+PrintSafepointStatistics, 267, 564 -XX:+PrintTenuringDistribution, 293-294, 563-XX:+ScavengeBeforeFullGC, 561 -XX:+ShowMessageBoxOnError, 568 -XX:SurvivorRatio, 290-291, 556 -XX: TargetSurvivorRatio, 298, 557-558 -XX:+TieredCompilation, 565 -XX:+UseBiasedLocking, 318-319, 569 -XX:+UseCMSInitiatingOccupancyOnly, 300, 560-XX:+UseCompressedOops, 554 -XX:+UseConcMarkSweepGC, 559 -XX:+UseLargePages, 319-321, 570 -XX:+UseNUMA, 571 -XX:+UseParallelGC, 272, 558 -XX:+UseParallel01dGC, 272, 558 -XX:+UseParNewGC, 292, 559 -XX:+UseSerialGC,558

Y

-y option, collect tool, 163 Young generation garbage collection. See also Minor garbage collection. definition, 81 DefNew collector, 111 eden space, 83–85 layout, 83-85 monitoring, 109-110 multithreaded, 111 ParNew collector, 111, 559 single-threaded, 111 survivor spaces, 84–85 Young generation space memory footprint, 269-272 size compared to old generation space, 555 refining, 280–283 specifying, 555